

SUMMERS®

Operator's Manual

DIAMOND DISK SERIES 10

IMPORTANT

THE OPERATOR IS RESPONSIBLE FOR ADJUSTING THE MACHINE SINCE MACHINE DOES NOT COME "FIELD READY" FROM FACTORY.



READ & UNDERSTAND OPERATOR'S MANUAL <u>BEFORE</u> USING MACHINE.

SUMMERS MANUFACTURING CO., INC. WEB SITE: www.summersmfg.com

MADDOCK, NORTH DAKOTA 58348 DEVILS LAKE, NORTH DAKOTA 58301 (701) 438-2855 (701) 662-5391

Warranty

Summers warrants only products of its manufacture against operational failure caused by defective materials or workmanship which occur during normal use within 12 months from the date of purchase by the end user from Summers' dealer.

Summers' obligation is to replace free of charge any part of any product that Summers inspection shows to be defective excluding transportation charges to Maddock, ND or Devils Lake, ND and return and also excluding all transportation costs from Summers' dealer to the dealer's customer and all other costs such as removal and installation expense.

Summers shall not be liable for loss of time, manufacturing costs, labor, material, loss of profits, consequential damages, direct or indirect, because of defective products whether due to rights arising under the contract of sale or independently thereof, and whether or not such claim is based on contract, tort or warranty.

Written permission for any warranty claim return must be first obtained from authorized Summers' personnel. All returns must be accompanied with a complete written explanation of claimed defects and the circumstances of operational failure.

Written warranty for all component parts used in the manufacture of Summers products is available upon request. Warranty of such component parts will be determined by said component manufacturer upon their inspection of the claimed defective part.

This express warranty is the sole warranty of Summers. There are no warranties, which extend beyond the warranty herein expressly set forth. The sales for products of Summers under any other warranty or guarantee express or implied is not authorized. This warranty voids all previous issues.

SUMMERS MANUFACTURING CO. INC. MADDOCK, NORTH DAKOTA 58348 DEVILS LAKE, NORTH DAKOTA 58301

2/95

GENERAL INFORMATION

This book is composed of four basic sections: Safety, Assembly, Operation and Maintenance, and Parts. The Assembly Section provides complete instructions for the proper assembly of your Summers DIAMOND DISK. The Operation Section provides information for the proper operation and maintenance of your Summers DIAMOND DISK. A complete parts breakdown is provided in the Parts Section.

Parts are referenced in each drawing with the Summers Manufacturing Part Number. Use this Part Number when ordering replacement parts from your Summers dealer. See back section of manual for description of each Part Number.

Reference to "Right" and "Left" in this book is determined when the machine is viewed from the rear.

It is the policy of this company to improve its products whenever possible and practical to do so. We reserve the right to make changes or improvements in the design or construction of parts at any time without incurring the obligation to install such changes on products previously delivered.

Summers Manufacturing Company, Inc. strongly recommends that each DIAMOND DISK Operator <u>READ and UNDERSTAND</u> the Operator's Manual before using the machine. In addition, this Operator's Manual should be REVIEWED at least ANNUALLY thereafter.

SECTION CONTENTS



Section 1: SAFETY

Section 2: ASSEMBLY INSTRUCTIONS

Section 3: OPERATION, MAINTENANCE AND SPECIFICATIONS

Section 4: PARTS

Section 5: PART NUMBERS & DESCRIPTIONS

OWNER REGISTER			
Name	Size		
Address	Serial Number		
City	(located by the hitch piece)		
State/Prov.	Date Purchased		
Mail Code	Dealer		

TABLE OF CONTENTS

SECTION 1 - SAFETY	
Safety-Alert Symbol & General Safety Practices	1-1
Safety Decals	1-2 - 1-6
SECTION 2 - ASSEMBLY	
General Assembly Safety Practices	
18-1/2' through 32-1/2' Units	
38-1/2' and 44-1/2' Units	
Weight Packages, Safety and Mounted Harrow - All Sizes	2-6
Gangs and Scrapers	
Optional Mounted Harrows	2-11 - 2-15
SECTION 3 - OPERATION & MAINTENANCE	
Start-Up	3-1
Hydraulic Operation and Maintenance	3-1
Field Operation and Transporting	3-2 – 3-3
Storage and Troubleshooting	3-3 – 3-4
SECTION 4 - PARTS	
Disk Hitch, All	4-2
Main Frame 18-1/2' – 32-1/2'	4-3
Hydraulic 18-1/2' – 21-1/2' JIC	4-4
Hydraulic 24-1/2' – 32-1/2' JIC	4-5
Hydraulic Wing Lift 24-1/2' – 32-1/2' JIC	4-6
Main Frame 38-1/2' & 44-1/2'	4-7
Hydraulic 38-1/2' & 44-1/2' JIC	4-8
Hydraulic Wing Lift 38-1/2' & 44-1/2' JIC	4-9
Gang Assemblies	4-10
Coulter Option	4-11
Wing Weight Package	4-12
Chisel Trip Assembly & Shank	4-13
Shank/Center Tube Assembly	4-14
8K4950 Front Center Single Disk Blade	
Light Kit	
Hub and Axle Components	
614 Hub – GBGI Seal	
Mounted Harrow - Mounting Arm Assembly	
M104/106 3 Bar Section Assembly	

SAFETY-ALERT SYMBOL



This symbol is used to denote possible danger and care should be taken to prevent bodily injury. This symbol means:

ATTENTION! BECOME ALERT! YOUR SAFETY IS INVOLVED!

Definition of each Signal Word used in conjunction with the Safety-Alert symbol.



indicates an imminently hazardous situation which, if not avoided, will result in death or serious injury. This signal word is to limited to the most extreme situations.



indicates a potentially hazardous situation which, if not avoided, could result in death or serious injury.



indicates a potentially hazardous situation which, if not avoided, may result in minor or moderate injury. It may also be used to alert against unsafe practices.

GENERAL SAFETY PRACTICES

- 1. READ AND UNDERSTAND Operator's Manual before using machine. Review at least annually thereafter.
- 2. VERIFY all safety devices and shields are in place before using machine.
- 3. KEEP hands, feet, hair and clothing away from moving parts.
- 4. STOP engine, place all controls in neutral, set parking brake, remove ignition key and wait for all moving parts to stop before servicing, adjusting or maintaining.
- 5. BE CAREFUL when working around high pressure hydraulic system.
- 6. DO NOT ALLOW RIDERS.

SAFETY DURING TRANSPORT

- 1. ONLY TOW at a safe speed. Use caution when making corners and meeting traffic.
- 2. USE safety chain between tractor drawbar and implement hitch when transporting on public roads.
- 3. ALWAYS use transport locks when transporting on public roads.
- 4. COMPLY with local lighting, marking and oversize regulations when transporting on highways.

SAFETY DECALS

- A. KEEP SAFETY DECALS CLEAN.
- B. REPLACE missing or unreadable decals. New decals are available from your Summers dealer by ordering correct part number (PN) located on decal.
- C. Locations shown on Page 1-6.
- 1. TRANSPORT LOCK WARNING DECAL (PN 8Z0075)

A WARNING

REMOVE TRANSPORT LOCK(S) BEFORE LOWERING MACHINE. IF LOCK(S) DO NOT REMOVE FREELY, INSURE THAT CYLINDERS ARE COMPLETELY FILLED WITH HYDRAULIC FLUID AND ARE SUPPORTING THE LOAD TO BE LOWERED. 8Z0075

2. GENERAL CAUTION DECAL (PN 8Z0276)





TO AVOID INJURY OR DEATH DO NOT CONTACT FLECTRICAL LINES.

8Z0346

3. REPHASING CYLINDERS DECAL (PN 8Z0340)

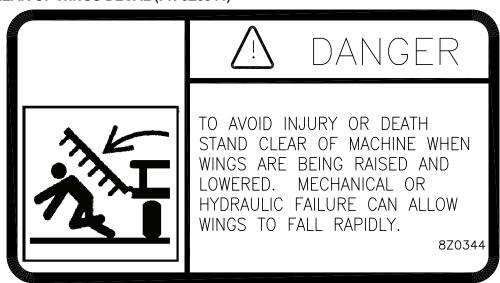
IMPORTANT

TO REPHASE CYLINDERS, RAISE MACHINE AND MAINTAIN HYDRAULIC PRESSURE TEN SECONDS AFTER CYLINDERS ARE FULLY EXTENDED. QUICKLY RETRACT CYLINDERS AT LEAST 1/2". REPHASING SHOULD BE DONE EVERY HOUR OF OPERATION TO MAINTAIN UNIFORM TILLAGE DEPTH . 820340

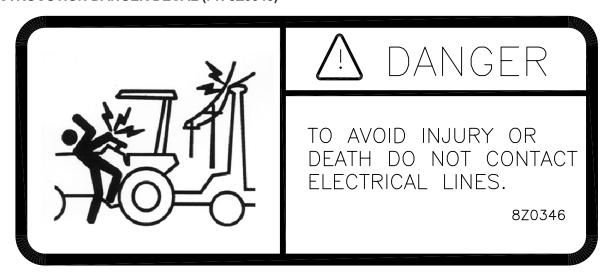
4. INSTALLING CYLINDER LOCKS DECAL (PN 8Z0342)



5. STAYING CLEAR OF WINGS DECAL (PN 8Z0344)



6. ELECTROCUTION DANGER DECAL (PN 8Z0346)



7. PINCH POINT DECAL (PN 8Z0087)







FRAME PINCH POINT HAZARD KEEP AWAY

To prevent serious injury or death from crushing:

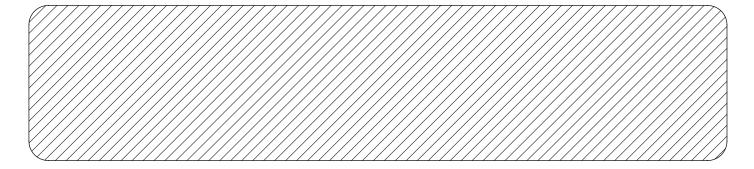
- •Stay away from frame hinge area when folding wings.
- Keep others away.
- •Do not fold wings when bystanders are present. 820087


8. GANG BEARING GREASE (PN 8Z0350)

IMPORTANT

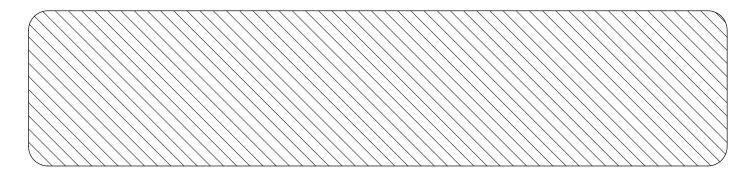
GREASE GANG BEARINGS EVERY 20 HOURS.
GREASE AT MID DAY OR END OF DAY WHEN
BEARINGS ARE AT OPERATING TEMPERATURE.
ADD 3 STROKES OF CHEVRON ULTRA—DUTY
EP NLGI 2 OR EQUIVALENT. ROTATE GANG
2 TO 3 REVOLUTIONS. ADD THREE MORE
STROKES. GREASE ALL ZERKS ON MACHINE
BEFORE EXTENDED STORAGE PERIOD. 820350

9. AMBER REFLECTOR (PN 8Z0800)





11. RED REFLECTOR (PN 8Z0810)



SAFETY LIGHT OPERATION

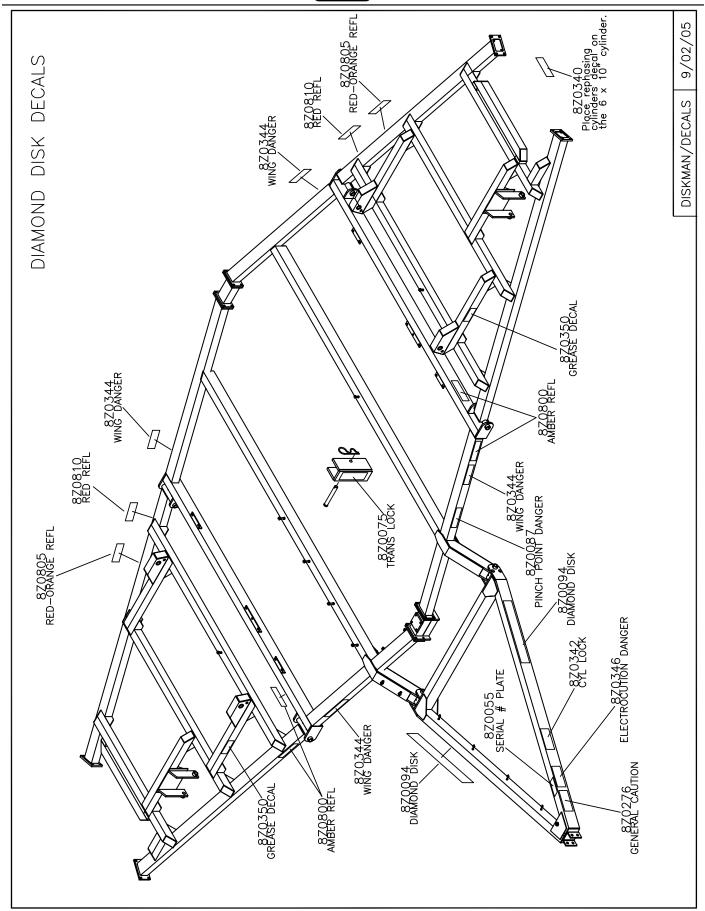
The Summers Safety Light Kit is equipped with a 7 pin connector which meets SAE J560 specification. To protect 7 pin connector, store in dust cap (8K8067) when not attached to towing vehicle.

On most towing vehicles WITHOUT brake lights: Amber lights will turn on with flashers or turn signals. Red lights will turn on with parking, road or field lights.

On most towing vehicles WITH brake lights:

Amber lights will turn on with flashers, turn signals OR when brake is applied.

Red lights will turn on with parking or road lights.



GENERAL ASSEMBLY SAFETY PRACTICES



YOU ARE RESPONSIBLE for the safe assembly of the machine.



BLOCK UP ANY RAISED PART of the machine. Be sure machine is stable after blocking.



DO NOT ALLOW CHILDREN or other unauthorized persons within the assembly area.



ALWAYS INSPECT LIFTING CHAINS AND SLINGS for damage or wear.



WEAR PERSONAL PROTECTIVE EQUIPMENT which includes a hard hat, eye protection, work gloves and steel toed boots with slip resistant soles.



BE SURE LIFTING DEVICE IS RATED TO HANDLE THE WEIGHT.



<u>DO NOT MODIFY</u> the equipment or substitute parts in any way. Unauthorized modification may impair the function and/or safety of the machine.



<u>STOP ENGINE</u>, place all controls in neutral, set parking brakes, remove ignition key and wait for all moving parts to stop before servicing or adjusting.



USE SUITABLE LIFTING DEVICE for components which



BE SURE PRESSURE IS RELIEVED from hydraulic circuits before servicing or disconnecting from tractor.



<u>USE EXTREME CARE</u> when assembling, servicing or adjusting.

ASSEMBLY INSTRUCTIONS FOR 18.5 FT. THRU 32.5 FT.

Refer to illustrations and follow these steps when assembling.

The machine should be placed in an area that allows ample room for assembly in the field position.



CAUTION: For safety purposes, always block equipment while working on it.

MAIN FRAME:

Refer to pages 4-2 and 4-3 when assembling main frame.

Place left and right center frames on stable supports approximately 3 feet off floor. Bolt center frames together using front and rear splice tubes and secure with (12) 3/4" x 3" bolts, lockwashers and nuts (finger tight only). Use (4) 7/8" bolts on front. Attach front and rear cross tubes (8K1081, 8K1082) as shown. Plates on front cross tube for attaching lift arm assemblies must face rear of machine. Secure each cross tube with (4) 3/4" x 2-1/4" bolts, (4) 3/4" U-bolts, SAE flat washers, lockwashers and locknuts. Tighten all nuts. Next attach left and right wing frames using 1-1/2" x 15-1/2" pins. Secure pins through collar with 7/16" x 3-1/2" bolts and locknuts.

LIFT ARMS

Install lift arm assemblies on center and wings using 1-1/2" dia. x 15-1/2" pins and secure with 7/16" x 3-1/2" bolts and locknuts.

NOTE: Wing lift arm assemblies (8K1134) are 14-1/2" shorter than rear center lift arm assemblies (8K1152). The front center lift arm (8K1146) has (2) 5" long axle tubes and double cylinder attach.

WALKING TANDEM ASSEMBLIES (Rear Center Only)

Check inside surface of walking tandem assemblies (8T4132). A 3-3/4" diameter surface around the 1-1/2" dia. pivot hole must be smooth and burr-free. Remove any welding spatter or roughness prior to further assembly. Install snap rings (8K1920) past grooves of lower pivot tube on the rear center lift arm assemblies. Install V-seal over lower pivot tubes until solid side is against snap ring. Protect lip of V-seal during assembly.

Install walking tandem assemblies to the bottom of rear center liftarms. Mount so axle closest to the center of machine is towards rear. Insert pivot pin (8T3620) through walking tandem assembly and lift arm. Retain with 7/16" x 3-1/2" bolts and locknuts. Push V-seal against walking tandem assembly and secure by placing snap ring into groove.

WHFFIS

Insert axle and hub assemblies. Apply good quality anti-seize to axles before inserting into receiver tubes. Retain with 1/2 x 3-3/4" bolts and locknuts. Install wheel and tire assemblies, retain with 9/16" wheel bolts (torque required: 122 ft-lbs).

A-FRAMES

Mount A-Frame assemblies above lift arm assemblies as shown. The center of the A-Frame assemblies (8K1221) on the rear center section should be **22-1/2**" from the center of pin hole. On the wings, this measurement is **15-1/2**".

NOTE: On the center A-Frame assembly (8K1221), the longer arm must face the center of the disk frame.

On the wing A-Frame assemblies (8K1232 or 8K1242), the side with the hose clamps should face the center of the machine. Mount front center A-Frame (8K1212) using (4) 3/4" bolts, (2) 3/4" U-bolts and hardware. Install the adjustable cylinder bolts next. Set nuts so bolts are in the middle of the adjustment. Insure that cylinder attach holes are aligned when eye bolts are tightened. These will be readjusted later. See Field Operation section.

MAIN LIFT HYDRAULIC SYSTEM

Refer to pages 4-4 and 4-5 when assembling the main lift hydraulic system. The front center lift arm (8K1146) has two cylinder attach locations. Use rear cylinder attach hole. Cylinder attach location can be changed based on field adjustments. Connecting front center cylinder to rear hole will lower front end of disk in transport position.

Attach cylinders to adjustment bolts and lift arms as shown. Note the different sized cylinders. Cylinders must be in their proper location. Install all fittings into cylinders. Route hoses as shown. Use clamps provided to secure hoses to frame. Tighten hose hold-down clamps enough to retain hoses but loose enough that clamps can be turned by hand. Hydraulic hoses will expand and shorten when pressurized. Tighten all fittings.

IMPORTANT: Allow enough hose at hinge points to avoid pinching or stretching the hose.

SECTION 2 - ASSEMBLY

WING LIFT HYDRAULIC SYSTEM

Refer to page 4-6 when assembling the wing lift system (24-1/2' through 32-1/2' units only). Mount lift cylinders to the adjustment bolts and route hoses as shown. Fill lift cylinders with oil before attaching lift linkage. Position adjustment bolts by starting end nuts so they are flush with bolt. Once lift cylinders have been filled with oil and cycle smoothly, connect wing lift linkage. Raise wings by fully retracting lift cylinders.

CAUTION: Stand clear whenever raising or lowering wings.

With lift cylinders fully retracted, tighten the end (inside) adjustment nut until the holes for the transport pin lock align. Then tighten outside nut to lock in place. Lower wings back to field position for gang mounting.

HITCH

Attach hitch to center frame using (2) 1-1/2" dia. x 10-5/8" pins and secure with 7/16" x 3-1/2" bolts and locknuts. Position in bottom set of holes for extremely rocky conditions, top set for increased penetration. Center with 1-1/2" ID x 10GA flat washers on outside of Main Frame pivots.

GANG MOUNTING

Refer to gang layout on pages 2-6 through 2-8 and illustrations on page 4-10.

Position gangs so notched blades are located at rear center of disk.

Start from the center and work towards the outside when hanging gangs. Lift gang up to the frame close to the correct location. Attach C-shanks to the frame using (2) 3/4" U-bolts, a mounting plate with peg, a flat mounting plate, lockwashers and nuts. After all C-shanks on each gang are mounted, slide gang to its proper location and tighten nuts.

SCRAPER MOUNTING

Refer to pages 2-6 through 2-8 and 4-10 when mounting scrapers.

Attach scraper mounting tubes (8K4610, 8K4620, 8K4630, 8K4640, 8K4650, 8K4660, 8K4670, 8K4690, 8K4692, 8K4698, 8K4700) to scraper support bracket (8K4450) using 3/4" U-bolts (8K5505). Mount tubes so the end with hole closest to the end (2" from end) is towards the concave end of the gang. Attach scraper mounting arms (8K4430) to the mounting tubes with $\frac{3}{4}$ " x 4-1/2" bolts, flat washers, mounting clamps (8K4300), lockwashers and nuts.

Mount scraper blades to mounting arms using 1/2" x 1-1/2" bolts and flange nuts. Adjust angle of scraper blade so that it follows the contour of the disk blade. Tighten the 1/2" bolts. Adjust scraper mounting arms so scraper blades are 3/8" -1" (depending on soil and residue conditions) from the disk blades. Tighten the 3/4" x 4-1/2" bolt. Mount double scraper blades at bearing locations as shown on Page 4-10.



ASSEMBLY INSTRUCTIONS FOR 38.5 FT. & 44.5 FT.

Refer to illustrations and follow these steps when assembling.

The machine should be placed in an area that allows ample room for assembly in the field position.



CAUTION: For safety purposes, always block equipment while working on it.

MAIN FRAME:

Refer to pages 4-2 and 4-7 when assembling main frame.

Place left and right center frames on stable supports approximately 3 feet off floor. Bolt center frames together using front and rear splice tubes and secure with (12) 3/4" x 3" bolts, lockwashers and nuts (finger tight only). Use (4) 7/8" bolts on front. Attach cross tubes (8K1090, 8K1093) as shown. Plates on middle cross tube for attaching lift arm assemblies must face rear of machine. Attach middle cross tube using rear set of holes. Secure each cross tube with (4) 3/4" x 2-1/4" bolts, (4) 3/4" U-bolts, SAE flat washers, lockwashers and locknuts. Tighten all nuts. Next attach left and right wing frames using 1-1/2" x 15-1/2" pins. Secure pin through collar with 7/16" x 3-1/2" bolt and locknut.

LIFT ARMS

Install lift arm assemblies on center and wings using 1-1/2" dia. x 15-1/2" pins and secure with 7/16" x 3-1/2" bolts and locknuts.

NOTE: The front center lift arm (8K1186) has (2) 5" long axle tubes and double cylinder attach.

WHEELS

Insert axle and hub assemblies. Apply good quality anti-seize to axles before inserting into receiver tubes. Retain with 1/2" x 4-1/2" bolts and locknuts. Install wheel and tire assemblies, retain with wheel nuts (torque required: 170 ft-lbs).

A-FRAMES

Mount A-Frame assemblies above lift arm assemblies as shown. The center of the A-Frame assemblies (8K1224, 8K1242) on the rear sections should be **16**" from the center of pin hole.

On the wing A-Frame assemblies (8K1242), the side with the hose clamps should face the center of the machine.

Mount front center A-Frame (8K1212) using (4) 3/4" bolts, (2) 3/4" U-bolts and hardware. Install the adjustable cylinder bolts next. Set the nuts so the bolts are in the middle of the adjustment. Insure that cylinder attach holes are aligned when eye bolts are tightened. These will be readjusted later, see Field Operation section.

MAIN LIFT HYDRAULIC SYSTEM

Refer to page 4-8 when assembling the main lift hydraulic system.

The front center lift arm (8K1186) has two cylinder attach locations. Use rear cylinder attach hole. Cylinder attach location can be changed based on field adjustments. Connecting front center cylinder to rear hole will lower front end of disk in transport position.

Attach cylinders to the adjustment bolts and lift arms as shown. Note the different sized cylinders. Cylinders must be in their proper location. Install all fittings into cylinders. Route hoses as shown. Use clamps provided to secure hoses to frame. Tighten hose hold-down clamps enough to retain hoses but loose enough that clamps can be turned by hand. Hydraulic hoses will expand and shorten when pressurized. Tighten all fittings.

IMPORTANT: Allow enough hose at hinge points to avoid pinching or stretching the hose.

WING LIFT HYDRAULIC SYSTEM

Refer to page 4-9 when assembling the wing lift system. The 38-1/2' and 44-1/2' disks use two hydraulic wing lift cylinders per wing. Mount lift cylinders on the front and rear cross tubes. Mount lift cylinders to the adjustment bolts and route hoses as shown. Fill lift cylinders with oil before attaching lift linkage. Position adjustment bolts by starting end nuts so they are flush with bolt. Once lift cylinders have been filled with oil and cycle smoothly, connect wing lift linkage. Raise wings by fully retracting lift cylinders.

CAUTION: Stand clear whenever raising or lowering wings.

With lift cylinders fully retracted, tighten the end (inside) adjustment nut until the holes for the transport pin lock align. Then tighten outside nut to lock in place. Insure that cylinder attach holes are aligned when eye bolts are tightened. Lower wings back to field

SECTION 2 - ASSEMBLY

position for gang mounting.

HITCH

Attach hitch to center frame using (2) 1-1/2" dia. x 10-5/8" pins and secure with 7/16" x 3-1/2" bolts and locknuts. Position in bottom set of holes for extremely rocky conditions, top set for increased penetration. Center with 1-1/2" ID x 10GA flat washers on outside of Main Frame pivots.

GANG MOUNTING

Refer to gang layout on page 2-19 and illustrations on page 4-10.

Position gangs so notched blades are located at rear center of disk.


Start from the center and work towards the outside when hanging gangs. Lift gang up to the frame close to the correct location. Attach C-shanks to the frame using (2) 3/4" U-bolts, a mounting plate with peg, a flat mounting plate, lockwashers and nuts. After all C- shanks on each gang are mounted, slide gang to its proper location and tighten nuts.

SCRAPER MOUNTING

Refer to pages 2-9 and 4-10 when mounting scrapers.

Attach scraper mounting tubes (8K4630, 8K4640, 8K4650, 8K4660, 8K4670, 8K4710) to scraper support bracket (8K4450) using 3/4" U-bolts (8K5505). Mount tubes so the end with hole closest to the end (2" from end) is towards the concave end of the gang. Attach scraper mounting arms (8K4430) to the mounting tubes with 3/4" x 4-1/2" bolts, flat washers, mounting clamps (8K4300), lockwashers and nuts.

Mount scraper blades to mounting arms using $1/2^{\circ}$ x $1-1/2^{\circ}$ bolts and flange nuts. Adjust angle of scraper blade so that it follows the contour of the disk blade. Tighten the $1/2^{\circ}$ bolts. Adjust scraper mounting arms so scraper blades are $3/8^{\circ} - 1^{\circ}$ (depending on soil and residue conditions) from the disk blades. Tighten the $3/4^{\circ}$ x $4-1/2^{\circ}$ bolt. Mount double scraper blades at bearing locations as shown on page 4-10



ASSEMBLY INSTRUCTION FOR ALL SIZES

MOUNTING WEIGHT PACKAGES

Mount weight packages on outside of wings in location that will not interfere with disk gang or tire travel. Install 1/2 weight packages (6 suitcase weights with mounting angles and hardware) by positioning mounting angles 8-1/2" apart. Secure with 3/4" U-bolts, lockwashers and nuts. Fully tighten hardware on one mounting angle. Hand tighten mounting hardware on second mounting angle, this must be free to slide. Insert one 1" x 10-1/2" bolt through both mounting angles, turn 1" nut onto this bolt until threads are flush with outside of nut. Spread mounting angles as much as 1" bolt and nut will allow. Lift suitcase weights (8K9230) into position, slide slotted hole of weight over 1" bolt. Continue to slide weight past corner of slot until it reaches the end of the slot, at this location the hole without slot will line up with the second hole in the mounting angles. Repeat procedure with remaining suitcase weights. Insert second 1" x 10-1/2" bolt through angles and weights. Secure second 1" bolt with lockwasher and nut, fully tighten. When second 1" bolt is tight, remove the nut from first bolt and add the lockwasher. Fully tighten all remaining nuts.

Caution: Each suitcase weight (8K9230) weighs 70#, use extreme care when handling them.

SAFETY

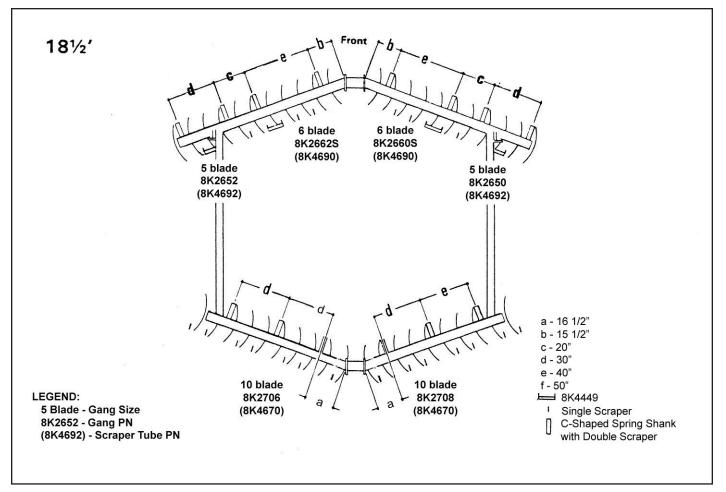
Install SMV mounting bracket at machine center. Install remaining decals at locations shown on page 1-5. Install Safety Light Kit, refer to breakdown on page 4-17.

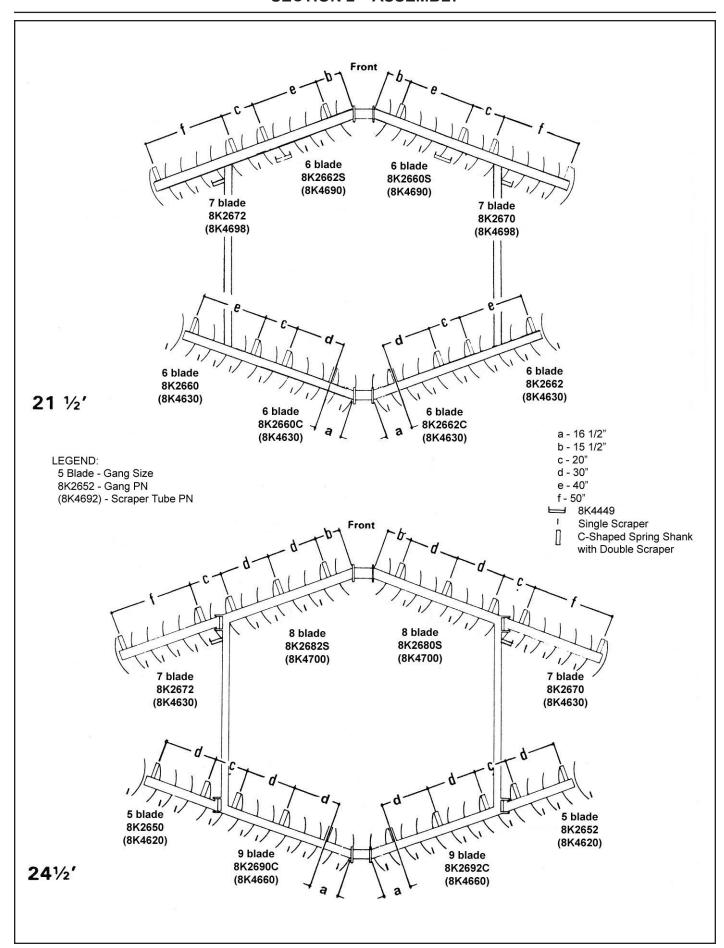
MOUNTING STANDARD 8 FT. M-104 HARROW SECTION

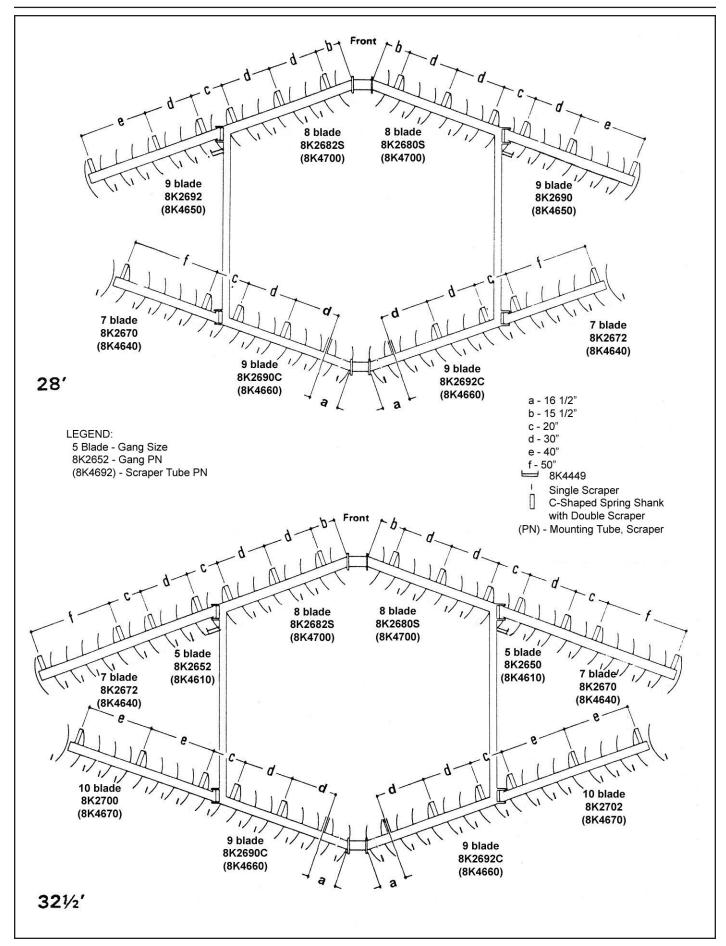
Attach harrow section to the frame directly behind the shank using the brackets provided. Position brackets and harrow lift arms 20" apart. (10" from centerline of disk to center of bracket). When an optional full set of mounted harrows is used, refer to pages 2-10 through 2-14.

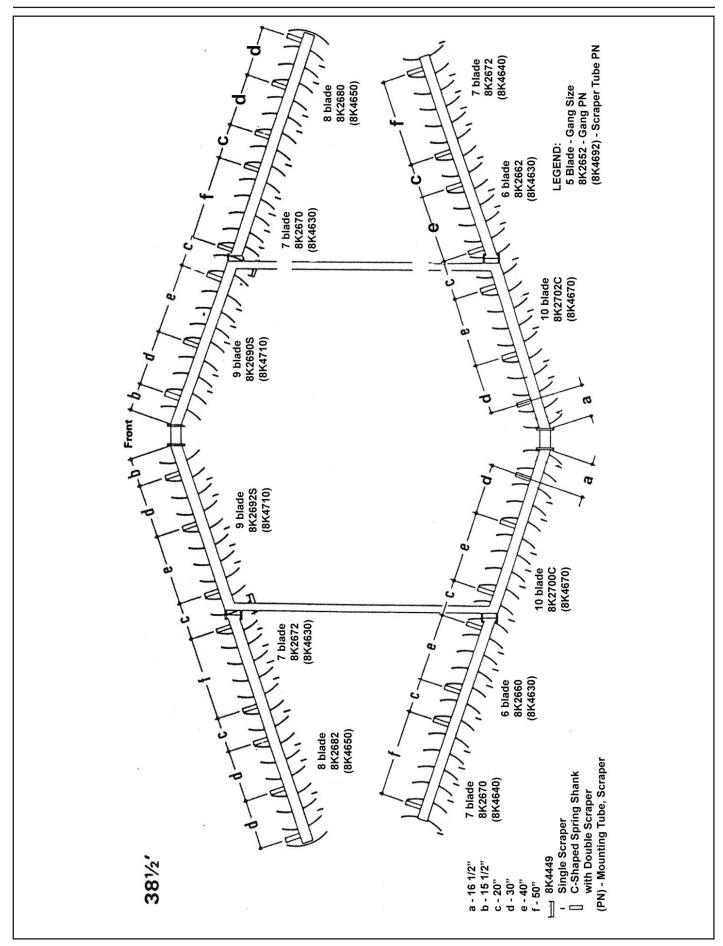
8K4950 - FRONT CENTER SINGLE DISK BLADE

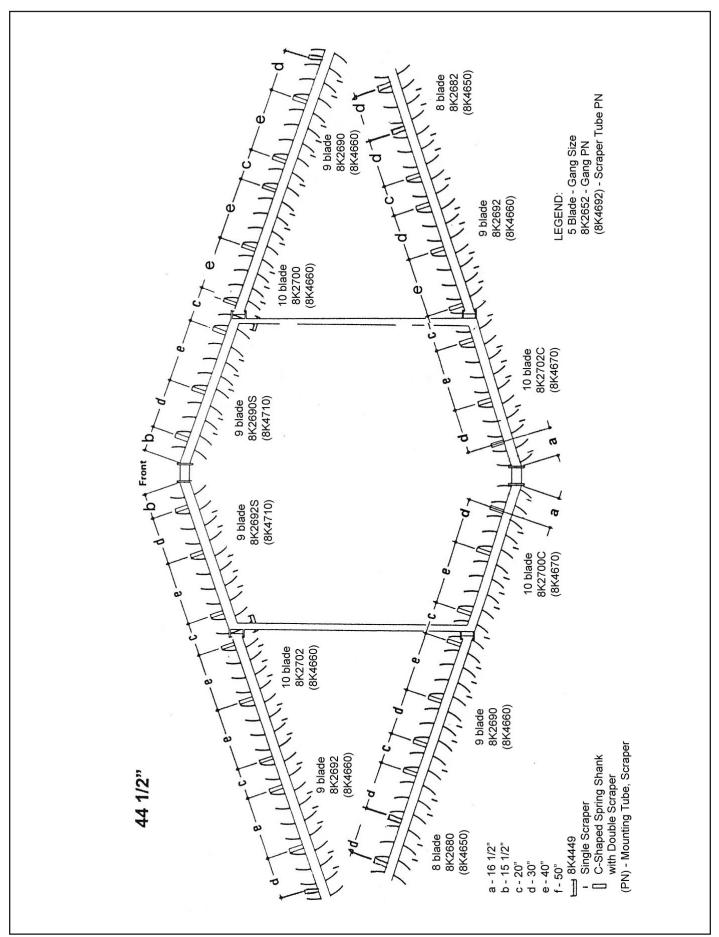
Refer to breakdown on page 4-15 & 4-16.







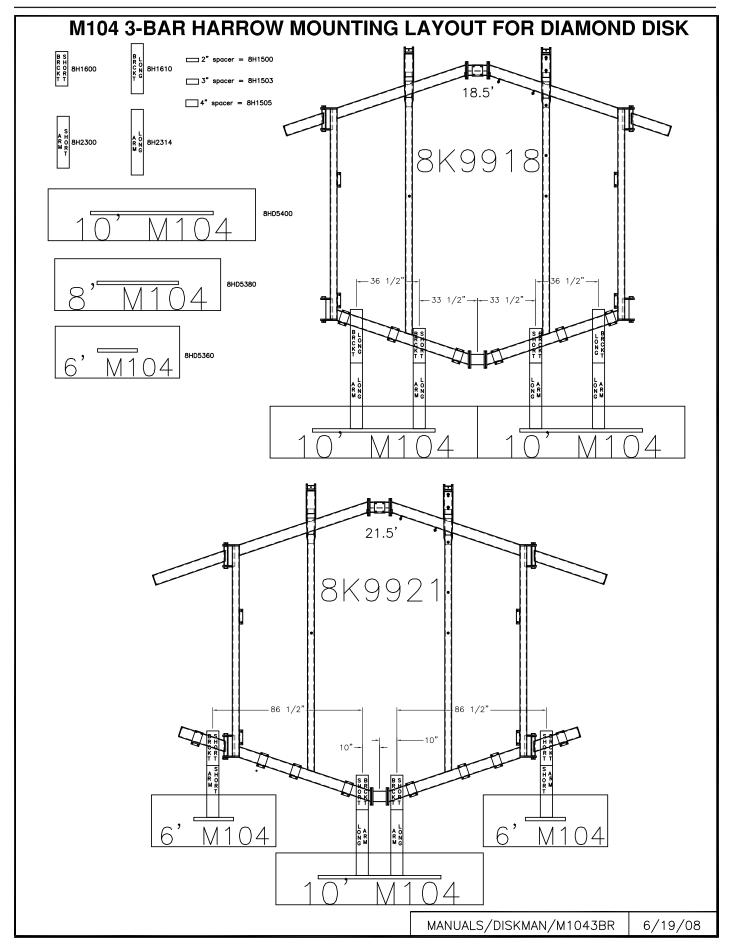


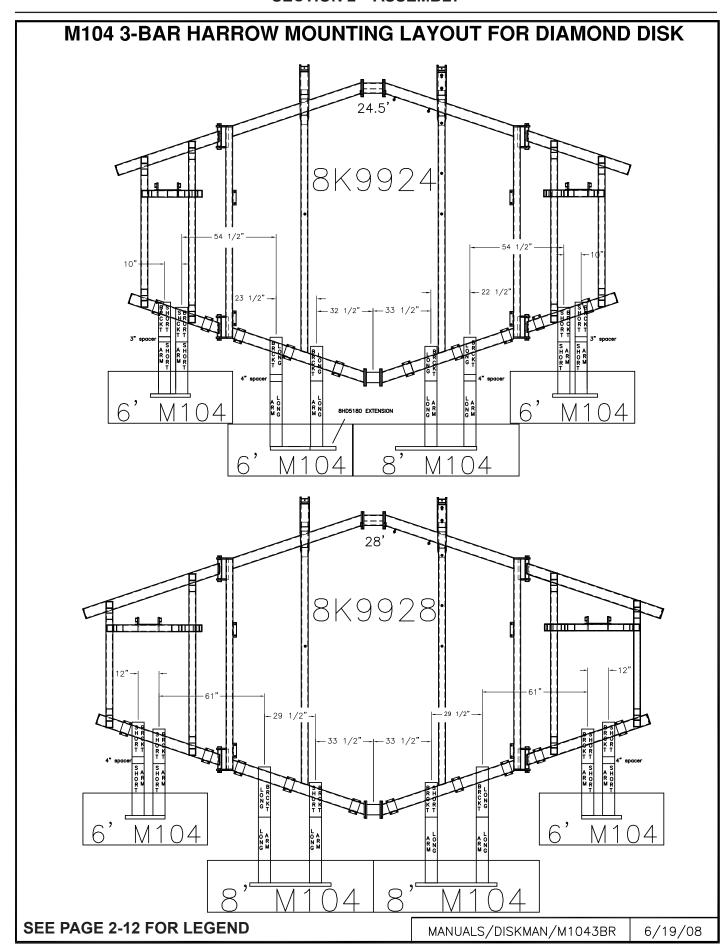


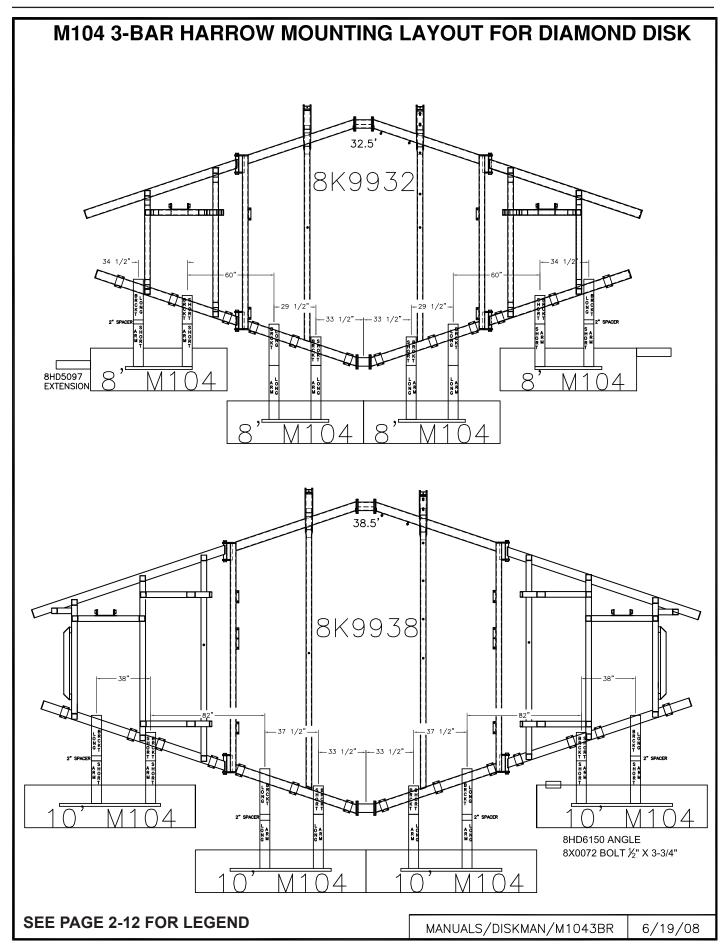
M94 HARROW MOUNTING LAYOUT FOR DIAMOND DISK 21.5' 24.5' $\begin{array}{c|c} \hline S \\ \hline \longleftrightarrow \end{array} \begin{array}{c} S \\ \hline \end{array} \begin{array}{c} S \\ S \\ \end{array} \begin{array}{c} S \\ \end{array} \begin{array}{$ KEY **S** = Short Universal Brckt/52" Mounting Arm = Long Universal Brckt/52" Mounting Arm) = Short Universal Brckt/34" Mounting Arm = Long Universal Brckt/34" Mounting Arm = 4.5 Foot Section

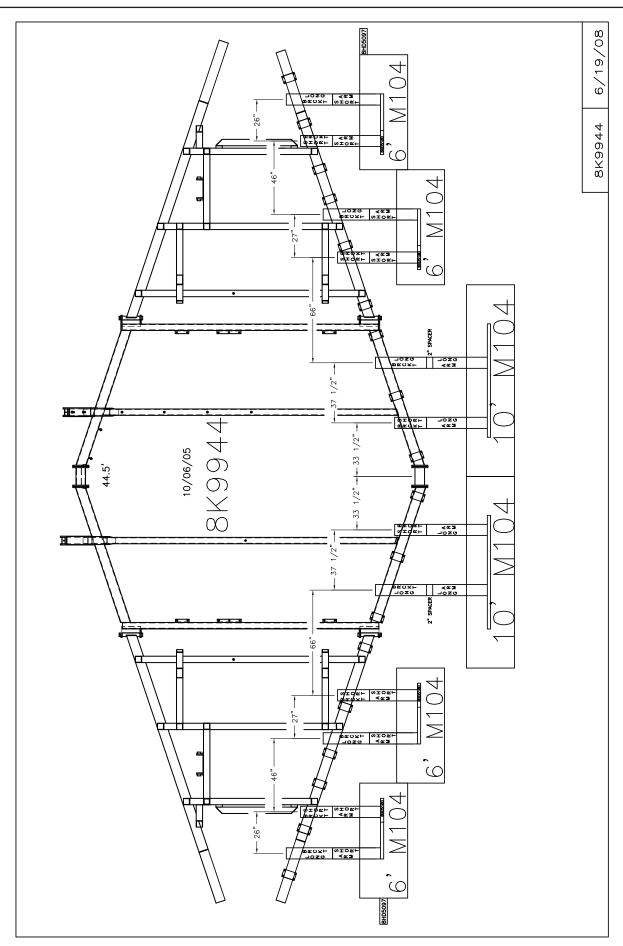
= 6 Foot Section

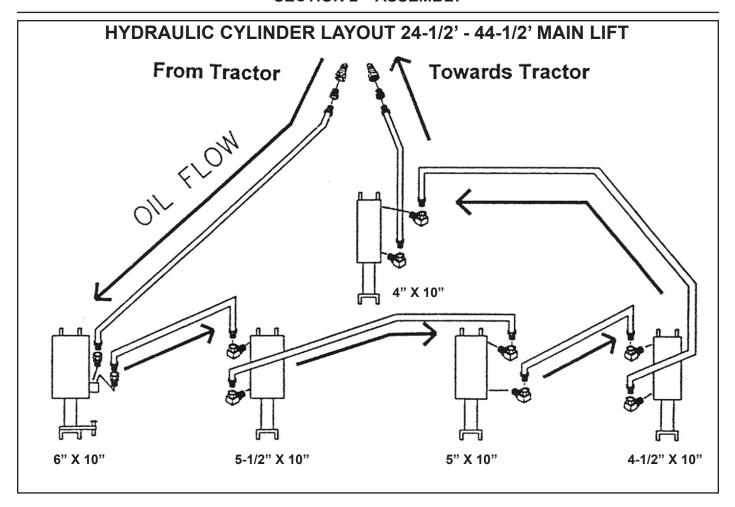
11/6/07











NOTES

START-UP AND HYDRAULIC OPERATION

INITIAL START UP PROCEDURE FOR DISK LIFT HYDRAULIC CYLINDERS

This disk has a Master-Slave Hydraulic Lift System. Fully extend hydraulic cylinders and maintain hydraulic pressure for 30 seconds to insure all air is purged from system. See diagram on previous page.

NOTE: As oil is pumped into the base end of master cylinder, oil is forced out of the rod end into the base end of each slave cylinder. To compensate for the smaller volume of oil in the rod end of the master cylinder, each slave cylinder is 1/2" smaller in diameter. When cylinders are fully extended, oil will bypass through a rephasing slot on each cylinder in order to equalize the system. The tractor SCV lever must be held for a few seconds to accomplish this passage of oil through the system.

INITIAL START-UP PROCEDURE FOR WING LIFT HYDRAULIC CYLINDERS

The wing lift hydraulic cylinders on this disk must be charged with oil before attempting to raise the wings.

The best method of performing this is to disconnect the rod end of the fold cylinders from the wings and connect the hoses to the tractor's couplers. Make sure the tractor reservoir is full of manufacturer's recommended hydraulic oil. Extend and retract the cylinders until the action is positive and all air is purged from the system. Due to the amount of oil required to fill the cylinders and lines, additional hydraulic oil may be required. After cylinders have been filled with oil, reconnect the rod ends of the cylinders to the wings.



CAUTION: Stand clear whenever raising or lowering the wings.

Before lowering the wings, remove the safety lock pins and place them in the storage positions. After wings are lowered, extend cylinders fully.

BEFORE INITIAL OPERATION

- After receiving or assembling your disk, it is a good practice to double check entire machine so that all bolts are securely tightened.
- Make sure all grease fittings are in place and greased properly.
- 3. Inflate all lift tires to the recommended inflation pressure and check wheel bolts. (See Maintenance for specifications.)

AFTER FIRST TWO HOURS OF OPERATION

- 1. Recheck wheel bolts for tightness and tighten spindle nuts if any side-play is evident in the bearings.
- Check gang shafts for tightness. This procedure should be repeated daily through the first twenty hours of operation. Gang shafts should be tightened to 1200 foot-pounds.

NOTE: A 1/4" spacer (PN 8X0366) is available and should be installed when the castle nut has been tightened past lock bolt.

- Bearing and C-shaped shank mounting bolts should be checked for tightness. This procedure should also be repeated daily during the first twenty hours of operation.
- The scrapers on your disks should be checked and tightened if needed. Scrapers may have to be adjusted periodically to account for wear and different field conditions.

MAINTENANCE

GANG BEARINGS:

Note: Zerks are installed on both front and back of gang bearing cast holders for your convenience. Both zerks lead to the bearing, only one needs to be greased.

To prevent contamination, insure that coupler and zerk are clean.

To maximize bearing life, grease bearings at mid day or end of day when bearings are at operating temperature.

Every 20 hours: Add three strokes (approx. .14 oz.) of grease to gang bearing. Rotate gang 2 to 3 revolutions. Add an additional three strokes of grease.

Check all wheel bolts/nuts for tightness. Recommended torque listed below:

Hub	Torque
614 – 6 Bolt	122 ft-lb
812 – 8 Bolt	170 ft-lb

Tighten spindle nuts if any side-play is evident in the bearings.

Maintain disk gang torque at 1200 ft. lb.

Seasonally: Clean and repack wheel bearings.

TIRE INFLATION:

Recommended tire inflations listed below:

Size	Ply	Pressure
11L x 15	10	44 psi
11L x 15 (Opt.)	LRF	85 psi
12.5L x 15	LRF	90 psi

GENERAL:

Daily: Grease all pivot points located on wing lift, disk lift arms, and hitch.

FIELD OPERATION

The following procedure should be used for field operation of your Summers Diamond Disk.

- 1. Remove wing safety lock pins and transport locks and place in their storage positions.
- 2. Lower wings for field operation.
- 3. Level disk. The disk should be adjusted in a level area of the field.

IMPORTANT!

All pressure must be removed from cylinders before adjusting eyebolts. Rest Disk on top of the ground, shut tractor off and relieve pressure by cycling remote lever.

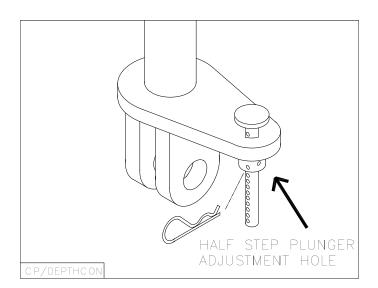
- A. First, level the center section (front to rear) by adjusting the threaded eye bolts located above each hydraulic cylinder.
- B. Second, level the wings with the center section again by adjusting the threaded eye bolt above each hydraulic cylinder.
- C. With the front center cylinder in the rear hole, after the disk has been leveled in working position, it is normal for the front gangs to be 3-4" lower than the rear gangs in the fully raised position. This is due to the fact that when the disk is in working position, the front center tires run on top of a ridge of soil thrown in by the front gangs.

18-1/2' and 21-1/2' Machines

To set depth, install stroke control collars on the front center cylinder (5" dia. x 10" stroke).

24-1/2' - 44-1/2' Machines

After determining desired tillage depth, set depth control plunger accordingly. Standard plunger hole spacing gives 5/16" cylinder stroke adjustment. By rotating plunger 90 degrees, a half step adjustment can be achieved. See drawing below.



AWARNING

TO AVOID INJURY
INSTALL CYLINDER
LOCKS BEFORE
TRANSPORTING OR
SERVICING MACHINE.

IMPORTANT

TO REPHASE CYLINDERS, RAISE MACHINE AND MAINTAIN HYDRAULIC PRESSURE TEN SECONDS AFTER CYLINDERS ARE FULLY EXTENDED. QUICKLY RETRACT CYLINDERS AT LEAST 1/2".
REPHASING SHOULD BE DONE EVERY HOUR OF OPERATION TO MAINTAIN UNIFORM TILLAGE DEPTH . 820340

SECTION 3 - OPERATION & MAINTENANCE

TRANSPORTING

The Summers Diamond Disk is equipped with manual wing and center lift cylinder locks. The following procedure should be used to prepare disk for transport.

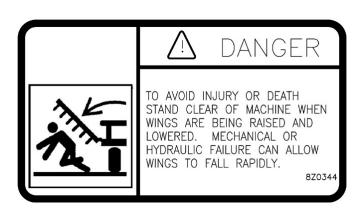
- 1. Check that wing locks are in the storage positions.
- 2. Fully extend main lift cylinders, quickly lower disk approximately 1", raise wings.
- 3. Install safety locks on wings and center lift cylinders.
- 4. USE a safety chain between tractor drawbar and disk hitch when transporting on public roads.
- 5. Check wheel bolts / nuts after first 20 miles of road transport and every 60 miles there after.

Road the implement at a reasonable speed not to exceed 20 miles per hour.

Always use an ASAE "Slow Moving Vehicle" emblem and Safety Lights when transporting on a road or highway. Comply with your state and local laws governing lighting and maximum width regulations. Transport during daylight hours only.

NOTE: Because of the tricycle tire arrangement of the disk center section, the front set of duals tend to "scuff" during sharp turns on hard surfaces such as concrete or pavement.

Avoid very sharp turns with disk at all times. If necessary to make a sharp turn, do so with wings down and proceed slowly.





STORAGE

Proper rust prevention treatment of equipment before placing in storage will not only lengthen its useful life, but will assist in maintaining optimum performance when put back into service.

The following list contains suggestions for preparing your disk for storage.

- 1. Clean the entire machine. Remove all dirt and excessive grease from disk.
- 2. Check disk over thoroughly for damaged or worn parts, cracked or broken blades, and loose bolts.
- Wheel bearings should be cleaned and repacked each year.
- 4. Grease all zerks on the disk.

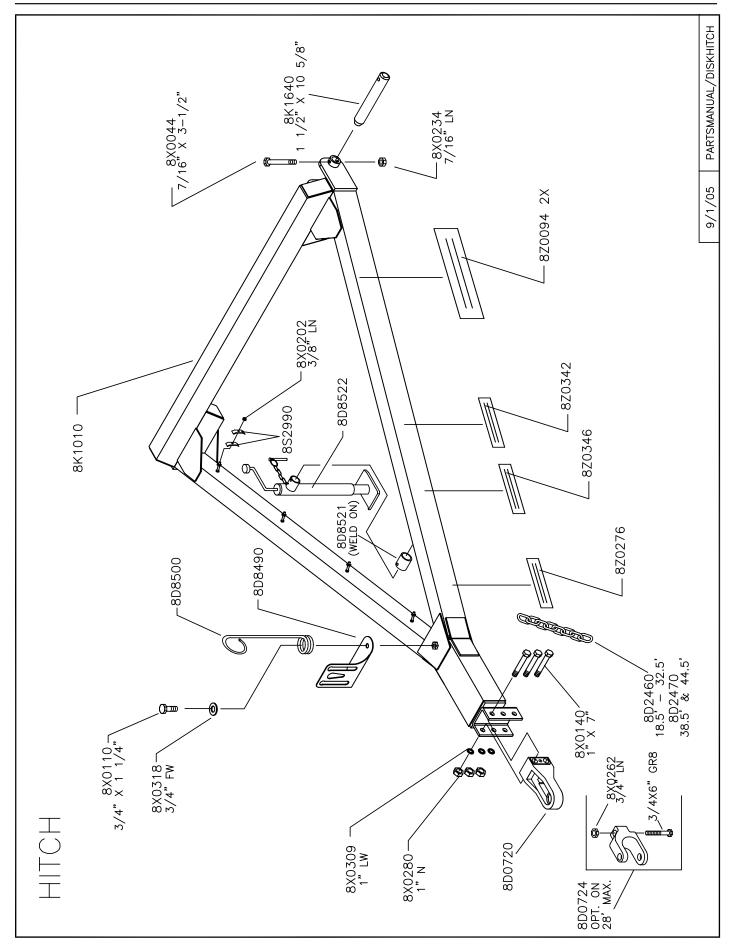
- 5. Block up the disk to remove weight from the tires.
- 6. If the disk is lowered to the ground, place a board under the disk blades.
- 7. Disconnect rods and fully retract the cylinders to prevent rusting of shafts and subsequent seal damage. If left extended, coat rods with grease to prevent corrosion. Remove grease prior to retracting cylinders.
- 8. For safety, do not store the disk with the wings folded up.
- 9. Clean and place a protective coating of heavy oil or grease on earth-working parts to prevent rusting.
- 10. Touch-up any spots where the paint has been scratched or worn off.

SECTION 3 - OPERATION & MAINTENANCE

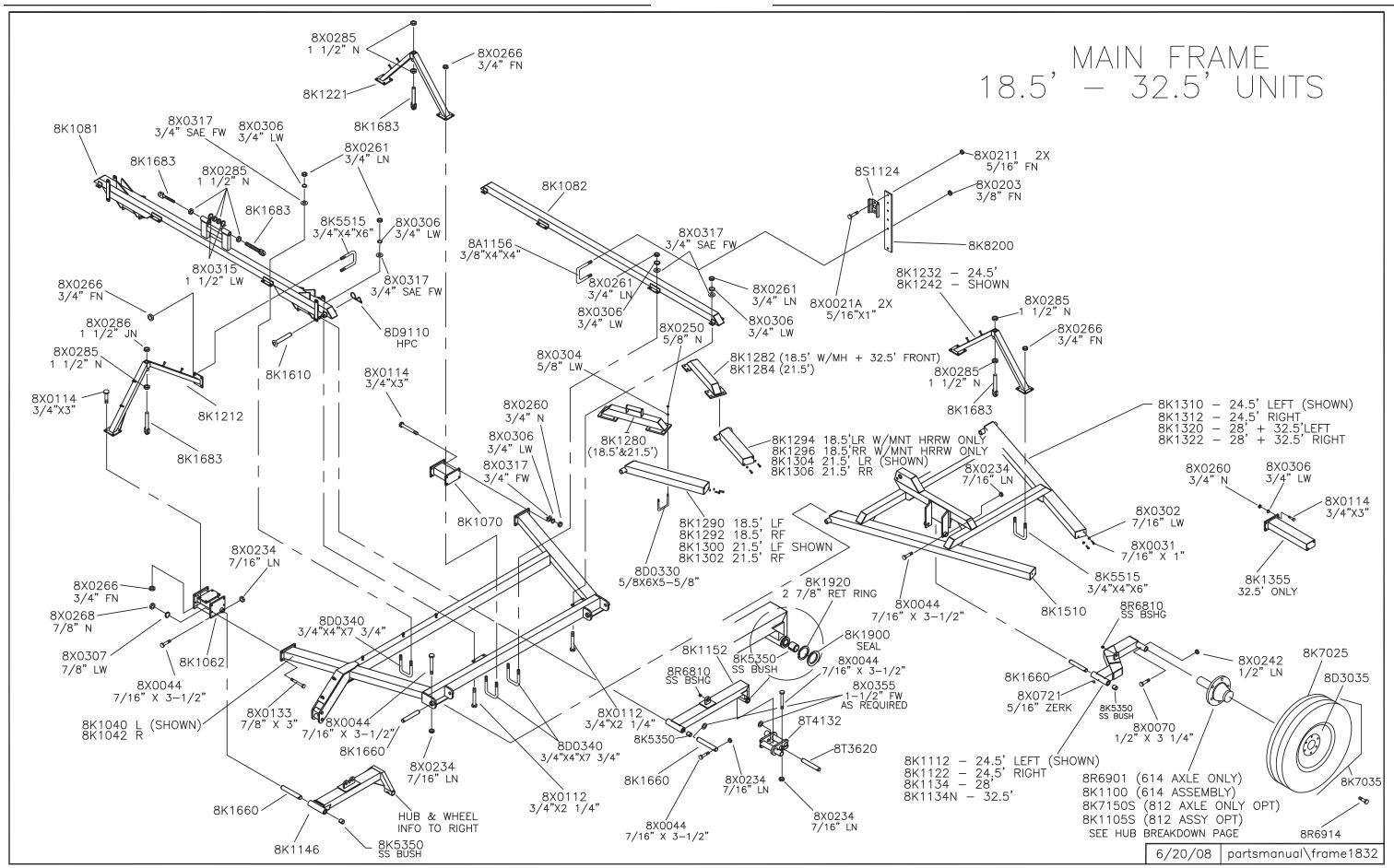
TROUBLESHOOTING

NO.	PROBLEM	CAUSE	CORRECTION	PAGE
1	Trash buildup ahead or	Working in unusually	Check that cross tube (8HD5150) is rotated	
	behind chisel plow	heavy trash.	to provide maximum clearance between	4-20
	shank.		shank and harrow.	
			Install Coulter Option (8K6890)	4-11
			Harrow section can be lifted and "locked" up	4-19
			if conditions require.	4-19
2	Leaving center valley.	Rear gangs cutting too	Level disk using threaded adjustment bolts	3-2
		deep.	above each cylinder/wheel assembly.	3-2
			Install additional 2 8K5025N blades at rear	4.40
			center.	4-10
3	Gangs plugging.	Extremely wet field	Allow to dry if possible.	
		conditions.		
		Scrapers adjusted	Adjust scrapers so scraping edge is flush	2-3 or
		improperly.	against each blade, but not tight enough to	2-5,
		шргорону.	prevent gang from turning freely.	3-1
			Under some soil and residue conditions,	
			scrapers will perform better if set 1 to 1-1/4"	2-3 or 2-5,
			away from blades.	3-1
			Adjust machine to run rear gangs deeper.	3-2
4	Poor penetration,	Disk not running level	Level disk using threaded adjustment bolts	2-2 or
'	center section.	from front to rear.	above each cylinder/wheel assembly.	2-4,
			,,	3-2
		Wheels are holding	Retract hydraulic cylinders for desired depth.	
		disk out of the ground.		3-2
		High tractor drawbar.	Raise disk hitch to top hole setting.	2-3 or 2-5
5	Hydraulic cylinders not	Hydraulics have drifted	Hold hydraulic control lever with the	
	synchronized	or air has entered the	hydraulic cylinders fully extended a few	3-1, 3-2
		system.	seconds to synchronize rephasing cylinders.	
_				
6	Leaving ridge 2-4 feet	Side draft.	Level disk using threaded adjustment bolts	
	from disk center.		above each cylinder/wheel assembly.	3-2
	Diversion at all all forms	Mot oorditions	Recheck gang spacing.	2-6 - 2-9
7	Plugging at disk front	Wet conditions or	Replace additional front center blades with	4-10
	center.	extremely high residue	8K5025N blades.	
		conditions.	Install second stalk fingers 180 degrees	440
			from standard on front center gangs. Order	4-10
8	Wings do not	Dry/hard conditions	2: 8X0257 and 2: 8K5214	
0	Wings do not	Dry/hard conditions.	Adjust wing cylinders to lift wheels off	3-2
	penetrate.		ground. Add 8K9250 Wing Wt. Package or 8K9252	
			· · · · · · · · · · · · · · · · · · ·	4-12
9	Gang holts do not stoy	Gange have run loose	Double Weight Package. Disassemble gang, clean and replace worn	
9	Gang bolts do not stay	Gangs have run loose for extended time.	components.	4-10
	tight.	ioi exteriueu tiirie.	components.	

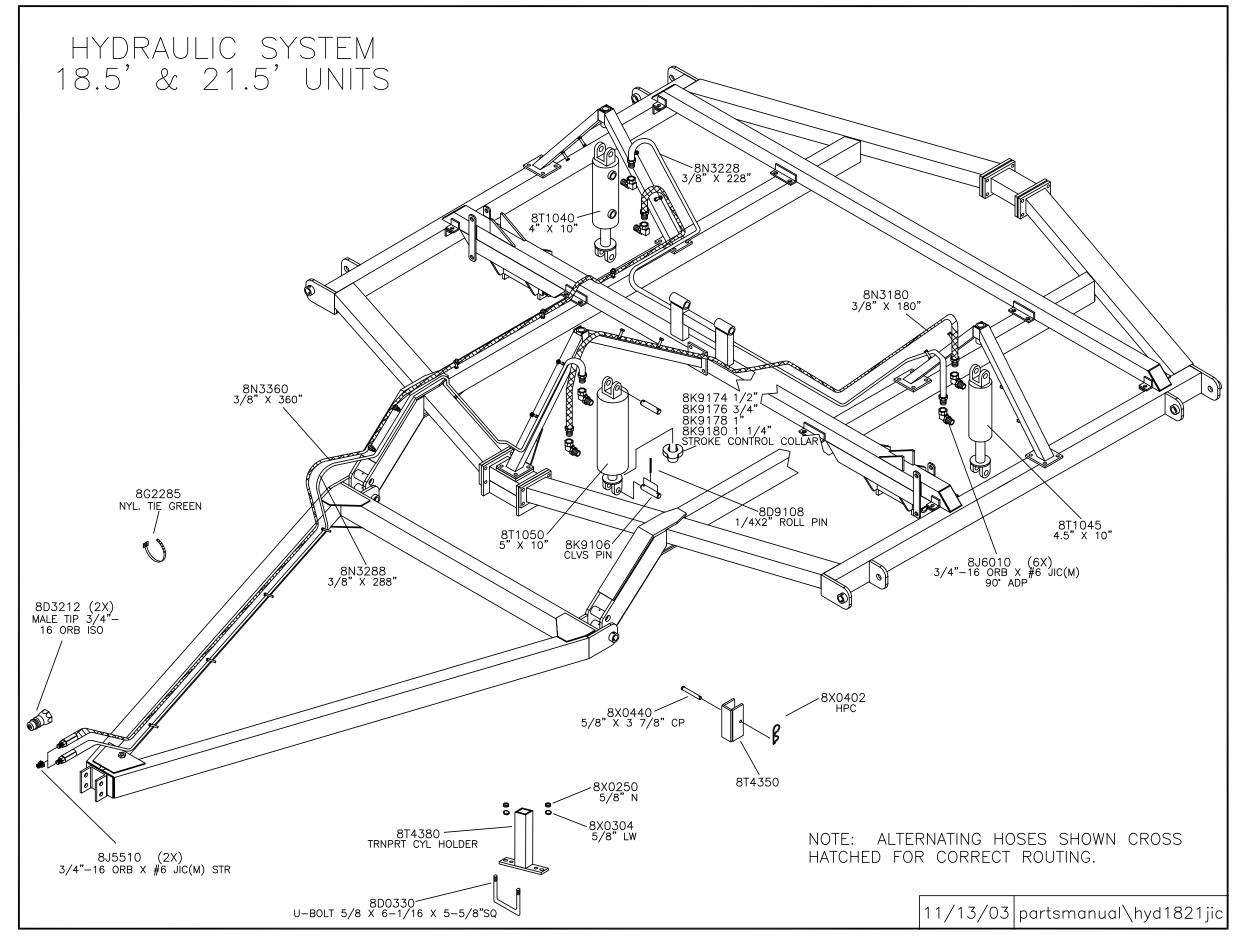
SECTION 4 - PARTS
BRING OWNER REGISTER INFORMATION LOCATED AT THE BEGINNING OF
THIS MANUAL WHEN ORDERING PARTS (SERIAL NUMBER IS LOCATED AT
FRONT OF DISK BY HITCH PIECE).



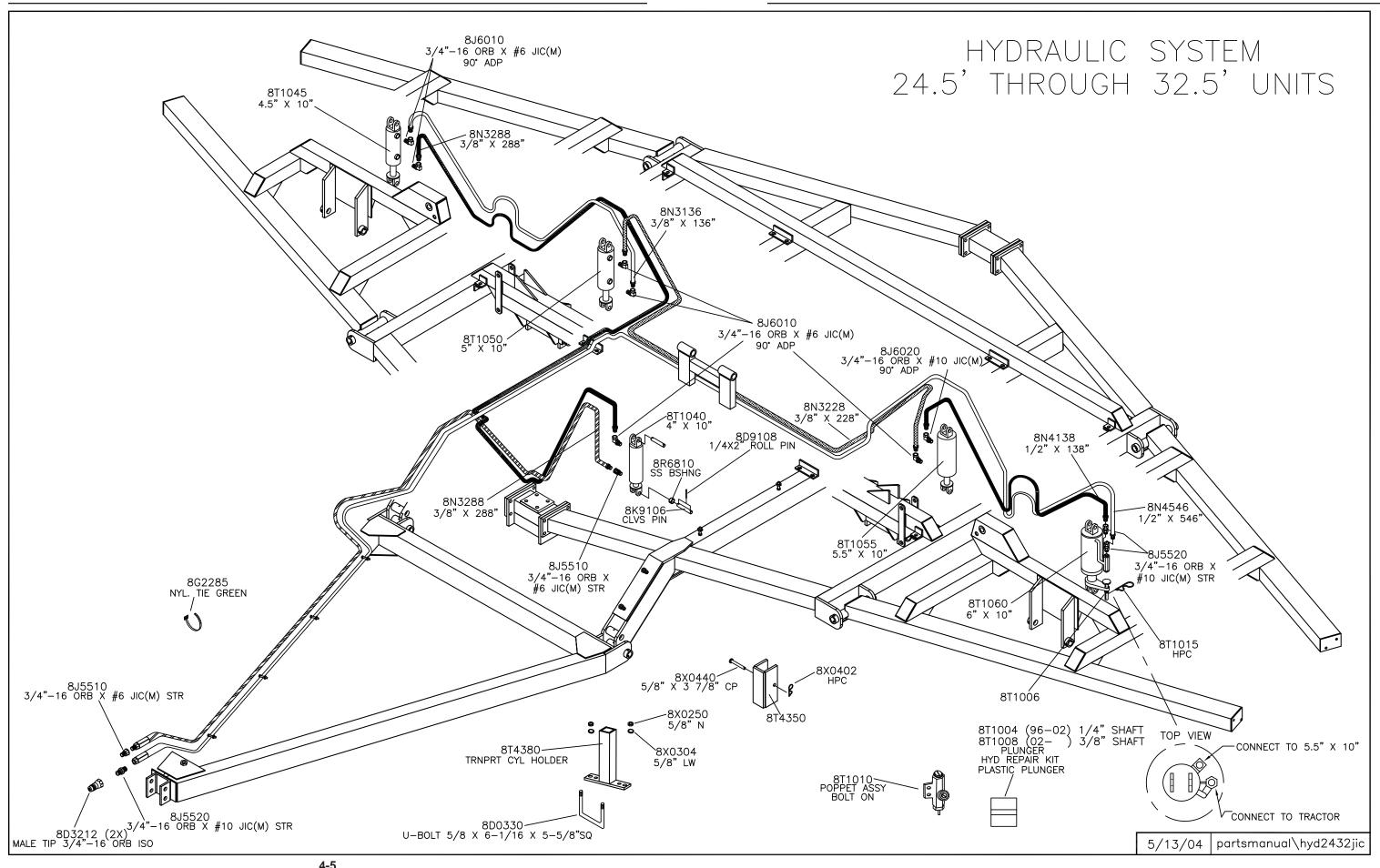
SECTION 4 – PARTS SECTION 4 – PARTS

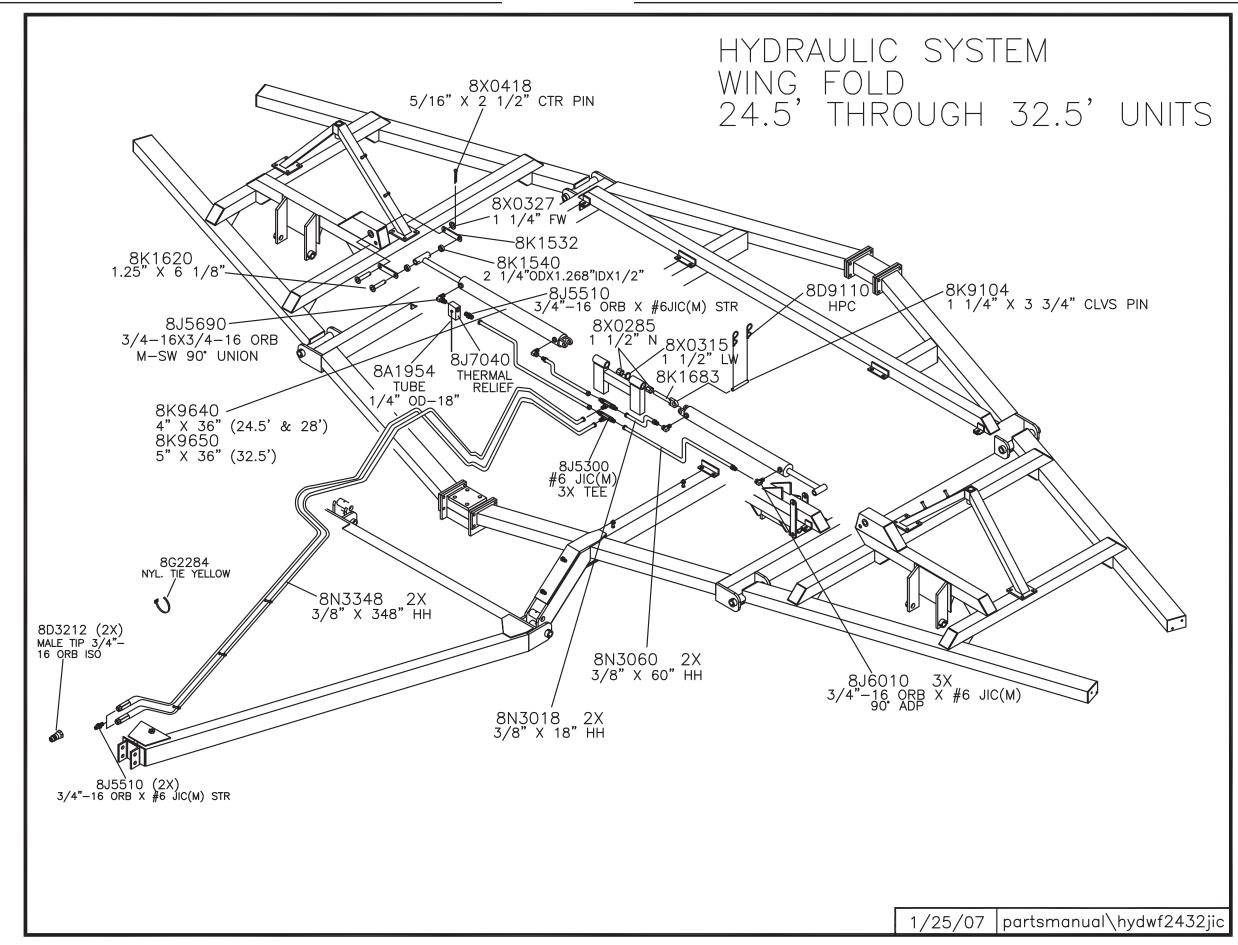


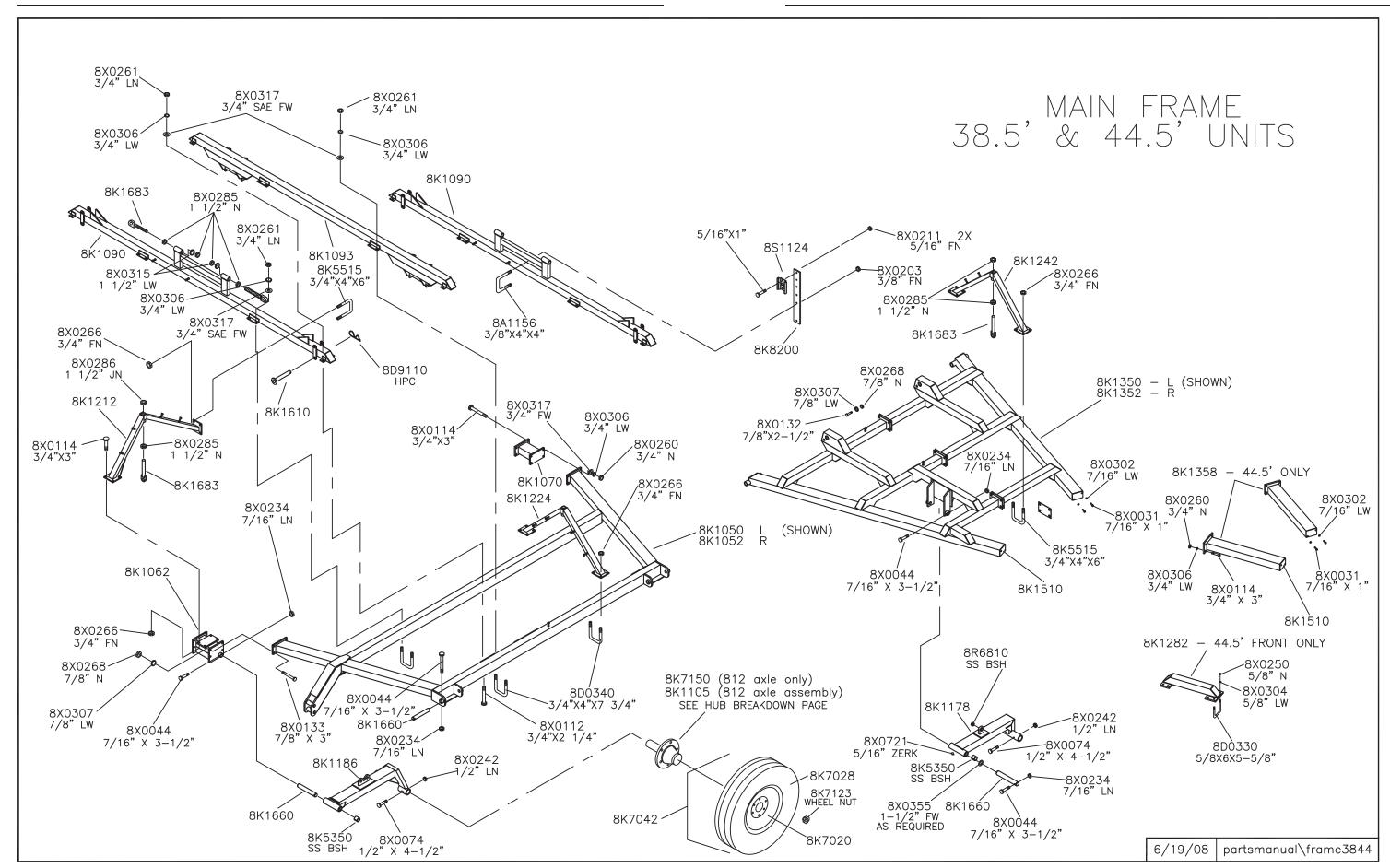
SECTION 4 – PARTS SECTION 4 – PARTS

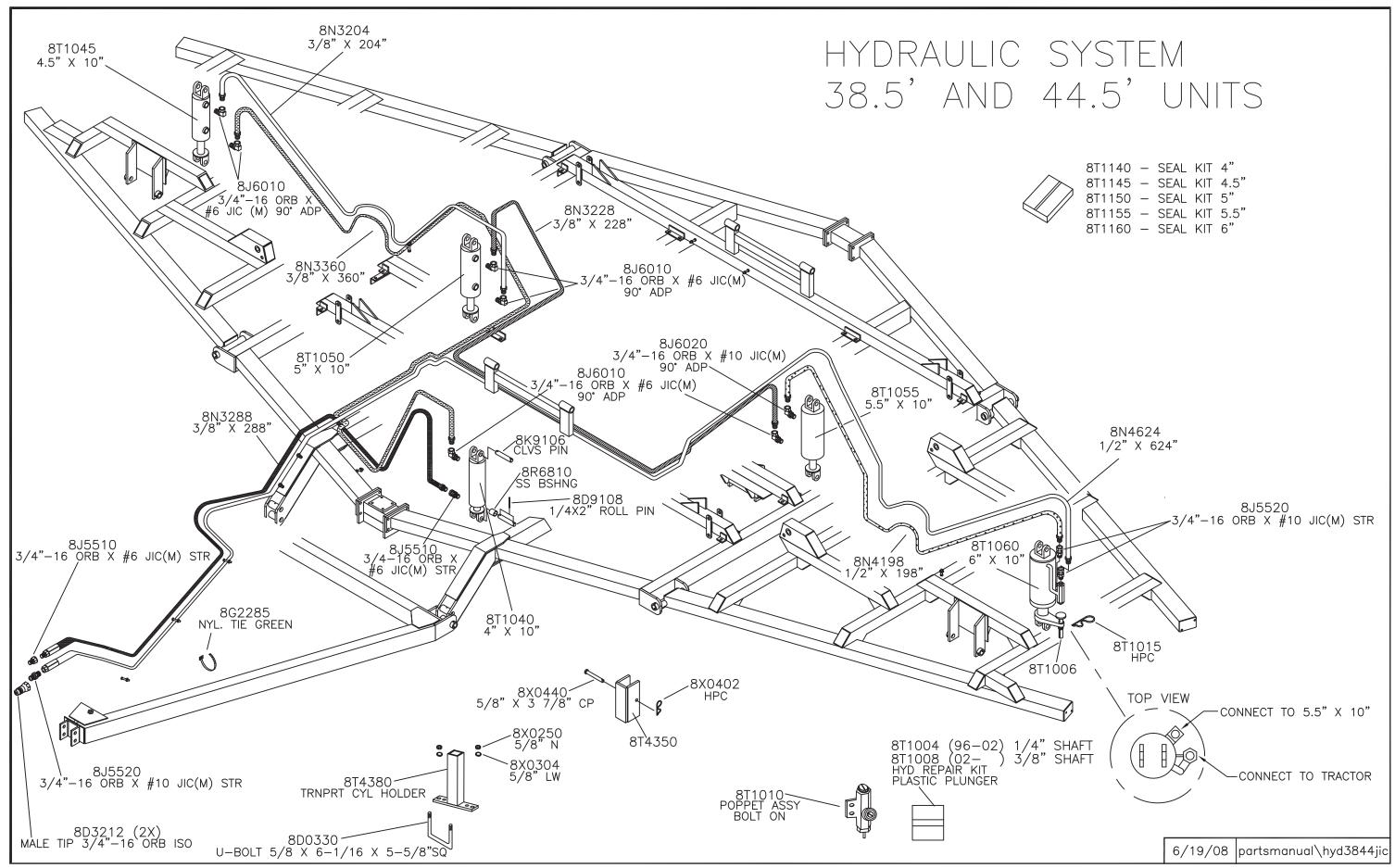


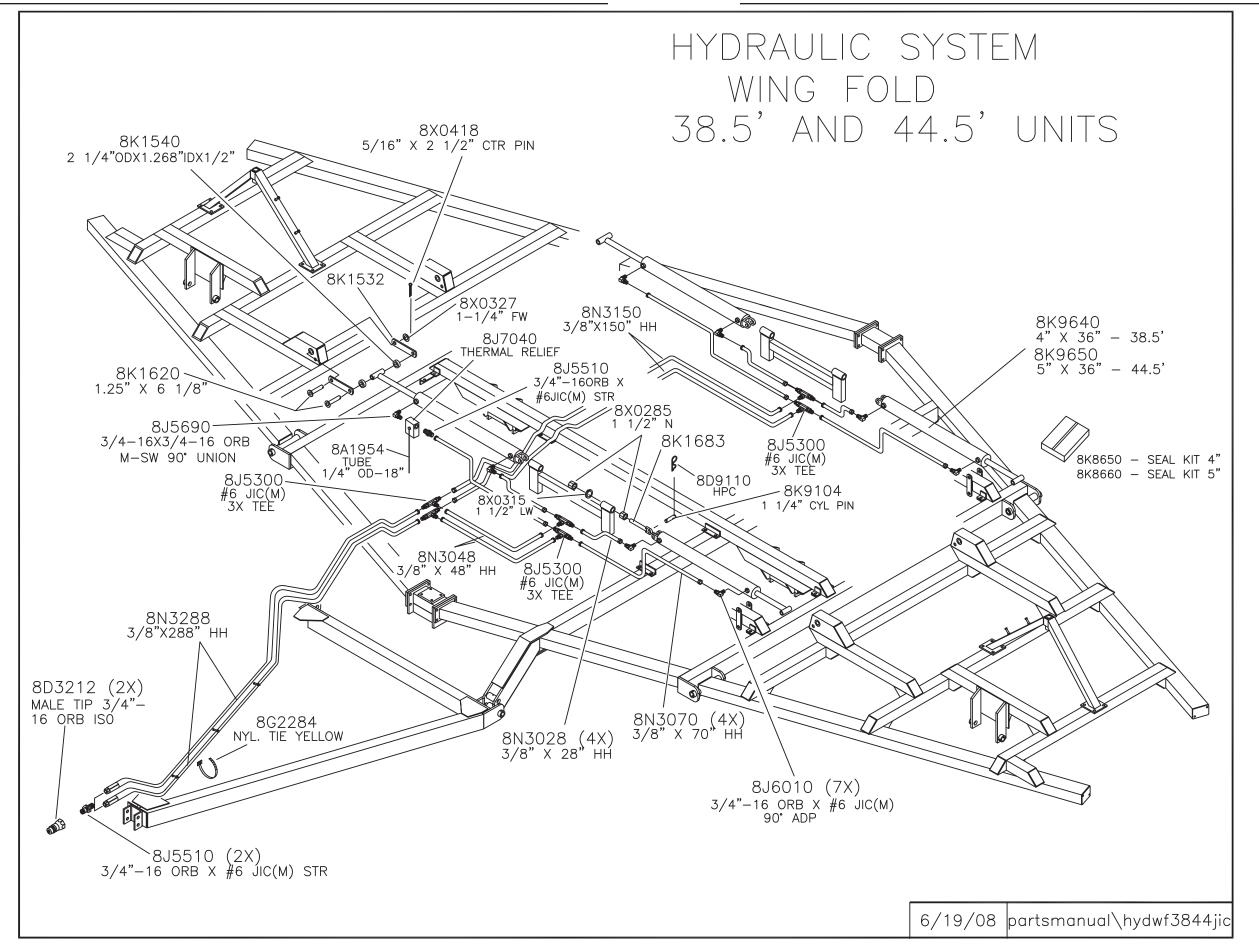
SECTION 4 – PARTS SECTION 4 – PARTS

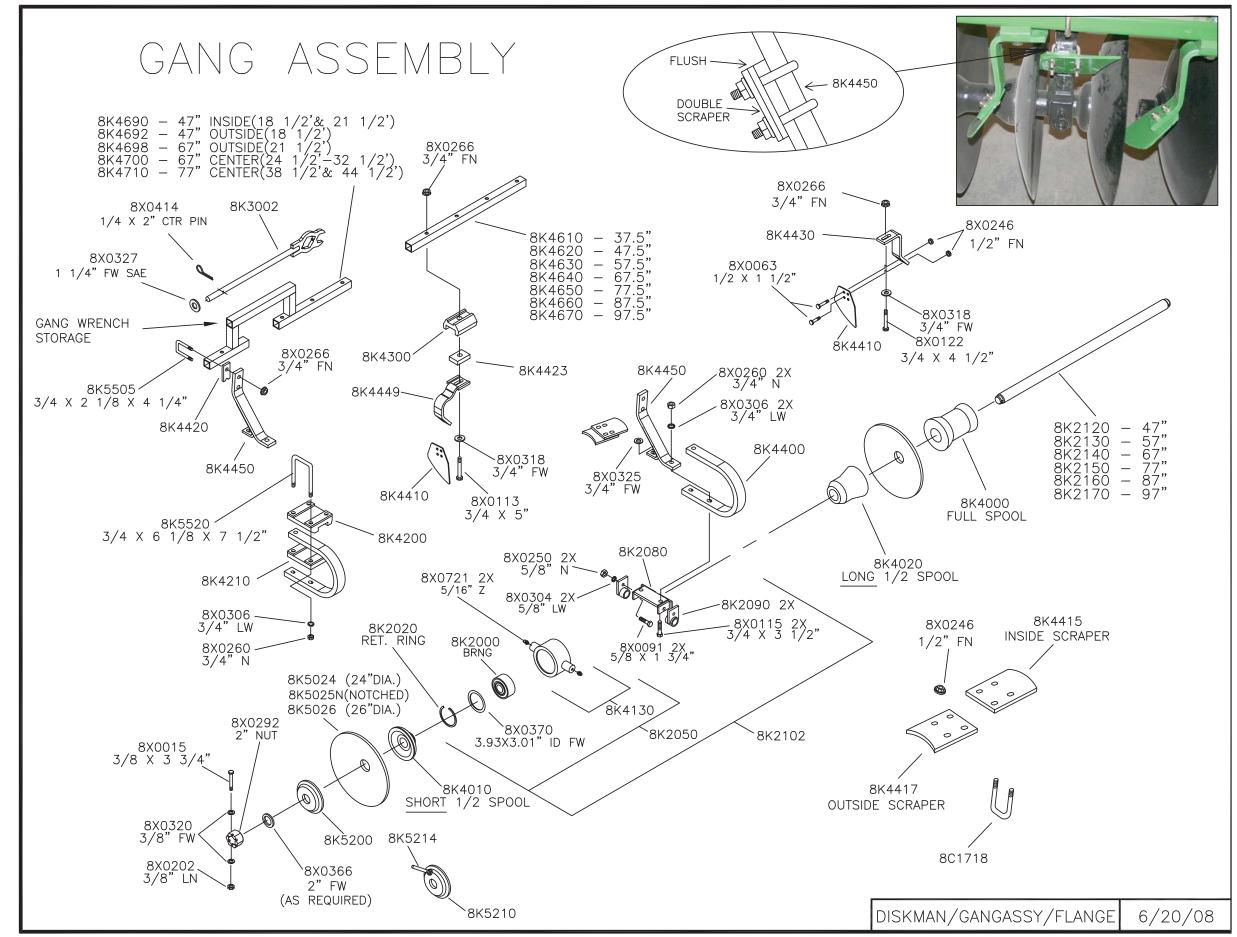











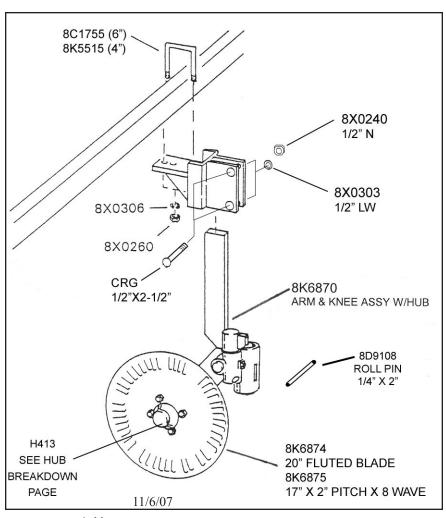


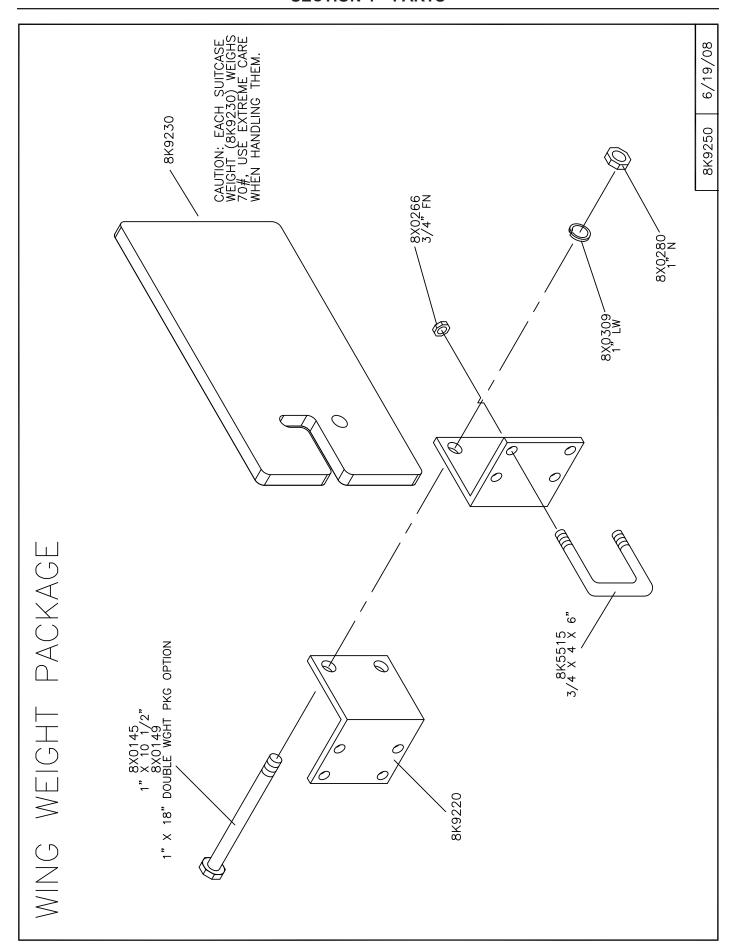


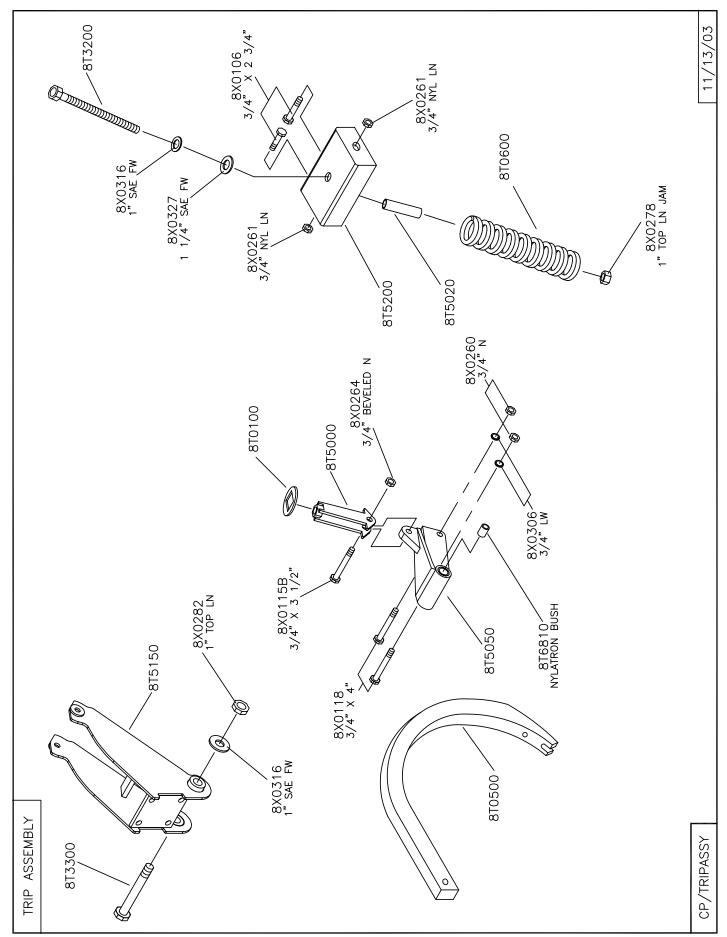
Rear Center - Ahead of Rear Gangs

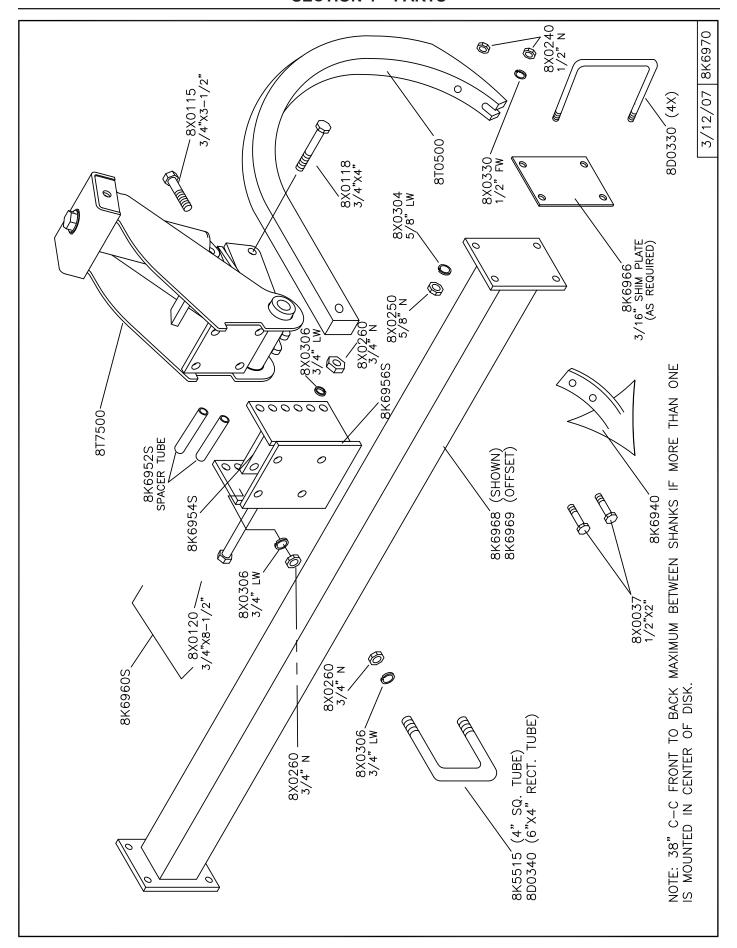
MOUNTING INSTRUCTIONS FOR DISK COULTER ASSEMBLY (8K6890)

Mount coulter assembly with bracket and hardware provided. Adjust coulter penetration by loosening the 1/2" diameter retaining carriage bolts and sliding coulter assembly up or down to desired working depth.










Summers Mfg. Co., Inc. Front Center Disk Blade (8K4950) Installation Instructions

Refer to following Photos, Parts Breakdown and Steps when installing the Front Center Disk Blade.

a. Hang Front Center Disk Blade Assembly as shown in Photo A. Use appropriate lifting device, the assembly weighs 129 LB.

b. Attach C-Shank to rear cross tube with Mounting Flats (8K4935) and hardware provided - do not tighten.



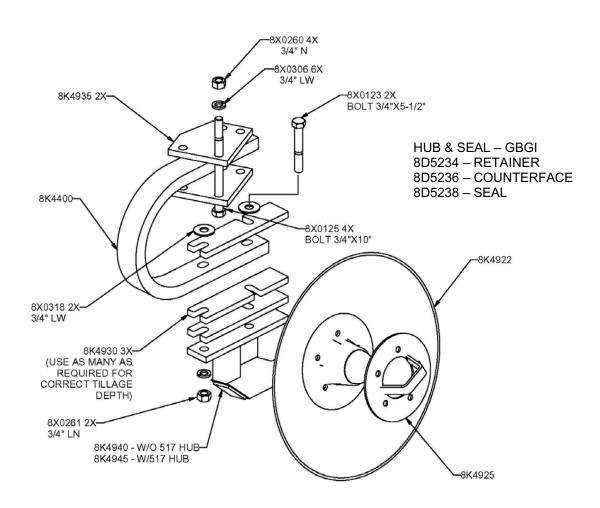
d. Field test Center Disk Blade. If required, Assembly can be adjusted side to side by loosening 3/4" X 10 bolts, reposition and retighten hardware. Depth of the Center Disk Blade can be adjusted by installing or removing 8K4930 flats.

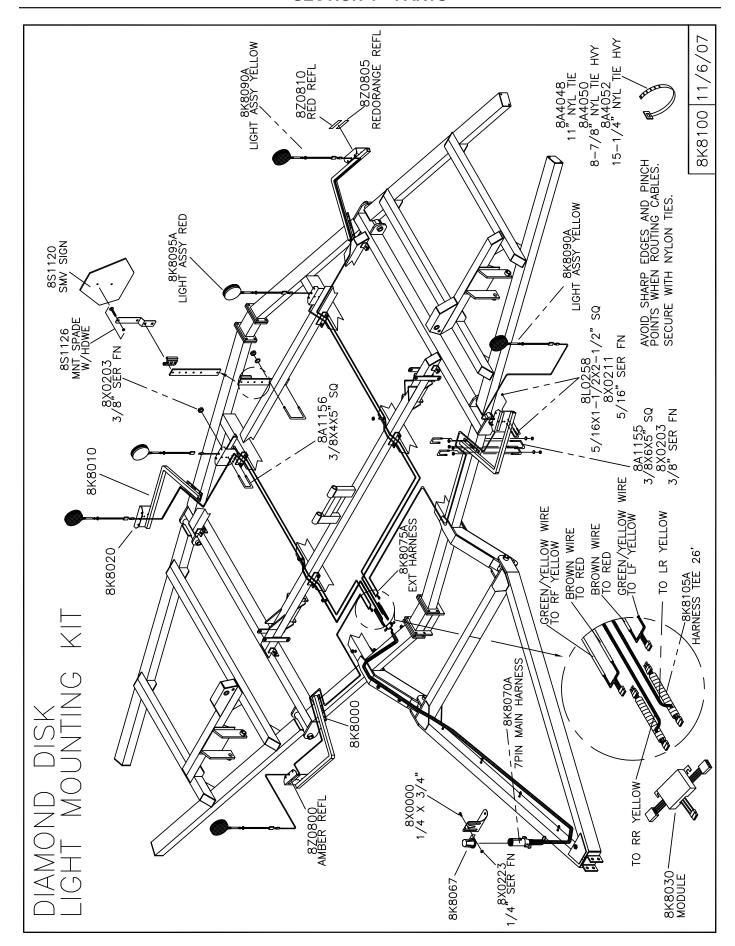
РНОТО В

FRONT OF MACHINE



PHOTO C





HUB AND AXLE COMPONENTS

Assembly Notes:

MANUALS/HUBNAXLE

2

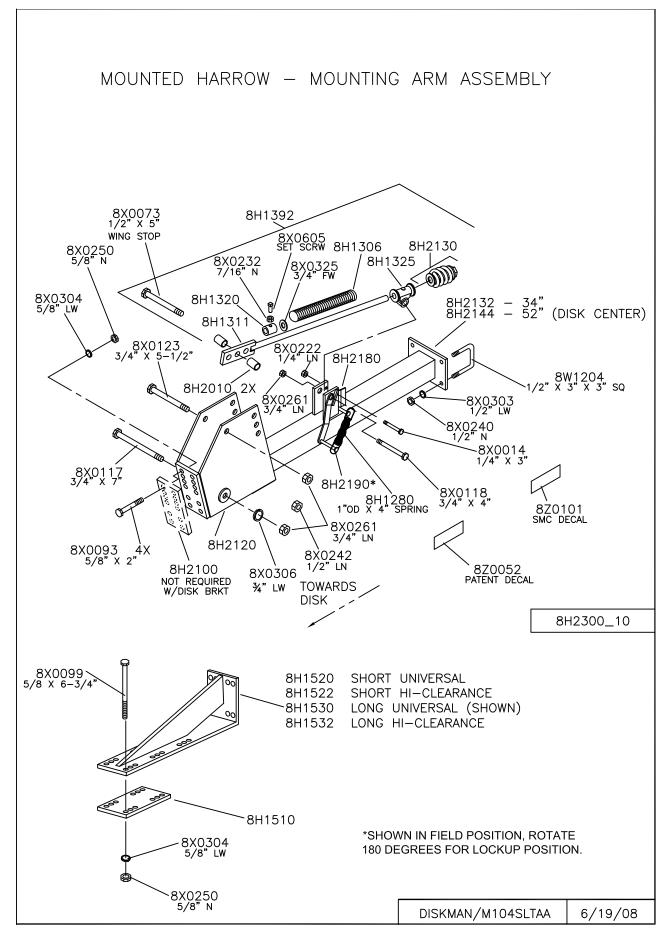
- A. Tighten axle nut to 45 ft.-lbs, loosen nut until first slot is aligned with hole in axle, install cotter pin and bend to retain. 2/02/00
 - B. Before towing machine, pack wheel bearings and fill 1/2 of hub cavity with high quality bearing grease.

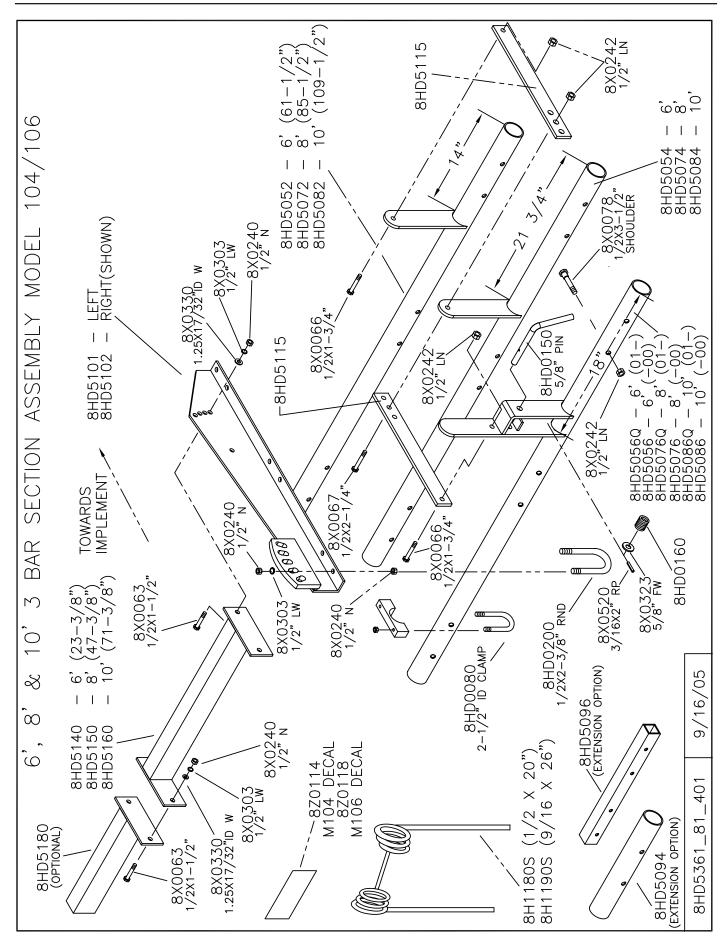
Part Number or Size Part Number INDUSTRY SMC

16. HUB CAP BOLT	V/X	C AI	V/N	V/NI	V/N	V/NI	∀ /Z	***	∀ /Z	17/11		4/14	N/A	
15. HUB CAP	M6527846	DC24	8D5113	DC12	8D5213	DC13	8D5213	DC13	8R6913	DC15	8K7113		DC17	
14. HUB CAP GASKET	V/IV	W/NI	V/N	W/NI	V/N	V/NI	V /N	****	V /Z	¥7/41		NI/A	W/A	
13. COTTER PIN	8X0410	8/16X1"	8X0410	3/16X1"	8X0415	3/16X1-1/2"	8X0415	3/16x1-1/2"	8X0415	3/16x1-1/2"	8X0415		3/1/X71_1/2"	777
12. AXLE NUT	8D5112	3/4"-16	8D5112	3/4"-16	8D5212	7/8"-14	8D5312	1"-14	8D5312	1"-14	8D5312		1"-14	
11. AXLE WASHER	8X0317	3/4" I.D.	V/V	V/NI	8S5219	7/8" I.D.	8D5319	1" I.D.	8D5319	1" I.D.	8D5319		G1"1	į
10. OUTER BEARING	8D5118	LM11949	8D5118	LM11949	8D5117	LM67048	8D5117	LM67048	8D5217	LM48548	8K7118		1 M2790	
9. HUB ZERK	8X0708	1/4-28NF	8X0721	5/16-24NF	8X0721	5/16-24NF	8X0708	1/4-28NF	8X0708	1/4-28NF	8X0708		1/4_28NIF	
8. WHEEL BOLT	8D5114	WB10	8D5114	WB10	V/N	VAI	8D5114	WB10	8R6914	WB12		V / IV	¢ Ž	
7. WHEEL NUT	NI/A	V/VI	N/A	W/NI	8D5214	1/2-20UNF	A/N	14/11	۷/N	14/73	8K7116-9/16"*	8K7123-5/8"	WB40	WB118
6. WHEEL STUD	V/.V	V A	A/N	V/NI	8D5215	WB16	A/N	11/11	A/N	14/23	8K7115-9/16"*	8K7122-5/8"	WB41	WB46
5. HUB ASSY	M6527850	H413	8D5111	H511	8D5211	H517	8D5311	H611	8R6911	H614	8K7111		HD817	
4. OUTER RACE	8D5330	LM11910	8D5330	LM11910	8D5336	LM67010	8D5336	LM67010	8D5332	LM48510	8K7132		00220M I	
3. INNER RACE	8D5336	LM67010	8D5336	LM67010	8D5332	LM48510	8D5334	LM29710	8R6925	LM603011	8K7130		1 M3720	
2. INNER BEARING	8D5117	LM67048	8D5117	LM67048	8D5217	LM48548	8D5317	LM29749	8R6917	LM603049	8K7117		I M3780	
1. SEAL	8D5120	SE11	8D5120	SE11	8D5234	8D5238	8D5221	SE13	8R6922**	SE57	***8K7127	SEAL SE77	8K7128 St FEVE	SE77-1
HUB	LI 112	CI+II	11511	111011	11517	/1/211	H611		H614	1011		219011	710011	

11/6/07

NOTE: APPLY THIN LAYER OF GREASE TO COUNTERFACE (1) SURFACE AT 1/06/05 INSTALLATION INSTRUCTIONS FOR 8R6922 SEAL ASSEMBLY (3 PIECE—GBGI) FOR H614 HUB: IF SEAL SUPPORT IS PRESSED TOO FAR ONTO AXLE, IT WILL CAUSE IMPROPER CONTACT BETWEEN RUBBER SEAL (3) AND INNER SEAL SUPPORT (1) RESULTING IN BEARING 614 HUB W/GBGI SEAL IF SEAL SUPPORT IS NOT PRESSED ON AXLE FAR ENOUGH, THE SEAL SUPPORT WILL RUB ON HUB. SEAL COUNTERFACE (1 – 8R6924) STRETCH V-SEAL OVER SEAL SUPPORT UNTIL ITS BACK IS SEATED AGAINST THE BACK SHOULDER OF SEAL SUPPORT AND LIES SMOOTH ALL AROUND. SUPPORT WILL CONTACT MACHINED STEP ON AXLE. PRESS SEAL SUPPORT (2) ONTO AXLE 5/8" (+1/2", -0") PAST INNER BEARING RETAINING SHOULDER. PRESS SEAL COUNTERFACE INTO HUB UNTIL SHOULDER CONTACTS HUB (1/2"). 8R6923 (A-994)) SEAL SUPPORT (2 — 8R6927) CONTAMINATION AND FAILURE. MANUALS/GBGI TIME OF SEAL INSTALLATION V-SEAL (3 -Ä ä .5/8" +1/32" **8R6927**





SECTION 4 - PARTS

NOTES

Stock #	Description	9/15/05	Stock #	Description
8A4048	NYLON TIE .18 X 11"		8HD5101	SIDE PLT 1/4"3BR104/6LEFT00-
8A4050	NYLON TIE .30 X 8-7/8"		8HD5102	SIDE PLT 1/4"3BR104/6RGHT00-
8A4052	NYLON TIE .30 X 15-1/4"		8HD5115	CONNCTNG BAR (3/8X2-17.5)00-
8C1700	U-BOLT 3/8" X 2 X 4-7/8" SQ		8HD5120	CONNCTNG BAR (3/8X2X30.5)93-
8C1710	U-BOLT 3/8" X 8 X 9" SQ		8HD5140	CROSS TUBE W/FLAT 6'M104/M106
8C1720	U-BOLT 1/2 X 2-5/8 X 3-3/4 SQ		8HD5150	CROSS TUBE W/FLAT 8'M104/M106
8C1740	U-BOLT 1/2 X 4-1/4 X 7-1/4" RD		8HD5160	CROSS TUBE W/FLAT 10'M104/M106
8C1750	U-BOLT 3/4 X 3 X 5-1/2" SQ		8HD5180	EXT.BRCKT LEFT M94-106 2ND ARM
8C1755	U-BOLT 3/4 X 6 X 6" SQ		8J5100	#6 JIC(M) X #6 JIC(M) UNION
8C1760	U-BOLT 3/4 X 8 X 6" SQ		8J5110	#10 JIC(M) X #10 JIC(M) UNION
8C1780	U-BOLT 7/8 X 8 X 10" SQ		8J5200	#10 JIC(F) X #6 JIC(M)HEX BUSH
8C6010	WASHER 3-1/16OD X 1.03ID X 1/4		8J5300	#6 JIC(MALE) 3X TEE
8C6012	WASHER 3-1/16OD X 1.28ID X 1/4		8J5310	#10 JIC(MALE) 3X TEE
8C6015	WASHER 3-1/16OD X 1.53ID X 1/4		8J5500	9/16"-18 ORB X #6 JIC(M) STR
8D0330	U-BOLT 5/8 X 6-1/16 X 5-5/8"SQ		8J5510	3/4" -16 ORB X #6 JIC(M) STR
8D0340	U-BOLT 3/4 X 4 X 7-3/4" SQ		8J5520	3/4" -16 ORB X #10 JIC(M) STR
8D0350	U-BOLT 3/4 X 4 X 10 SQ		8J5540	7/8"-14 ORB X #10 JIC(M) STR
8D0720	HITCH PIECE CAST CAT.3CTD PNTD		8J5600	9/16"-18 ORB X #6 JIC(F-SW)STR
8D0722	PERFECT HITCH BACKSTOP W/HDWE		8J5620	3/4" -16 ORB X #6 JIC(F-SW)STR
8D0724	CLEVIS OPT.HITCH CAT.3CTD99-		8J5680	3/4"-16 ORB X 3/4"-16ORB UNION
8D0724 8D0730	URETHANE CUSHION FOR PRECTHTCH		8J5690	3/4-16X3/4-16 ORB M-SW90*UNION
8D2460	SAFETY CHAIN 3/8"X 59" 20200#		8J5700	#6 JIC(F-SW) X #6 JIC(M)90*ADP
8D2470	SAFETY CHAIN 7/16"X 64" 30400#		8J5800	3/8"FPT X #6 JIC(F-SW) STR
8D3035	WHEEL 15 X 8" 6 BOLT-VLV GRD		8J5810	1/2"FPT X #10 JIC(F-SW) STR
8D3130	U-BOLT 3/8 X 1-3/4 X 2-1/2 RD		8J6000	9/16"-18 ORB X #6 JIC(M)90*ADP
8D3140	U-BOLT 1/2 X 4-3/8 X 7-1/4" SQ		8J6002	9/16"-18 ORB X #6 JIC(M) TEE
8D3150	U-BOLT 1/2 X 3 X 7-1/4" SQ		8J6010	3/4" -16 ORB X #6 JIC(M)90*ADP
8D3152	U-BOLT 1/2 X 3-3/8 X 7-1/4" SQ		8J6020	3/4"-16 ORB X #10 JIC(M)90*ADP
8D3212	MALE TIP 3/4"-16ORB ISO		8J6026	7/8"-14 ORB X #6 JIC(M)90*ADP
8D5313	NUT HEX SLOTTED 1"-14 GR2 Z		8J6030	7/8"-14 ORB X #10 JIC(M)90*ADP
8D5315	NUT HEX SLOT 1.25"-12 GR2 ZDI		8J6060	3/4"-16ORB X #6JIC(F-SW)90*ADP
8D5319	WASHER AXLE 1"		8J7000	HYD BALL VALVE 9/16"-18ORB(2X)
8D5332	RACE FOR H517 H614 LM48510		8J7040	THERMAL RELIEF MANIFLD 4000PSI
8D8490	PIONEER/ISO TIP HOLDER 97-		8J7110	TANK CHK VLV 7/8-14ORB ML/FML
8D8500	HYD HOSE HOLDER PTD BLK		8J7116	3/4"-16 ORB(2X)1WAY 1/16"RESTR
8D8521	JACK SPOOL 3 X 2.56- 1-29/32"		8J7216	#6JIC(M)X6JIC(F)1/16"RSTR GOLD
8D8522	5000 LB JACK 15" LIFT 5/8"PIN		8J7232	#6JIC(M)X6JIC(F)1/32"RSTR SLVR
8D9108	ROLL PIN 1/4 X 2" ZDI		8K1010	HITCH - DISK 84-
8G2284	NYLON TIE .187 X 7-1/2" YELLOW		8K1040	CENTER FRAME 14.5' LEFT 84-
8G2285	NYLON TIE .187 X 7-1/2" GREEN		8K1042	CENTER FRAME 14.5' RGHT 84-
8H1180S	HARROW TOOTH 1/2 X 20" STR		8K1050	CENTER FRAME 16' LEFT 84-
8H1190S	HARROW TOOTH 9/16 X 26" STR		8K1052	CENTER FRAME 16' RGHT 84-
8H1306	SPRING MEDIUM 1.5"OD-15" 50#1"		8K1062	SPLICE TUBE FRNT W/BLT PL84-
8H1311	SUPPORT ROD		8K1070	SPLICE TUBE REAR 84-
8H1320	COLLAR ADJUSTMENT		8K1081	CROSSTUBE 18.5-32.5 FRONT98-
8H1325	SWIVEL - CAST - MNTD HARROW		8K1082	CROSSTUBE 18.5-32.5 REAR 84-
8H1392	SUPPORT ROD ASSEMBLY HD 1ARM		8K1090	CROSSTUBE 16'FRNT/RR CNTR84-
8H1510	MT PLATE(FLAT1/2X5-10") 6"MAX.		8K1093	CROSSTUBE 38.5+44.5MIDDLE98-
8H1520	MT BRACKET SHORT (13") UNIV		8K1100	614HUB&AXLEASSY(GBGI)FOR2"RCVR
8H1522	MT BRACKET SHORT (20")HI-CLR		8K1105	HD812HUB&AXLE ASSY FOR2.5"RCVR
8H1530	MT BRACKET LONG (25") UNIV		8K1105S	HD812HUB&AXLE ASSY FOR 2" RCVR
8H1532	MT BRACKET LONG (29")HI-CLR		8K1112	LIFTARM 24.5' WING LEFT98-
8H2010	PIPE SPACER 3/4 X 1 1/2" 1 ARM		8K1122	LIFTARM 24.5' WING RGHT98-
8H2120	MOUNTING BRACKET 1ARM		8K1134	LIFTARM 28' + 32.5' WING00-
8H2130	ADJ NUT W/SPRING-ROD ASSY 1ARM		8K1146	LIFTARM18.5-32.5 FRNTCNTR98-
8H2132	CARRIER ARM 34"DSK M94/104/106		8K1152	LIFTARM18.5-32.5 REARCNTR98-
8H2142	CARRIER ARM 42" M94/104/106		8K1178	LIFTARM38.5+44.5 RRC+WING00-
8H2180	CLIP W/PIVOT AUTO LOCK UP 1ARM		8K1186	LIFTARM38.5+44.5 FRNTCNTR98-
8H2190	HANDLE W/PIN AUTO LOCK UP 1ARM		8K1212	A-FRAME18.5-44.5 FRNTCNTR98-
8H2300	MNTG ARM ASSY 34" M94/104/106		8K1221	A-FRAME18.5-32.5 REARCNTR98-
8H2310	MNTG ARM ASSY 42" M94/104/106		8K1224	A-FRAME38.5+44.5 REARCNTR98-
8HD5094	EXT PIPE2.375"ODX.148-12"01-		8K1232	A-FRAME 24.5' WING 98-
8HD5096	EXT TUBE1.5SQ11GA-23-3/4"01-		8K1242	A-FRAME 28-44.5' WING 98-
8HD5097	M104 1 TINE EXT OPT PAIR 03-		8K1280	WING TRUSS FRONT 18.5 & 21.5'
8HD5098	M106 1 TINE EXT OPT PAIR 03-		8K1282	WNG TRUSS REAR18.5 FRNT/RR44.5

SK1294	Stock #	Description	Stock #	Description
8K1292 STUB TUBE LERONT 18.5" 8K5024 BLADE DISK 14 X.32" W2"HOLE 8K1294 STUB TUBE RERONT 18.5" 8K5026 BLADE 144 X.32" CONSERVATION 8K1204 STUB TUBE RERONT 21.5" 8K5200 WASHER GANG BOLT 20.30" WASHER CAST WASHER 20.30" WASHER CAST WASHER 20.30" WASHER CAST WASHER 20.30" WASHER CAST WASHER 20.30" WASHER 20.30" WASHER CAST WASHER 20.30" WASHER CAST WASHER 20.30" WASH	8K1284	WING TRUSS REAR 21.5'	8K4710	MT TUBE ASSY 2SQ X 77" 16.5CTR
SK1294 STUB TÜBE REAR 18.5" SK5206 H.ADE DISK 1/4 X26" W2"HOLF SK1200 SK1300 STUB TÜBE REAR 18.5" SK5200 WASHER GANG BOLT 2.030"D SK1300 STUB TÜBE LERAR 21.5" SK5210 WASHER GANG BOLT 2.030"E SK1304 STUB TÜBE LERAR 21.5" SK5210 SK5214 WASHER GANG BOLT 2.030"E SK1304 STÜB TÜBE LERAR 21.5" SK5305 SPLITSTELEBUSII 2"ODXI.5"IDX2" SK1310 WING 24.5"L SK5515 U-BOLT 34 X 34.6" SQ 74-D1 SK1312 WING 24.5"L SK5515 U-BOLT 34 X 34.6" SQ 74-D1 SK1312 WING 24.5"L SK6570 ARM & RNEE ASSY WHÜB CLTR OPT SK1312 WING 28.8" & 22.5" R SK65870 ARM & RNEE ASSY WHÜB CLTR OPT SK65870 WING 28.5" & 22.5" R SK65870 ARM & RNEE ASSY WHÜB CLTR OPT SK65870 WING 28.5" & 24.5" PART 1 LEFT SK65890 COULTER DISK 20" WANTAG BECKT SK1312 WING 38.5" & 44.5" PART 1 RGHT SK6590 COULTER DISK 20" WANTAG BECKT SK13152 WING 38.5" & 44.5" PART 1 LEFT SK6590 COULTER DISK 20" WANTAG BECKT SK13152 WING 34.5" & 44.5" PART 1 LEFT SK6590 COULTER DISK 20" WANTAG BECKT SK13152 CYL PULL PL 12 X 2.5 X 12.25" SK65948 SLTP TT SHANK HIGHT 1670.5" 596-SK6594 SK1510 TUBE FIDL AD X 1.268 - 5" SK66958 SLTP TT SHANK HIGHT 1670.5" 596-SK6696 SK1610 PIN 1.25 X 5.158" HITCH SK6696 SLIANK HIGHT AD)96-SK1640 PIN 1.25 X 5.158" HITCH SK6696 SLIANK HIGHT AD)96-SK1640 PIN 1.5 X 10-538" HITCH SK6696 SLIANK HIGHT AD)96-SK1640 PIN 1.5 X 10-538" HITCH SK6696 SLIANK HIGHT AD)96-SK1640 PIN 1.5 X 10-538" HITCH SK6696 SLIANK HIGHT AD)96-SK1640 PIN 1.5 X 10-538" HITCH SK6696 SLIANK HIGHT AD)96-SK1640 PIN 1.5 X 10-538" HITCH SK6696 SLIANK HIGHT AD)96-SK1640 PIN 1.5 X 10-538" HITCH SK6696 SLIANK HIGHT AD)96-SK1640 PIN 1.5 X 10-538" HITCH SK6696 SLIANK HIGHT AD)96-SK1640 PIN 1.5 X 10-538" HITCH SK6696 SLIANK HIGHT AD)96-SK1640 PIN 1.5 X 10-538" HITCH SK6696 SLIANK HIGHT AD)96-SK1640 PIN 1.5 X 10-538" HITCH SK6696 SLIANK HIGHT AD)96-SK1640 PIN 1.5 X 10-538" HITCH SK6696 SLIA				
8K1390 STUB TÜBE REAR 18.5' 8K1390 STUB TÜBE RENONT 21.5' 8K1391 STÜB TÜBE RENONT 21.5' 8K1392 STÜB TÜBE RENONT 21.5' 8K1394 STÜB TÜBE RENONT 21.5' 8K1396 STÜB TÜBE RENONT 21.5' 8K1396 STÜB TÜBE RENAR 21.5' 8K1396 STÜB TÜBE RENAR 21.5' 8K1310 WING 24.5'R 8K1312 WING 24.5'R 8K1312 WING 24.5'R 8K1312 WING 24.5'R 8K1312 WING 24.5'R 8K13132 WING 24.5'R 8K13132 WING 25.6'R 8K1322 WING 25.6'R 8K1322 WING 28.4'S 22.5' L 8K6870 ARM & KNEBA SSY WHÜB CÜLTR DIT 8K1322 WING 35.5'R 8K1350 WING 35	8K1292	STUB TUBE R FRONT 18.5'	8K5024C	BLADE 1/4 X 24" CONSERVATION
SK1300 STUB TUBE L FRONT 21.5" SK5210 WASHER GANG BLT FOR STALK FNGR SK1304 STUB TUBE L REAR 21.5" SK5350 SPLITSTELBUSIL 2"ODN.1.5"IDXZ" SK13104 STUB TUBE R REAR 21.5" SK5350 U-BOLT 34 X 4 X 6" SQ 72-DI WING 24.5" SK5350 U-BOLT 34 X 4 X 6" SQ 72-DI WING 24.5" SK5350 U-BOLT 34 X 4 X 6" SQ 72-DI WING 24.5" SK5350 U-BOLT 34 X 4 X 6" SQ 72-DI WING 24.5" SK5350 U-BOLT 34 X 4 X 6" SQ 72-DI WING 24.5" SK5350 U-BOLT 34 X 4 X 6" SQ 72-DI WING 28" 8.32.5" R SK5350 U-BOLT 34 X 4 X 6" SQ 72-DI WING 28" 8.32.5" SK5350 U-BOLT 34 X 6" SQ 72-DI WING 28" 8.32.5" SK5350 U-BOLT 34 X 6" SQ 72-DI WING 28" 8.32.5" SK5350 U-BOLT 34 X 4 X 6" SQ 72-DI WING 28" 8.32.5" SK5350 U-BOLT 34 X 6" SQ 72-DI WING 28" 8.32.5" SK5350 U-BOLT 34 X 6" SQ 72-DI WING 28" 8.32.5" SK5350 U-BOLT 34 X 6" SQ 72-DI WING 28" 8.32.5" SK	8K1294	STUB TUBE L REAR 18.5'	8K5026	BLADE DISK 1/4 X 26" W/2"HOLE
STIUB TUBE L FRONT 21.5" SK5210			8K5200	WASHER GANG BOLT 2.030"ID
SK1302 STUB TUBE REARA 21.5" SK5505 SPLITSTEELBUSH 1" 200N.5."IDX2"				WASHER GANG BLT FOR STALK FNGR
SK1396 STUB TUBE REAR 21.5' SK5390 SPLITSTEELBUSH 2"ODX1.5"IDX2" SK1310 WING 24.5' IR SK5515 U-BOLT 34X 2 V-8 X 4-14" SQ SK1312 WING 24.5' IR SK5515 U-BOLT 34X 2 V-8 X 2-18 X 4-14" SQ SK1312 WING 28.8' 32.5' IR SK6870 ARM & KNEF ASSY WHILD CLTR OP DI SK1320 WING 28.8' 32.5' IR SK6870 ARM & KNEF ASSY WHILD CLTR OP DI SK1320 WING 38.5' & 44.5' PART I LEFT SK6870 ARM & KNEF ASSY WHILD CLTR OP DI SK1350 WING 38.5' & 44.5' PART I LEFT SK6890 COULTER DISK 20" WINNTING BRCKT SK1352 WING 38.5' & 44.5' PART I LEFT SK6890 COULTER DISK 20" WINNTING BRCKT SK1352 WING 45.7' PART 2 L. & R. 98- SK6942 SH0VEL REVERSIBLE IGA-1/2X14" SK1510 TUTBE END CAD 1/4 X 4 -6" SK6952 SPACER T INER SINK I GIRT AD 196- SK1512 CVL PILL PL 1/2 X 2.5 X 1/2.25" SK6954S BIT PIT SHANK INGIT AD 196- SK16140 PIN 34 X 6.25" SAFETY LOCK SK6960S SHANK INGIT AD 197- SK16140 PIN 34 X 6.25" SAFETY LOCK SK6960S SHANK INGIT AD 197- SK16140 PIN 1.5 X 10-58" HITCH SK6966 SHIM PLATE 316, 5 6.8" WHIGH IS SK1660 PIN 1.5 X 10-58" HITCH SK6966 SHIM PLATE 106A X 6.8" WHIGH IS SK1660 PIN 1.5 X 10-58" HITCH SK6966 SHIM PLATE 106A X 6.8" WHIGH IS SK1660 PIN 1.5 X 10-58" HITCH SK6966 SHIM PLATE 106A X 6.8" WHIGH IS SK1660 SK1660 PIN 1.5 X 10-58" HITCH SK6966 SHIM PLATE 316, 5 6.8" WHIGH IS SK1660 SK1660 PIN 1.5 X 10-58" HITCH SK6966 SHIM PLATE 316, 5 6.8" WHIGH IS SK1660 SK1660 PIN 1.5 X 10-58" HITCH SK6966 SK1660 P				
SK1310 WING 24.5" SK5505	8K1304	STUB TUBE L REAR 21.5'	8K5350	SPLITSTEELBUSH 2"ODX1.5"IDX2"
8K13120 WING 28' 82.25' I. 8K1322 WING 28' 82.25' I. 8K6874 20" FLUTED BLADE COULTR OPT BI 8K1322 WING 28' 82.25' R 8K6874 20" FLUTED BLADE COULTR OPT BI 8K1352 WING 38.5' & 44.5' PART I LEFT 8K6890 COULTER DIX D' 8K1352 WING 38.5' & 44.5' PART I LEFT 8K6890 COULTER DIX D' 8K1352 WING 38.5' & 44.5' PART I LEFT 8K6890 COULTER DIX D' 8K1358 WING 38.5' & 44.5' PART I LEFT 8K6890 COULTER DIX D' 8K1358 WING 38.5' & 44.5' PART I LEFT 8K6890 COULTER DIX D' 8K1358 WING 38.5' & 44.5' PART I LEFT 8K6942 SIIOVEIR RIVERSIBLE INCA LIZILAT 8K1358 WING 38.5' & 44.5' PART I LE RE 8K1358 WING 38.5' & 44.5' PART I LE RE 8K1358 CYL, PULL PL L. 1/2 X 2.5 X 12.25" 8K6945 SHACER TUBE SINK HGHT ADJ 96- 8K1520 CYL, PULL PL L. 1/2 X 2.5 X 12.25" 8K6945 SHACER TUBE SINK HGHT ADJ 96- 8K1640 PIN 1.3 X 10-58" HTICH 8K6960 SHANK HEIGHT ADJ 96- 8K1640 PIN 1.5 X 10-58" HTICH 8K6960 SHANK HEIGHT ADJ 96- 8K1640 PIN 1.5 X 10-58" HTICH 8K6960 SHANK HEIGHT ADJ 96- 8K1640 PIN 1.5 X 10-58" HTICH 8K6960 SHANK HEIGHT ADJ 96- 8K1600 PIN 1.5 X 10-58" HTICH 8K6960 SHANK HEIGHT ADJ 96- 8K1600 PIN 1.5 X 10-58" HTICH 8K6960 SHANK HEIGHT ADJ 96- 8K1900 SEAL GEGIV WALKING TANDEM 8K7020 WHEEL IS X 10' 8 SHOW ALKING TANDEM 8K7020 WHEEL IS X 10' 8 SHOW ALKING TANDEM 8K7020 REIAINING RING 2-78" INVOIO. 8K7025 TIRR I II. X 15' 18 FIL I HWYSRV 8K2020 REIAINING RING 2-88" HOWN ALKING TANDEM 8K7026 TIRR I II. X 15' 18 FIL I HWYSRV 8K2020 REIAINING RING 2-88" NOON 8K7025 TIRR I II. X 15' 18 FIL I HWYSRV 8K2020 REIAINING RING 2-88" NOON 8K7025 TIRR I II. X 15' 18 FIL I HWYSRV 8K2020 REIAINING RING 2-88" NOON 8K7026 TIRR I II. X 15' 18 FIL I HWYSRV 8K2020 REIAINING RING 2-88" NOON 8K7026 TIRR I II. X 15' 18 FIL I HWYSRV 8K2020 REIAINING RING 2-88" NOON 8K7026 TIRR I II. X 15' 18 FIL I HWYSRV 8K2020 REIAINING RING 2-88" NOON 8K7026 TIRR I II. X 15' 18 FIL I HWYSRV 8K2020 REIAINING RING 2-88" NOON 8K7026 TIRR I II. X 15' 18 FIL I HWYSRV 8K2020 REIAINING RING 2-88" NOON 8K7026 TIRR I II. X 15' 18 FIL I II. WYSRV 8K2	8K1306	STUB TUBE R REAR 21.5'	8K5505	U-BOLT 3/4 X 2-1/8 X 4-1/4" SQ
8K13120 WING 28' 82.25' I. 8K1322 WING 28' 82.25' I. 8K6874 20" FLUTED BLADE COULTR OPT BI 8K1322 WING 28' 82.25' R 8K6874 20" FLUTED BLADE COULTR OPT BI 8K1352 WING 38.5' & 44.5' PART I LEFT 8K6890 COULTER DIX D' 8K1352 WING 38.5' & 44.5' PART I LEFT 8K6890 COULTER DIX D' 8K1352 WING 38.5' & 44.5' PART I LEFT 8K6890 COULTER DIX D' 8K1358 WING 38.5' & 44.5' PART I LEFT 8K6890 COULTER DIX D' 8K1358 WING 38.5' & 44.5' PART I LEFT 8K6890 COULTER DIX D' 8K1358 WING 38.5' & 44.5' PART I LEFT 8K6942 SIIOVEIR RIVERSIBLE INCA LIZILAT 8K1358 WING 38.5' & 44.5' PART I LE RE 8K1358 WING 38.5' & 44.5' PART I LE RE 8K1358 CYL, PULL PL L. 1/2 X 2.5 X 12.25" 8K6945 SHACER TUBE SINK HGHT ADJ 96- 8K1520 CYL, PULL PL L. 1/2 X 2.5 X 12.25" 8K6945 SHACER TUBE SINK HGHT ADJ 96- 8K1640 PIN 1.3 X 10-58" HTICH 8K6960 SHANK HEIGHT ADJ 96- 8K1640 PIN 1.5 X 10-58" HTICH 8K6960 SHANK HEIGHT ADJ 96- 8K1640 PIN 1.5 X 10-58" HTICH 8K6960 SHANK HEIGHT ADJ 96- 8K1640 PIN 1.5 X 10-58" HTICH 8K6960 SHANK HEIGHT ADJ 96- 8K1600 PIN 1.5 X 10-58" HTICH 8K6960 SHANK HEIGHT ADJ 96- 8K1600 PIN 1.5 X 10-58" HTICH 8K6960 SHANK HEIGHT ADJ 96- 8K1900 SEAL GEGIV WALKING TANDEM 8K7020 WHEEL IS X 10' 8 SHOW ALKING TANDEM 8K7020 WHEEL IS X 10' 8 SHOW ALKING TANDEM 8K7020 REIAINING RING 2-78" INVOIO. 8K7025 TIRR I II. X 15' 18 FIL I HWYSRV 8K2020 REIAINING RING 2-88" HOWN ALKING TANDEM 8K7026 TIRR I II. X 15' 18 FIL I HWYSRV 8K2020 REIAINING RING 2-88" NOON 8K7025 TIRR I II. X 15' 18 FIL I HWYSRV 8K2020 REIAINING RING 2-88" NOON 8K7025 TIRR I II. X 15' 18 FIL I HWYSRV 8K2020 REIAINING RING 2-88" NOON 8K7026 TIRR I II. X 15' 18 FIL I HWYSRV 8K2020 REIAINING RING 2-88" NOON 8K7026 TIRR I II. X 15' 18 FIL I HWYSRV 8K2020 REIAINING RING 2-88" NOON 8K7026 TIRR I II. X 15' 18 FIL I HWYSRV 8K2020 REIAINING RING 2-88" NOON 8K7026 TIRR I II. X 15' 18 FIL I HWYSRV 8K2020 REIAINING RING 2-88" NOON 8K7026 TIRR I II. X 15' 18 FIL I HWYSRV 8K2020 REIAINING RING 2-88" NOON 8K7026 TIRR I II. X 15' 18 FIL I II. WYSRV 8K2	8K1310	WING 24.5' L	8K5515	U-BOLT 3/4 X 4 X 6" SQ ZI-DI
SK1322	8K1312	WING 24.5' R	8K5520	
SK1350 WING 38.5" & 44.5" PART 1 LEFT	8K1320	WING 28' & 32.5' L	8K6870	ARM & KNEE ASSY W/HUB CLTR OPT
8K1352 WING 38.5° & 44.5° PART 1 & R.6° P8- 8K6940 CULT SHOVEL 1.6° 8K1358 WING 43.6° PART 2 L & 78 P8- 8K6952 SHOCKE REVERSIBLE IGX4-1/2X 1.4° 8K1510 TUBE RD CAP 1.4′ X 4 - 6° 8K1522 CYL PULL PL.1/2 X 2.5′ X 12.25° 8K69588 CLEVIS SHANK HEIGHT ADJ96- 8K1540 TUBE 2-1/4 OD X 1.268 - 5° 8K69568 CLEVIS SHANK HEIGHT ADJ96- 8K1640 PIN 1.5′ X 10-5′8° HITCH 8K6966 SHAM PLATE 1.0′ X 6 - 8° WHOLES 8K1640 PIN 1.5′ X 10-5′8° HITCH 8K6966 SHIM PLATE 1.0′ X 6 - 8° WHOLES 8K1640 PIN 1.5′ X 10-5′8° HITCH 8K1640 PIN 1.5′ X 10-5′8° HITCH 8K1663 CYL-BOLTL 5° X 1.2° STAPENDED 8K1663 CYL-BOLTL 5° X 1.2° STAPENDED 8K1900 SEAL GBGI VWALKING TANDEM 8K1900 SEAL GBGI VWALKING TANDEM 8K1900 RETAINING RING 2-78° INVOO- 8K1900 GANG BEARING 2° LD NOMINAL 8K7020 RETAINING RING 2-8° SWAPOLES 8K2000 RETAINING RING BEARING 8K2020 RETAINING RING BEARING 8K2020 RETAINING RING BEARING 8K2030 BRG MT BRACKET BASE 8K2030 BRG MT BRACKET BASE 8K2030 BRG MT BRACKET PROOT TUBE 8K2040 BRG MT BRACKET PROOT TUBE 8K2040 BRG MT BRACKET PROOT TUBE 8K2102 BRG MT BRACKET COMPLETE W/BRG 8K2103 GANG ROD 2° DIA X 5° * 8K7113 HUB HDBALZ W/ZERK 8 BOLT 8K2120 GANG ROD 2° DIA X 5° * 8K7113 HUB HDBALZ W/ZERK 8 BOLT 8K2120 GANG ROD 2° DIA X 5° * 8K7113 HUB HDBALZ W/ZERK 8 BOLT 8K2120 GANG ROD 2° DIA X 5° * 8K7113 HUB HDBALZ W/ZERK 8 BOLT 8K2120 GANG ROD 2° DIA X 5° * 8K7113 HUB HDBALZ W/ZERK 8 BOLT 8K2120 GANG ROD 2° DIA X 5° * 8K7113 HUB HDBALZ W/ZERK 8 BOLT 8K2120 GANG ROD 2° DIA X 5° * 8K7113 HUB HDBALZ W/ZERK 8 BOLT 8K2120 GANG ROD 2° DIA X 5° * 8K7113 HUB HDBALZ W/ZERK 8 BOLT 8K2120 GANG ROD 2° DIA X 5° * 8K7113 HUB HDBALZ W/ZERK 8 BOLT 8K2120 GANG ROD 2° DIA X 5° * 8K7113 HUB HDBALZ W/ZERK 8 BOLT 8K2120 GANG ROD 2° DIA X 5° * 8K7113 HUB HDBALZ W/ZERK 8 BOLT 8K2120 GANG ROD 2° DIA X 5° * 8K7113 HUB HDBALZ W/ZERK 8 BOLT 8K2120 GANG ROD 2° DIA X 5° * 8K7113 HUB HDBALZ W/ZERK 8 BOLT 8K2120 GANG ROD 2° DIA X 5° * 8K7113 HUB HDBALZ W/ZERK 8 BOLT 8K2120 CLAMP GANG ROD 2° DIA X 5° * 8K7120 HDBALZ M/ZERK 8 BOLT 8K2120 CLAMP GANG ROD 2° DIA X 5° * 8K7120 HDBALZ M/ZERK 8 BOLT	8K1322	WING 28' & 32.5' R	8K6874	20" FLUTED BLADE COULTR OPT BJ
SK1518	8K1350	WING 38.5' & 44.5' PART 1 LEFT	8K6890	COULTER DISK 20" W/MNTNG BRCKT
SK1510	8K1352	WING 38.5' & 44.5' PART 1 RGHT	8K6940	CULT SHOVEL 16"
8K1532 CYL PULL PI. 1/2 X 2.5 X 12.25" 8K6948 BLT PUT SHANK HIGHTI(6X6.5)96- 8K1540 PIN 3/4 X 6.25" 8K6968 SHAMK HGHTI ADJST W/HRDWRE96- 8K1620 PIN 1.5 X 10-5.78" HTCH 8K6960 SHIM PLATE 31/6 X 6-8"WHOLES 8K1640 PIN 1.5 X 10-5.78" HTCH 8K6966 SHIM PLATE 31/6 X 6-8"WHOLES 8K1660 PIN 1-1/2 X 15-1/2" HARDENED 8K6966 SHIM PLATE 31/6 X 6-8"WHOLES 8K1680 CYL, BOLTI-SY, 1.25"YEVX10-3/8PL 8K6968 CENTER TUBE SHANK MT OFTSET 4" 8K1900 SEAL GBGI V WALKING TANDEM 8K7020 WHEEL 1.5 X 10" 8 BOLT-VLY GRD 8K1920 RETAINING RING 2-7/8" INVO 8K7025 TIRE 11L X 15" LBF TI. HWYSRV 8K2020 GANG BEARING 2" 1D. NOMINAL 8K7026 TIRE 11L X 15" LBF TI. HWYSRV 8K2020 RETAINING RING BEARING 8K7033 11L X 15 LBF ON 15X8X6 WHEEL 8K2050 BRG MT BRACKET DASE 8K7033 11L X 15 LBF ON 15X8X6 WHEEL 8K2102 BRG MT BRACKET PLYOT TUBE 8K7042 11.2 X 15 LBF ON 15X10X 8 WHL 8K2102 BRG MT BRACKET WART 8K7042 11.2 X 1	8K1358	WING 44.5' PART 2 L & R 98-	8K6942	SHOVEL REVERSIBLE16X4-1/2X1/4"
SK1540	8K1510	TUBE END CAP 1/4 X 4 - 6"	8K6952S	SPACER TUBE SHNK HGHT ADJ96-
SK1610	8K1532	CYL PULL PL 1/2 X 2.5 X 12.25"	8K6954S	BLT PLT SHANK HGHT(6X6.5)96-
SK1620	8K1540		8K6956S	
SK1640	8K1610		8K6960S	SHANK HGHT ADJST W/HRDWRE96-
SK1660	8K1620		8K6965	SHIM PLATE 10GA X 6- 8"W/HOLES
8K1683 CYLBOLT I S"XL 25"EYEX 10-3/RPL 8K6969 CENTER TUBE SHANK MT OFFSET 4" 8K1900 SEAL GBGI V WALKING TANDEM 8K7020 WHEEL 15 X 10" 8 BOLT-VLV GRD 8K1920 RETAINING RING 2-7.8" INVOO- 8K7026 TIRE 11 L X 15" 10PLY TUBELESS 8K2020 GANG BEARING 2" LD. NOMINAL 8K7026 TIRE 11 LX 15" LRF TH. HWYSRV 8K2020 RETAINING RING BEARING 8K7033 HL X 15 LRF ON 15X8X6 WHEEL 8K2080 BRG MT BRACKET BASE 8K7033 IIL X 15 LRF ON 15X8X6 WHEEL 8K2090 BRG MT BRACKET PIVOT TUBE 8K7037 IIL X 15 LRF ON 15X8X8 WHEEL 8K2102 BRG MT BRACKET COMPLETE WBRG 8K7042 12.5 LX 15 LRF ON 15X8X 8 WHELL 8K2104 SPRING SHANK COMPLETE WBRG 8K7111 HUB HD812 WZFEK 8 BOLT 8K2120 GANG ROD 2" DIA X 47" 8K7113 HUB CAP HD812 8K2140 GANG ROD 2" DIA X 57" 8K7117 BEARING LM790 8K2150 GANG ROD 2" DIA X 7" 8K7120 SEAL 2-1/2"ID HD812 8K2160 GANG ROD 2" DIA X 87" 8K7123 WHEEL BOLT NUT 5/8-18 UNF 8K2100 GANG ROD 2" DIA X 7"<	8K1640	PIN 1.5 X 10-5/8" HITCH	8K6966	SHIM PLATE 3/16 X 6-8"W/HOLES
8K1900 SEAL GBGI V WALKING TANDEM 8K7020 WHEEL 15 X 10" 8 BOLT-VLV GRD 8K1920 RETAINING RING 2-7/8" INV00- 8K7025 TIRE 11L X 15" 10PLY TUBELESS 8K2000 GANG BEARING 2" 1D. NOMINAL 8K7026 TIRE 11L X 15" 1LRF TL HWYSRV 8K2020 RETAINING RING BEARING 8K7028 TIRE 11L X 15" LRF TL HWYSRV 8K2020 HOUSING WIBRIG 8K7035 TILX 15 LRF ON 15X8X6 WHEEL 8K2080 BG MT BRACKET BASE 8K7035 IIL X 15 IRF ON 15X8X6 WHEEL 8K2090 BRG MT BRACKET PIVOT TUBE 8K7037 IIL X 15 LRF ON 15X8X6 WHEEL 8K2102 BRG MT BRACKET COMPLETE W/BRG 8K7042 12.5L X 15 LRF ON 15X10X 8 WHEEL 8K2104 SPRING SHANK COMPLETE W/BRG 8K7111 HUB HD812 W/ZERK 8 BOLT 8K2120 GANG ROD 2" DIA X57" 8K7117 BEARING LM3780 8K2140 GANG ROD 2" DIA X57" 8K7117 BEARING LM3780 8K2150 GANG ROD 2" DIA X 97" 8K7122 WHEEL STUD 5/8-18 UNF X 2.5" 8K2160 GANG ROD 2" DIA X 97" 8K7122 WHEEL STUD 5/8-18 UNF X 2.5" 8K2100 GANG ROD 2" DIA X 97" <td>8K1660</td> <td>PIN 1-1/2 X 15-1/2" HARDENED</td> <td>8K6968</td> <td>CENTER TUBE SHANK MT</td>	8K1660	PIN 1-1/2 X 15-1/2" HARDENED	8K6968	CENTER TUBE SHANK MT
8K1920 RETAINING RING 2-7.EN NOMINAL 8K7025 TIRE 11L X 15" 10PLY TUBELESS 8K2000 GANG BEARING 2" LD. NOMINAL 8K7028 TIRE 11L X 15" LRF TL HWYSRV 8K2020 RETAINING RING BEARING 8K7033 11L X 15 LRF ON 15X8X6 WHEEL 8K2080 BRG MT BRACKET BASE 8K7033 11L X 15 LRF ON 15X8X6 WHEEL 8K2080 BRG MT BRACKET BASE 8K7037 11L X 15 LRF ON 15X 8X 8 WHEEL 8K2102 BRG MT BRACKET COMPLETE W/BRG 8K7042 12.5L X 15 LRF ON 15X 8X 8 WHEEL 8K2104 SPRING SHANK COMPLETE W/BRG 8K7111 HUB LAD PLOY DEV SX 8X 8 WHEEL 8K2120 GANG ROD 2" DIA X 47" 8K7113 HUB CAP HD812 8K2130 GANG ROD 2" DIA X 57" 8K7113 BEARING LM3780 8K2140 GANG ROD 2" DIA X 57" 8K7118 BEARING LM3780 8K2150 GANG ROD 2" DIA X 87" 8K7120 SEAL 2-12"ID 5/8-18 UNF X 2.5" 8K2160 GANG ROD 2" DIA X 87" 8K7122 WHEEL SITUD 5/8-18 UNF X 2.5" 8K2160 GANG ROD 2" DIA X 87" 8K7123 WHEEL BOLT NUT 5/8-18 UNF X 2.5" 8K2160 GANG ROD 2" DIA X 97" <td>8K1683</td> <td>CYL.BOLT1.5"X1.25"EYEX10-3/8PL</td> <td>8K6969</td> <td></td>	8K1683	CYL.BOLT1.5"X1.25"EYEX10-3/8PL	8K6969	
8K20200 GANG BEARING 2"I.D. NOMINAL 8K7026 TIRE II.L X 15" LRF TL HWYSRV 8K2020 RETAINING RING BEARING 8K7028 TIRE 12.5L X 15" LRF TL HWYSRV 8K2050 HOUSNG WBRNG 8K7033 11L X 15 LRF ON 15X8X6 WHEEL 8K2080 BRG MT BRACKET PLYOT TUBE 8K7035 11L X 15 10PLY ON 15X 8X 6 WHEEL 8K2102 BRG MT BRACKET COMPLETE W/BRG 8K7042 12.5L X 15 LRF ON 15X 8X 8 WHEEL 8K2102 BRG MT BRACKET COMPLETE W/BRG 8K7111 HUB DAID SIZ WZERK 8 BOLT 8K2120 GANG ROD 2" DIA X 47" 8K7113 HUB CAD HD812 8K2120 GANG ROD 2" DIA X 57" 8K7113 BEARING LM3780 8K2130 GANG ROD 2" DIA X 57" 8K7118 BEARING LM2790 8K2150 GANG ROD 2" DIA X 87" 8K7112 SEAL 2-12"ID HD812 8K2160 GANG ROD 2" DIA X 87" 8K7122 WHEEL STUD 5%-18 UNF 8K2170 GANG ROD 2" DIA X 87" 8K7122 WHEEL STUD 5%-18 UNF 8K2160 GANG ROD 2" DIA X 87" 8K7122 WHEEL STUD 5%-18 UNF 8K2160 GANG ROD 2" DIA X 87" 8K7122 WHEEL STUD	8K1900		8K7020	WHEEL 15 X 10" 8 BOLT-VLV GRD
8K2020 RETAINING RING 8K7028 TIRE 12.5L X 15" LRF TL HWYSRV 8K2050 HOUSNG W/BRNG 8K7033 TILX 15 LRF ON 15X8X6 WHEEL 8K2080 BRG MT BRACKET BASE 8K7035 TIL X 15 IDPLY ON 15X 8X 6 WHL 8K2090 BRG MT BRACKET PIVOT TUBE 8K7037 TILX 15 LRF ON 15X 8X 8 WHEEL 8K2102 BRG MT BRACKET COMPLETE W/BRG 8K7042 12.5L X 15 LRF ON 15X 8X 8 WHEEL 8K2120 GANG ROD 2" DIA X 47" 8K7111 HUB HD812 W/ZERK 8 BOLT 8K2130 GANG ROD 2" DIA X 57" 8K7117 BEARING LM3780 8K2140 GANG ROD 2" DIA X 67" 8K7118 BEARING LM790 8K2150 GANG ROD 2" DIA X 77" 8K7120 SEAL 2-12"M DB312 8K2160 GANG ROD 2" DIA X 87" 8K7122 WHEEL STUD 5/8-18 UNF X 2.5" 8K2170 GANG ROD 2" DIA X 87" 8K7122 WHEEL BOLT NUT 5/8-18 UNF X 2.5" 8K2100 GANG ROD 2" DIA X 87" 8K7123 WHEEL BOLT NUT 5/8-18 UNF X 2.5" 8K2100 GANG ROD 2" DIA X 87" 8K7123 WHEEL BOLT NUT 5/8-18 UNF X 2.5" 8K2100 <td></td> <td></td> <td></td> <td></td>				
88C2050 HOUSNG W/BRNG 8K7033 11L X 15 LRF ON 15X8X6 WHEEL 8K2080 BRG MT BRACKET BASE 8K7035 11L X 15 LRF ON 15X 8X 6 WHL 8K2090 BRG MT BRACKET PIVOT TUBE 8K7037 11L X 15 LRF ON 15X 8X 8 WHEEL 8K2102 BRG MT BRACKET COMPLETE W/BRG 8K7042 12.5L X 15 LRF ON 15X 8X 8 WHEEL 8K2104 SPRING SHANK COMPLETE W/BRG 8K7111 HUB CAP HD812 8K2120 GANG ROD 2" DIA X 47" 8K7113 HUB CAP HD812 8K2130 GANG ROD 2" DIA X 57" 8K7118 BEARING LM3780 8K2140 GANG ROD 2" DIA X 77" 8K7118 BEARING LM3780 8K2160 GANG ROD 2" DIA X 77" 8K7122 WHEEL STUD 5/8-18 UNF 8K2160 GANG ROD 2" DIA X 97" 8K7122 WHEEL STUD 5/8-18 UNF 8K3002 GANG WEENCH FOR DISK BLCK00- 8K7132 WHEEL STUD 15/8-18 UNF 8K4010 SPOOL HALF SHORT DCTLE MCHNED 8K7132 OUTER RACE FOR HD812 LM2720 8K4010 SPOOL HALF SHORT DCTLE MCHNED 8K7150 AXLE HB12 X 11.5" 2"DIA DISK 8K4130 HOLL DCTLE MCHNED 8K7150 AXLE				
8K2080 BRG MT BRACKET BASE 8K7035 11L X 15 10PLY ON 15X 8X 6 WHL 8K2090 BRG MT BRACKET PIVOT TUBE 8K7037 11L X 15 LRF ON 15X 8X 8 WHEEL 8K2102 BRG MT BRACKET COMPLETE W/BRG 8K7042 12.5L X 15 LRF ON 15X 10X 8 WHL 8K2120 GANG ROD 2" DIA X 47" 8K7111 HUB HD812 W/ZERK 8 BOLT 8K2120 GANG ROD 2" DIA X 57" 8K7113 HUB CAP HD812 8K2130 GANG ROD 2" DIA X 57" 8K7118 BEARING LM2790 8K2140 GANG ROD 2" DIA X 77" 8K7120 SEAL 2-1/2"ID HD812 8K2150 GANG ROD 2" DIA X 87" 8K7122 WHEEL STUD 5/8-18 UNF X 2.5" 8K2160 GANG ROD 2" DIA X 87" 8K7122 WHEEL STUD 5/8-18 UNF X 2.5" 8K2170 GANG ROD 2" DIA X 97" 8K7123 WHEEL BOLT NUT 5/8-18 UNF X 2.5" 8K3002 GANG WENCH FOR DISK BLCK00- 8K7130 INNER RACE FOR HD812 LM3720 8K4010 SPOOL FULL DCTLE MCHNED 8K7132 OUTER RACE FOR HD812 LM3720 8K4020 SPOOL HALF SHORT DCTLE MCHNED 8K7150 AXLE HD812 2 1/2"DIA X11-1/2" 8K4420 CLAMP GANG MO				
882090 BRG MT BRACKET PIVOT TUBE 8K7037 11L X 15 LRF ON 15X 8X 8 WHEEL 8K2102 BRG MT BRACKET COMPLETE W/BRG 8K7011 12.5L X 15 LRF ON 15X10X 8 WHL 8K2104 SPRING SHANK COMPLETE W/BRG 8K7111 HUB HD812 W/ZERK 8 BOLT 8K2120 GANG ROD 2" DIA X 47" 8K7113 HUB CAP HD812 8K2140 GANG ROD 2" DIA X 57" 8K7117 BEARING LM2790 8K2140 GANG ROD 2" DIA X 77" 8K7120 SEAL 2-1/2"ID HD812 8K2150 GANG ROD 2" DIA X 87" 8K7122 WHEEL SITUD 5/8-18 UNF X 2.5" 8K2170 GANG ROD 2" DIA X 97" 8K7123 WHEEL BOLT NUT 5/8-18 UNF 8K2170 GANG ROD 2" DIA X 97" 8K7123 WHEEL BOLT NUT 5/8-18 UNF 8K3002 GANG WRENCH FOR DISK BLCK00- 8K7130 INNER RACE FOR HD812 LM3720 8K4000 SPOOL FULL DCTLE MCHNED 8K7132 OUTER RACE FOR HD812 LM2720 8K4010 SPOOL HALF SHORT DCTLE MCHNED 8K7150 AXLE HB12 X 11.5" 2"DIA DISK 8K44130 HOUSING BRG TOGGLE MT CAST 8K8000 FLAT BRCKT LIGHT 3/8X3.5-11.38" 8K4210 CLAMP GANG MOUNT W/PEG CA				
882102 BRG MT BRACKET COMPLETE W/BRG 8K7042 12.5L X 15 LRF ON 15X10X 8 WHL 8K2104 SPRING SHANK COMPLETE W/BRG 8K7111 HUB HD812 W/ZERK 8 BOLT 8K2120 GANG ROD 2" DIA X 47" 8K7113 HUB CAP HD812 8K2130 GANG ROD 2" DIA X 57" 8K7117 BEARING LM3780 8K2140 GANG ROD 2" DIA X 77" 8K7118 BEARING LM2790 8K2150 GANG ROD 2" DIA X 87" 8K7120 SEAL 2-12"ID HD812 8K2160 GANG ROD 2" DIA X 87" 8K7123 WHEEL STUD 5/8-18 UNF X 2.5" 8K2170 GANG ROD 2" DIA X 97" 8K7123 WHEEL STUD 5/8-18 UNF X 2.5" 8K4210 GANG WRENCH FOR DISK BLCK00-8K7133 INNER RACE FOR HD812 LM3720 8K4000 SPOOL FULL DCTLE MCHNED 8K7132 OUTER RACE FOR HD812 LM2720 8K4010 SPOOL HALF SHORT DCTLE MCHNED 8K7150 AXLE HB812 2-1/2"DIA X11-1/2" 8K4400 SPOOL HALF LONG DCTLE MCHNED 8K7150 AXLE HB812 X 11.5" 2"DIA JDISK 8K4130 HOUSING BRG TOGGLE MT CAST 8K8000 FLAT BRCKT LIGHT 0- 8K4210 CLAMP GANG MOUNT				
8K2104 SPRING SHANK COMPLETE W/BRG 8K7111 HUB CAP HD812 8K2120 GANG ROD 2" DIA X 47" 8K7113 HUB CAP HD812 8K2130 GANG ROD 2" DIA X 57" 8K7118 BEARING LM3780 8K2140 GANG ROD 2" DIA X 67" 8K7118 BEARING LM2790 8K2150 GANG ROD 2" DIA X 77" 8K7120 SEAL 2-12"ID HD812 8K2160 GANG ROD 2" DIA X 97" 8K7123 WHEEL BOLT NUT 5/8-18 UNF 8K3002 GANG ROD 2" DIA X 97" 8K7123 WHEEL BOLT NUT 5/8-18 UNF 8K4000 SPOOL FULL DCTLE MCHNED 8K7130 INNER RACE FOR HD812 LM3720 8K4010 SPOOL HALF SHORT DCTLE MCHNED 8K7150 AXLE HD812 2-1/2"DIA X11-1/2" 8K4020 SPOOL HALF LONG DCTLE MCHNED 8K7150 AXLE HB812 X 11.5" 2"DIA X11-1/2" 8K4200 CLAMP GANG MOUNT W/PEG CAST 8K8000 FLAT BRCKT LIGHT3/8X3.5-11.38" 8K4210 CLAMP GANG MOUNT CAST 8K8000 HUB THRCKT LIGHT 100- 8K4300 CLAMP GANG MOUNT CAST 8K8060 3 PIN WTHRPCK SHRD/TOWR 12"EXT 8K4410 <t< td=""><td></td><td></td><td></td><td></td></t<>				
8K2120 GANG ROD 2" DIA X 47" 8K7113 HUB CAP HD812 8K2130 GANG ROD 2" DIA X 57" 8K7117 BEARING LM3780 8K2140 GANG ROD 2" DIA X 67" 8K7118 BEARING LM2790 8K2150 GANG ROD 2" DIA X 77" 8K7120 SEAL 2-1/2"ID HD812 8K2160 GANG ROD 2" DIA X 87" 8K7122 WHEEL STUD 5/8-18 UNF X 2.5" 8K2170 GANG ROD 2" DIA X 97" 8K7123 WHEEL BOLT NUT 5/8-18 UNF 8K3002 GANG WRENCH FOR DISK BLCK00- 8K7130 INNER RACE FOR HD812 LM3720 8K4000 SPOOL FULL DCTLE MCHNED 8K7132 OUTER RACE FOR HD812 LM2720 8K4010 SPOOL HALF SHORT DCTLE MCHNED 8K7150 AXLE HD812 2-1/2"DIA X11-1/2" 8K4010 SPOOL HALF LONG DCTLE MCHNED 8K7150 AXLE HB812 X 11.5" 2"DIA X11-1/2" 8K4210 CLAMP GANG MOUNT WPEG CAST 8K8000 FLAT BRCKT LIGHT3/8X3.5-11.38" 8K4210 CLAMP GANG MOUNT CAST 8K8000 FLAT BRCKT LIGHT 10-3 8K4410 SPRING SHANK GANG MOUNT 8K8060 3PIN WTHRPCK SHRD/TOWR 12*EXT 8K4440 SPRING SHANK				
8K2130 GANG ROD 2" DIA X 57" 8K7117 BEARING LM3780 8K2140 GANG ROD 2" DIA X 67" 8K7118 BEARING LM2790 8K2150 GANG ROD 2" DIA X 77" 8K7120 SEAL 2-1/2"DI DB812 8K2160 GANG ROD 2" DIA X 87" 8K7122 WHEEL STUD 5/8-18 UNF X 2.5" 8K2170 GANG ROD 2" DIA X 97" 8K7123 WHEEL BOLT NUT 5/8-18 UNF X 2.5" 8K3002 GANG WENCH FOR DISK BLCK00- 8K7130 INNER RACE FOR HD812 LM3720 8K4000 SPOOL FULL DCTLE MCHNED 8K7150 AXLE HB12 2-1/2"DIA X11-1/2" 8K4010 SPOOL HALF SHORT DCTLE MCHNED 8K7150S AXLE HB12 X 11.5" 2"DIA DISK 8K4020 SPOOL HALF LONG DCTLE MCHNED 8K7150S AXLE HB12 X 11.5" 2"DIA DISK 8K4200 CLAMP GANG MOUNT W/PEG CAST 8K8010 FLAT BRCKT LIGHT 3/8X3.5-11.38" 8K4200 CLAMP GANG MOUNT CAST 8K8020 MOUNTING BRCKT LIGHT 00- 8K4300 SPRING SHANK GANG MOUNT 8K8067 DUST CAP FOR 7PIN CONNECT00- 8K4410 SCRAPER PLATE DISK PTD 8K8068 7PIN MAIN HARNSS W/DUSTCP SHRT 8K4440				
8K2140 GANG ROD 2" DIA X 67" 8K7118 BEARING LM2790 8K2150 GANG ROD 2" DIA X 77" 8K7120 SEAL 2-1/2"ID HD812 8K2160 GANG ROD 2" DIA X 87" 8K7123 WHEEL STUD 5/8-18 UNF 8K2170 GANG ROD 2" DIA X 97" 8K7123 WHEEL BOLT NUT 5/8-18 UNF 8K3002 GANG WRENCH FOR DISK BLCK00- 8K7130 INNER RACE FOR HD812 LM3720 8K4000 SPOOL FULL DCTLE MCHNED 8K7132 OUTER RACE FOR HD812 LM2720 8K4010 SPOOL HALF SHORT DCTLE MCHNED 8K7150 AXLE HD812 2-1/2"DIA X11-1/2" 8K4020 SPOOL HALF LONG DCTLE MCHNED 8K7150 AXLE HB812 X 11.5" 2"DIA X11-1/2" 8K4200 CLAMP GANG MOUNT WPEG CAST 8K8000 FLAT BRCKT LIGHT 3/8X3.5-11.38" 8K4210 CLAMP GANG MOUNT WPEG CAST 8K8010 TUBE LGHT BRCKT LIGHT 00- 8K4300 CLAMP GANG MOUNT CAST 8K8060 3 PIN WTHRPCK SHRD/TOWR 12"EXT 8K4400 SPRING SHANK GANG MOUNT 8K8066 3 PIN WTHRPCK SHRD/TOWR 12"EXT 8K4410 SCRAPER PLATE DISK PTD 8K8066 7PIN MAIN HARNSS W/DUSTCP SHRT <td< td=""><td></td><td></td><td></td><td></td></td<>				
8K2150 GANG ROD 2" DIA X 77" 8K7120 SEAL 2-1/2"ID HD812 8K2160 GANG ROD 2" DIA X 87" 8K7122 WHEEL STUD 5/8-18 UNF X 2.5" 8K2170 GANG ROD 2" DIA X 97" 8K7123 WHEEL BOLT NUT 5/8-18 UNF 8K3002 GANG WRENCH FOR DISK BLCK00- 8K7130 INNER RACE FOR HD812 LM2720 8K4000 SPOOL FULL DCTLE MCHNED 8K7132 OUTER RACE FOR HD812 LM2720 8K4010 SPOOL HALF SHORT DCTLE MCHNED 8K7150S AXLE HB812 2-1/2"DIA X11-1/2" 8K4020 SPOOL HALF LONG DCTLE MCHNED 8K7150S AXLE HB812 X 11.5" 2"DIA X11-1/2" 8K4210 HOUSING BRG TOGGLE MT CAST 8K8000 FLAT BRCKT LIGHT 3/8X3.5-11.38" 8K4220 CLAMP GANG MOUNT CAST 8K8010 TUBE LGHT BRCKT1.5SQ55.5"00- 8K4300 CLAMP GANG MOUNT CAST 8K8060 3 PIN WTHRPCK SHRD/TOWR 12"EXT 8K4410 SPRING SHANK GANG MOUNT 8K8060 3 PIN WTHRPCK SHRD/TOWR 12"EXT 8K4420 CLAMP 1/2 X 2 - 4.25" 8K8067 DUST CAP FOR 7PIN CONNECTIO- 8K4410 SPRING SHANK GANG MOUNT 8K8067 PIN MAIN H				
8K2160 GANG ROD 2" DIA X 87" 8K7122 WHEEL STUD 5/8-18 UNF X 2.5" 8K2170 GANG ROD 2" DIA X 97" 8K7123 WHEEL BOLT NUT 5/8-18 UNF 8K3002 GANG ROD 2" DIA X 97" 8K7130 INNER RACE FOR HD812 LM3720 8K4000 SPOOL FULL DCTLE MCHNED 8K7130 OUTER RACE FOR HD812 LM3720 8K4010 SPOOL HALF SHORT DCTLE MCHNED 8K7150 AXLE HD812 2-1/2"DIA X11-1/2" 8K4020 SPOOL HALF LONG DCTLE MCHNED 8K7150S AXLE HB12 X 11.5" 2"DIA.DISK 8K4130 HOUSING BRG TOGGLE MT CAST 8K8000 FLAT BRCKT LIGHT3/8X3.5-11.38" 8K4200 CLAMP GANG MOUNT WPEG CAST 8K8010 TUBE LIGHT BRCKT LIGHT 00-3 8K4210 CLAMP GANG MOUNT WPEG CAST 8K8020 MOUNTNG BRCKT LIGHT 00-3 8K44300 CLAMP GANG MOUNT CAST 8K8060 3P IN WTHRPCK SHRD/TOWR 12 EXT 8K4410 SPRING SHANK GANG MOUNT 8K8060 3P IN MAIN HARNSS W/DUSTCP SHRT 8K4420 CLAMP 1/2 X 2 - 4.25" 8K8060 7PIN MAIN HARNSS W/DUSTCP SHRT 8K4420 CLAMP 1/2 X 2 - 4.25" 8K8070 7PIN MAIN HARNSS W/DUSTCP				
8K2170 GANG ROD 2" DIA X 97" 8K7123 WHEEL BOLT NUT 5/8-18 UNF 8K3002 GANG WRENCH FOR DISK BLCK00- 8K7130 INNER RACE FOR HD812 LM3720 8K4000 SPOOL FULL DCTLE MCHNED 8K7132 OUTER RACE FOR HD812 LM2720 8K4010 SPOOL HALF SHORT DCTLE MCHNED 8K7150 AXLE HD812 2-1/2"DIA X11-1/2" 8K4020 SPOOL HALF LONG DCTLE MCHNED 8K7150S AXLE HB812 X 11.5" 2"DIA.DISK 8K42130 HOUSING BRG TOGGLE MT CAST 8K8000 FLAT BRCKT LIGHT3/8X3.5-11.38" 8K4200 CLAMP GANG MOUNT WIPEG CAST 8K8010 TUBE LGHT BRCKT LIGHT 00- 8K4300 CLAMP GANG MOUNT CAST 8K8000 TUBE LGHT BRCKT LIGHT 00- 8K4300 CLAMP GANG MOUNT CAST 8K8000 TUBE LGHT BRCKT LIGHT 00- 8K4410 SPRING SHANK GANG MOUNT 8K8060 3 PIN WTHRPCK SHRD/TOWN 12'EXT 8K4410 SCRAPER PLATE DISK PTD 8K8066 7PIN MAIN HARNSS W/DUSTCP SHRT 7R4410 SCRAPER NT JUB 2 2 - 4.25" 8K8060 7PIN MAIN HARNSS W/DUSTCP LONG 8K44410 ARM 5/8 X 2.5 - 15.375" HR1044 8K8070				
8K3002 GANG WRENCH FOR DISK BLCK00- 8K7130 INNER RACE FOR HD812 LM3720 8K4000 SPOOL FULL DCTLE MCHNED 8K7132 OUTER RACE FOR HD812 LM2720 8K4010 SPOOL HALF SHORT DCTLE MCHNED 8K7150 AXLE HD812 2-1/2"DIA X11-1/2" 8K4020 SPOOL HALF LONG DCTLE MCHNED 8K7150S AXLE HB12 X 11.5" 2"DIA X11-1/2" 8K4130 HOUSING BRG TOGGLE MT CAST 8K8000 FLAT BRCKT LIGHT3/8X3.5-11.38" 8K4200 CLAMP GANG MOUNT WPEG CAST 8K8010 TUBE LGHT BRCKT LIGHT 00- 8K4210 CLAMP GANG MOUNT CAST 8K8020 MOUNTNG BRCKT LIGHT 00- 8K4300 CLAMP SCRAPER MOUNT CAST 8K8060 3 PIN WTHRPCK SHRD/TOWR 12"EXT 8K4410 SPRING SHANK GANG MOUNT 8K8067 DUST CAP FOR 7PIN CONNECT00- 8K44410 SCRAPER PLATE DISK PTD 8K8068 7PIN MAIN HARNSS W/DUSTCP SHRT 8K4420 CLAMP 1/2 X 2 - 4.25" 8K8070 7PIN MAIN HARNSS W/DUSTCP LONG 8K44410 SCRAPER PLATE DISK PTD 8K8068 TPIN MAIN HARNSS W/DUSTCP LONG 8K44420 CLAMP 1/2 X 2 - 4.25" 8K8070 7PIN MAIN H				
8K4000 SPOOL FULL DCTLE MCHNED 8K7132 OUTER RACE FOR HD812 LM2720 8K4010 SPOOL HALF SHORT DCTLE MCHNED 8K7150 AXLE HD812 2-1/2"DIA X11-1/2" 8K4020 SPOOL HALF LONG DCTLE MCHNED 8K7150S AXLE HB812 X 11.5" 2"DIA AD15K 8K4130 HOUSING BRG TOGGLE MT CAST 8K8000 FLAT BRCKT LIGHT3/8X3.5-11.38" 8K4200 CLAMP GANG MOUNT W/PEG CAST 8K8010 TUBE LGHT BRCKT1.5SQ55.5"00- 8K4210 CLAMP GANG MOUNT CAST 8K8020 MOUNTNG BRCKT LIGHT 00- 8K4300 CLAMP SCRAPER MOUNT CAST 8K8060 3 PIN WTHRPCK SHRD/TOWR 12"EXT 8K4400 SPRING SHANK GANG MOUNT 8K8067 DUST CAP FOR 7PIN CONNECT00- 8K4410 SCRAPER PLATE DISK PTD 8K8068 7PIN MAIN HARNSS W/DUSTCP SHRT 8K4420 CLAMP 1/2 X 2 - 4.25" 8K8070 7PIN MAIN HARNSS W/DUSTCP LONG 8K4430 ARM 5/8 X 2.5 - 15.375" HR1044 8K8075 EXTENSION HRNSS NONDRAWBR00- 8K44448 ARM ADJ.DBL.SCRPR HR1044 99- 8K8088 LENS ONLY YELLOW GROTE LIGHTASY 8K4449 ADJ.DOUBLE SCRAPER BRCKT 99- 8K8090 LIGHT ASSMB				
8K4010 SPOOL HALF SHORT DCTLE MCHNED 8K7150 AXLE HD812 2-1/2"DIA X11-1/2" 8K4020 SPOOL HALF LONG DCTLE MCHNED 8K7150S AXLE H812 X 11.5" 2"DIA DISK 8K4130 HOUSING BRG TOGGLE MT CAST 8K8000 FLAT BRCKT LIGHT 3/8X3.5-11.38" 8K4200 CLAMP GANG MOUNT WPEG CAST 8K8010 TUBE LGHT BRCKT 1.5SQ55.5"00- 8K4210 CLAMP GANG MOUNT CAST 8K8020 MOUNTNG BRCKT LIGHT 00- 8K4300 CLAMP SCRAPER MOUNT CAST 8K8060 3 PIN WTHRPCK SHRD/TOWR 12"EXT 8K4400 SPRING SHANK GANG MOUNT 8K8067 DUST CAP FOR 7PIN CONNECT00- 8K4410 SCRAPER PLATE DISK PTD 8K8068 7PIN MAIN HARNSS W/DUSTCP SHRT 8K4420 CLAMP 1/2 X 2 - 4.25" 8K8070 7PIN MAIN HARNSS W/DUSTCP LONG 8K4430 ARM 5/8 X 2.5 - 15.375" HR1044 8K8075 EXTENSION HRNSS NONDRAWBR00- 8K4448 ARM ADJ.DBL.SCRPR HR1044 99- 8K8088 LENS ONLY YELLOW W/PIG00- 8K4450 BRACKET BAR MT 7K4110 7K4120 8K8090 LIGHT ASMBLY YELLOW W/PIG00- 8K4610 SCRAPER MT TUBE 2 SQ X 38" 8K800 BRCKT SMV ATTCH				
8K4020 SPOOL HALF LONG DCTLE MCHNED 8K7150S AXLE H812 X 11.5" 2"DIA.DISK 8K4130 HOUSING BRG TOGGLE MT CAST 8K8000 FLAT BRCKT LIGHT3/8X3.5-11.38" 8K4200 CLAMP GANG MOUNT W/PEG CAST 8K8010 TUBE LGHT BRCKT1.5SQ55.5"00- 8K4210 CLAMP GANG MOUNT CAST 8K8020 MOUNTNG BRCKT LIGHT 00- 8K4300 CLAMP SCRAPER MOUNT CAST 8K8060 3 PIN WTHRPCK SHRD/TOWR 12"EXT 8K4400 SPRING SHANK GANG MOUNT 8K8067 DUST CAP FOR 7PIN CONNECT00- 8K4410 SCRAPER PLATE DISK PTD 8K8068 7PIN MAIN HARNSS W/DUSTCP SHRT 8K4420 CLAMP 1/2 X 2 - 4.25" 8K8070 7PIN MAIN HARNSS W/DUSTCP LONG 8K44430 ARM 5/8 X 2.5 - 15.375" HR1044 8K8075 EXTENSION HRNSS NONDRAWBR00- 8K4448 ARM ADJ.DBL.SCRPR HR1044 99- 8K8088 LENS ONLY YELLOW GROTE LIGHTASY 8K4449 ADJ.DOUBLE SCRAPER BRCKT 99- 8K8090 LIGHT ASSMLY YELLOW W/PIG00- 8K4450 BRACKET BAR MT 7K4110 7K4120 8K8092 LENS ONLY RED GROTE LIGHT ASSY 8K4610 SCRAPER MT TUBE 2 SQ X 48" 8K8105 HARNESS TEE 6' 2WIRE WTHRP				
8K4130 HOUSING BRG TOGGLE MT CAST 8K8000 FLAT BRCKT LIGHT3/8X3.5-11.38" 8K4200 CLAMP GANG MOUNT W/PEG CAST 8K8010 TUBE LGHT BRCKT1.5SQ55.5"00- 8K4210 CLAMP GANG MOUNT CAST 8K8020 MOUNTNG BRCKT LIGHT 00- 8K4300 CLAMP SCRAPER MOUNT CAST 8K8060 3 PIN WTHRPCK SHRD/TOWR 12"EXT 8K4400 SPRING SHANK GANG MOUNT 8K8067 DUST CAP FOR 7PIN CONNECT00- 8K4410 SCRAPER PLATE DISK PTD 8K8068 7PIN MAIN HARNSS W/DUSTCP SHRT 8K4420 CLAMP 1/2 X 2 - 4.25" 8K8070 7PIN MAIN HARNSS W/DUSTCP LONG 8K4430 ARM 5/8 X 2.5 - 15.375" HR1044 8K8075 EXTENSION HRNSS NONDRAWBR00- 8K4448 ARM ADJ DBL SCRAPER BRCKT 99- 8K8098 LENS ONLY YELLOW GROTE LGHTASY 8K4449 ADJ DOUBLE SCRAPER BRCKT 99- 8K8090 LIGHT ASSMBLY YELLOW W/PIG00- 8K4610 SCRAPER MT TUBE 2 SQ X 38" 8K8094 LIGHT ASSY RED W/2WR TERM00- 8K4620 SCRAPER MT TUBE 2 SQ X 58" 8K8105 HARNESS TEE 26' 2WIRE WTHRPACK 8K4630 SCRAPER MT TUBE 2 SQ X 68" 8K86				
8K4200 CLAMP GANG MOUNT W/PEG CAST 8K8010 TUBE LGHT BRCKT1.5SQ55.5"00- 8K4210 CLAMP GANG MOUNT CAST 8K8020 MOUNTNG BRCKT LIGHT 00- 8K4300 CLAMP SCRAPER MOUNT CAST 8K8060 3 PIN WTHRPCK SHRD/TOWR 12"EXT 8K4400 SPRING SHANK GANG MOUNT 8K8067 DUST CAP FOR 7PIN CONNECTIOD- 8K4410 SCRAPER PLATE DISK PTD 8K8068 7PIN MAIN HARNSS W/DUSTCP SHRT 8K4420 CLAMP 1/2 X 2 - 4.25" 8K8070 7PIN MAIN HARNSS W/DUSTCP LONG 8K4430 ARM 5/8 X 2.5 - 15.375" HR 1044 8K8075 EXTENSION HRNSS NONDRAWBR00- 8K4448 ARM ADJ.DBL.SCRPR HR 1044 99- 8K8088 LENS ONLY YELLOW GROTE LGHTASY 8K4449 ADJ.DOUBLE SCRAPER BRCKT 99- 8K8090 LIGHT ASMBLY YELLOW W/PIG00- 8K4450 BRACKET BAR MT 7K4110 7K4120 8K8092 LENS ONLY RED GROTE LIGHT ASSY 8K4610 SCRAPER MT TUBE 2 SQ X 38" 8K8094 LIGHT ASSY RED W/2WR TERM00- 8K4620 SCRAPER MT TUBE 2 SQ X 48" 8K8105 HARNESS TEE 26' 2WIRE WTHRPACK 8K4630 SCRAPER MT TUBE 2 SQ X 58" 8K8600 SEAL KIT 4 X 36" CTD				
8K4210 CLAMP GANG MOUNT CAST 8K8020 MOUNTNG BRCKT LIGHT 00- 8K4300 CLAMP SCRAPER MOUNT CAST 8K8060 3 PIN WTHRPCK SHRD/TOWR 12'EXT 8K4400 SPRING SHANK GANG MOUNT 8K8067 DUST CAP FOR 7PIN CONNECT00- 8K4410 SCRAPER PLATE DISK PTD 8K8068 7PIN MAIN HARNSS W/DUSTCP SHRT 8K4420 CLAMP 1/2 X 2 - 4.25" 8K8070 7PIN MAIN HARNSS W/DUSTCP LONG 8K4430 ARM 5/8 X 2.5 - 15.375" HR1044 8K8075 EXTENSION HRNSS NONDRAWBR00- 8K4448 ARM ADJ.DBL.SCRPR HR1044 99- 8K8088 LENS ONLY YELLOW GROTE LGHTASY 8K4449 ADJ.DOUBLE SCRAPER BRCKT 99- 8K8090 LIGHT ASMBLY YELLOW W/PIG00- 8K4450 BRACKET BAR MT 7K4110 7K4120 8K8092 LENS ONLY RED GROTE LIGHT ASSY 8K4610 SCRAPER MT TUBE 2 SQ X 38" 8K8094 LIGHT ASSY RED W/2WR TERM00- 8K4620 SCRAPER MT TUBE 2 SQ X 58" 8K8200 BRCKT SMV ATTCH 4-8"FRAME98- 8K4640 SCRAPER MT TUBE 2 SQ X 68" 8K8660 SEAL KIT 4 X 36" CTD 8K4660 SCRAPER MT TUBE 2 SQ X 78" 8K9106				
8K4300 CLAMP SCRAPER MOUNT CAST 8K8060 3 PIN WTHRPCK SHRD/TOWR 12 EXT 8K4400 SPRING SHANK GANG MOUNT 8K8067 DUST CAP FOR 7PIN CONNECT00- 8K4410 SCRAPER PLATE DISK PTD 8K8068 7PIN MAIN HARNSS W/DUSTCP SHRT 8K4420 CLAMP 1/2 X 2 - 4.25" 8K8070 7PIN MAIN HARNSS W/DUSTCP LONG 8K4430 ARM 5/8 X 2.5 - 15.375" HR1044 8K8075 EXTENSION HRNSS NONDRAWBR00- 8K4448 ARM ADJ.DBL.SCRPR HR1044 99- 8K8088 LENS ONLY YELLOW GROTE LGHTASY 8K4449 ADJ.DOUBLE SCRAPER BRCKT 99- 8K8090 LIGHT ASMBLY YELLOW W/PIG00- 8K4450 BRACKET BAR MT 7K4110 7K4120 8K8092 LENS ONLY RED GROTE LIGHT ASSY 8K4610 SCRAPER MT TUBE 2 SQ X 38" 8K8094 LIGHT ASSY RED W/2WR TERM00- 8K4620 SCRAPER MT TUBE 2 SQ X 48" 8K8105 HARNESS TEE 26' 2WIRE WTHRPACK 8K4630 SCRAPER MT TUBE 2 SQ X 58" 8K8200 BRCKT SMV ATTCH 4-8"FRAME98- 8K4640 SCRAPER MT TUBE 2 SQ X 78" 8K8660 SEAL KIT 5 X 36" CTD 8K4660 SCRAPER MT TUBE 2 SQ X 78" 8K8660 SEAL KIT 5 X				
8K4400 SPRING SHANK GANG MOUNT 8K8067 DUST CAP FOR 7PIN CONNECT00- 8K4410 SCRAPER PLATE DISK PTD 8K8068 7PIN MAIN HARNSS W/DUSTCP SHRT 8K4420 CLAMP 1/2 X 2 - 4.25" 8K8070 7PIN MAIN HARNSS W/DUSTCP LONG 8K4430 ARM 5/8 X 2.5 - 15.375" HR1044 8K8075 EXTENSION HRNSS NONDRAWBR00- 8K4448 ARM ADJ.DBL.SCRPR HR1044 99- 8K8088 LENS ONLY YELLOW GROTE LGHTASY 8K4449 ADJ.DOUBLE SCRAPER BRCKT 99- 8K8090 LIGHT ASMBLY YELLOW W/PIG00- 8K4450 BRACKET BAR MT 7K4110 7K4120 8K8092 LENS ONLY RED GROTE LIGHT ASSY 8K4610 SCRAPER MT TUBE 2 SQ X 38" 8K8094 LIGHT ASSY RED W/2WR TERM00- 8K4620 SCRAPER MT TUBE 2 SQ X 48" 8K8105 HARNESS TEE 26' 2WIRE WTHRPACK 8K4630 SCRAPER MT TUBE 2 SQ X 58" 8K8200 BRCKT SMV ATTCH 4-8"FRAME98- 8K4640 SCRAPER MT TUBE 2 SQ X 88" 8K8660 SEAL KIT 5 X 36" CTD 8K4660 SCRAPER MT TUBE 2 SQ X 78" 8K8660 SEAL KIT 5 X 36" CTD 8K4670 SCRAPER MT TUBE 2 SQ X 98" 8K9106 PIN 1.25 X 4.375" HARDENED </td <td></td> <td></td> <td></td> <td></td>				
8K4410 SCRAPER PLATE DISK PTD 8K8068 7PIN MAIN HARNSS W/DUSTCP SHRT 8K4420 CLAMP 1/2 X 2 - 4.25" 8K8070 7PIN MAIN HARNSS W/DUSTCP LONG 8K4430 ARM 5/8 X 2.5 - 15.375" HR 1044 8K8075 EXTENSION HRNSS NONDRAWBR00- 8K4448 ARM ADJ.DBL.SCRPR HR 1044 99- 8K8088 LENS ONLY YELLOW GROTE LGHTASY 8K4449 ADJ.DOUBLE SCRAPER BRCKT 99- 8K8090 LIGHT ASMBLY YELLOW W/PIG00- 8K4450 BRACKET BAR MT 7K4110 7K4120 8K8092 LENS ONLY RED GROTE LIGHT ASSY 8K4610 SCRAPER MT TUBE 2 SQ X 38" 8K8094 LIGHT ASSY RED W/2WR TERM00- 8K4620 SCRAPER MT TUBE 2 SQ X 48" 8K8105 HARNESS TEE 26' 2WIRE WTHRPACK 8K4630 SCRAPER MT TUBE 2 SQ X 58" 8K8200 BRCKT SMV ATTCH 4-8"FRAME98- 8K4640 SCRAPER MT TUBE 2 SQ X 68" 8K8650 SEAL KIT 4 X 36" CTD 8K4660 SCRAPER MT TUBE 2 SQ X 78" 8K8660 SEAL KIT 5 X 36" CTD 8K4670 SCRAPER MT TUBE 2 SQ X 98" 8K9106 PIN 1.25 X 4.375" HARDENED 8K4690 MT TUBE ASSY 2SQ X 47" INSIDE 8K9176 STROKE CNTRL COLLAR 1/2" 2"ROD </td <td></td> <td></td> <td></td> <td></td>				
8K4420 CLAMP 1/2 X 2 - 4.25" 8K8070 7PIN MAIN HARNSS W/DUSTCP LONG 8K4430 ARM 5/8 X 2.5 - 15.375" HR1044 8K8075 EXTENSION HRNSS NONDRAWBR00- 8K4448 ARM ADJ.DBL.SCRPR HR1044 99- 8K8088 LENS ONLY YELLOW GROTE LGHTASY 8K4449 ADJ.DOUBLE SCRAPER BRCKT 99- 8K8090 LIGHT ASMBLY YELLOW W/PIG00- 8K4450 BRACKET BAR MT 7K4110 7K4120 8K8092 LENS ONLY RED GROTE LIGHT ASSY 8K4610 SCRAPER MT TUBE 2 SQ X 38" 8K8094 LIGHT ASSY RED W/2WR TERM00- 8K4620 SCRAPER MT TUBE 2 SQ X 48" 8K8105 HARNESS TEE 26' 2WIRE WTHRPACK 8K4630 SCRAPER MT TUBE 2 SQ X 58" 8K8200 BRCKT SMV ATTCH 4-8"FRAME98- 8K4640 SCRAPER MT TUBE 2 SQ X 68" 8K8650 SEAL KIT 4 X 36" CTD 8K4650 SCRAPER MT TUBE 2 SQ X 78" 8K8660 SEAL KIT 5 X 36" CTD 8K4660 SCRAPER MT TUBE 2 SQ X 88" 8K9106 PIN 1.25 X 4.375" HARDENED 8K4690 MT TUBE ASSY 2SQ X 47" INSIDE 8K9174 STROKE CNTRL COLLAR 1/2" 2"ROD 8K4692 MT TUBE ASSY 2SQ X 47" OUTSIDE 8K9178 STROKE CNTRL COLLAR 1-1/4"2"RD <td></td> <td></td> <td></td> <td></td>				
8K4430 ARM 5/8 X 2.5 - 15.375" HR1044 8K8075 EXTENSION HRNSS NONDRAWBR00- 8K4448 ARM ADJ.DBL.SCRPR HR1044 99- 8K8088 LENS ONLY YELLOW GROTE LGHTASY 8K4449 ADJ.DOUBLE SCRAPER BRCKT 99- 8K8090 LIGHT ASMBLY YELLOW W/PIG00- 8K4450 BRACKET BAR MT 7K4110 7K4120 8K8092 LENS ONLY RED GROTE LIGHT ASSY 8K4610 SCRAPER MT TUBE 2 SQ X 38" 8K8094 LIGHT ASSY RED W/2WR TERM00- 8K4620 SCRAPER MT TUBE 2 SQ X 48" 8K8105 HARNESS TEE 26' 2WIRE WTHRPACK 8K4630 SCRAPER MT TUBE 2 SQ X 58" 8K8200 BRCKT SMV ATTCH 4-8"FRAME98- 8K4640 SCRAPER MT TUBE 2 SQ X 68" 8K8650 SEAL KIT 4 X 36" CTD 8K4650 SCRAPER MT TUBE 2 SQ X 78" 8K8660 SEAL KIT 5 X 36" CTD 8K4660 SCRAPER MT TUBE 2 SQ X 88" 8K9106 PIN 1.25 X 4.375" HARDENED 8K4670 SCRAPER MT TUBE 2 SQ X 98" 8K9174 STROKE CNTRL COLLAR 1/2" 2"ROD 8K4692 MT TUBE ASSY 2SQ X 47" OUTSIDE 8K9178 STROKE CNTRL COLLAR 1-1/4" 2"ROD 8K4698 MT TUBE ASSY 2SQ X 67" OUTSIDE 8K9180 STROKE CNTRL COLLAR 1-1/4" 2"RD <td></td> <td></td> <td></td> <td></td>				
8K4448 ARM ADJ.DBL.SCRPR HR1044 99- 8K8088 LENS ONLY YELLOW GROTE LGHTASY 8K4449 ADJ.DOUBLE SCRAPER BRCKT 99- 8K8090 LIGHT ASMBLY YELLOW W/PIG00- 8K4450 BRACKET BAR MT 7K4110 7K4120 8K8092 LENS ONLY RED GROTE LIGHT ASSY 8K4610 SCRAPER MT TUBE 2 SQ X 38" 8K8094 LIGHT ASSY RED W/2WR TERM00- 8K4620 SCRAPER MT TUBE 2 SQ X 48" 8K8105 HARNESS TEE 26' 2WIRE WTHRPACK 8K4630 SCRAPER MT TUBE 2 SQ X 58" 8K8200 BRCKT SMV ATTCH 4-8"FRAME98- 8K4640 SCRAPER MT TUBE 2 SQ X 68" 8K8650 SEAL KIT 4 X 36" CTD 8K4650 SCRAPER MT TUBE 2 SQ X 78" 8K8660 SEAL KIT 5 X 36" CTD 8K4660 SCRAPER MT TUBE 2 SQ X 88" 8K9106 PIN 1.25 X 4.375" HARDENED 8K4670 SCRAPER MT TUBE 2 SQ X 98" 8K9174 STROKE CNTRL COLLAR 1/2" 2"ROD 8K4690 MT TUBE ASSY 2SQ X 47" INSIDE 8K9176 STROKE CNTRL COLLAR 3/4" 2"ROD 8K4692 MT TUBE ASSY 2SQ X 67" OUTSIDE 8K9180 STROKE CNTRL COLLAR 1-1/4"2"RD				
8K4449 ADJ.DOUBLE SCRAPER BRCKT 99- 8K8090 LIGHT ASMBLY YELLOW W/PIG00- 8K4450 BRACKET BAR MT 7K4110 7K4120 8K8092 LENS ONLY RED GROTE LIGHT ASSY 8K4610 SCRAPER MT TUBE 2 SQ X 38" 8K8094 LIGHT ASSY RED W/2WR TERM00- 8K4620 SCRAPER MT TUBE 2 SQ X 48" 8K8105 HARNESS TEE 26' 2WIRE WTHRPACK 8K4630 SCRAPER MT TUBE 2 SQ X 58" 8K8200 BRCKT SMV ATTCH 4-8"FRAME98- 8K4640 SCRAPER MT TUBE 2 SQ X 68" 8K8650 SEAL KIT 4 X 36" CTD 8K4650 SCRAPER MT TUBE 2 SQ X 78" 8K8660 SEAL KIT 5 X 36" CTD 8K4660 SCRAPER MT TUBE 2 SQ X 88" 8K9106 PIN 1.25 X 4.375" HARDENED 8K4670 SCRAPER MT TUBE 2 SQ X 98" 8K9174 STROKE CNTRL COLLAR 1/2" 2"ROD 8K4690 MT TUBE ASSY 2SQ X 47" INSIDE 8K9176 STROKE CNTRL COLLAR 3/4" 2"ROD 8K4692 MT TUBE ASSY 2SQ X 47" OUTSIDE 8K9178 STROKE CNTRL COLLAR 1-1/4"2"RD				
8K4450 BRACKET BAR MT 7K4110 7K4120 8K8092 LENS ONLY RED GROTE LIGHT ASSY 8K4610 SCRAPER MT TUBE 2 SQ X 38" 8K8094 LIGHT ASSY RED W/2WR TERM00- 8K4620 SCRAPER MT TUBE 2 SQ X 48" 8K8105 HARNESS TEE 26' 2WIRE WTHRPACK 8K4630 SCRAPER MT TUBE 2 SQ X 58" 8K8200 BRCKT SMV ATTCH 4-8"FRAME98- 8K4640 SCRAPER MT TUBE 2 SQ X 68" 8K8650 SEAL KIT 4 X 36" CTD 8K4650 SCRAPER MT TUBE 2 SQ X 78" 8K8660 SEAL KIT 5 X 36" CTD 8K4660 SCRAPER MT TUBE 2 SQ X 88" 8K9106 PIN 1.25 X 4.375" HARDENED 8K4670 SCRAPER MT TUBE 2 SQ X 98" 8K9174 STROKE CNTRL COLLAR 1/2" 2"ROD 8K4690 MT TUBE ASSY 2SQ X 47" INSIDE 8K9176 STROKE CNTRL COLLAR 3/4" 2"ROD 8K4692 MT TUBE ASSY 2SQ X 47" OUTSIDE 8K9178 STROKE CNTRL COLLAR 1" 2"ROD 8K4698 MT TUBE ASSY 2SQ X 67" OUTSIDE 8K9180 STROKE CNTRL COLLAR 1-1/4"2"RD				
8K4610 SCRAPER MT TUBE 2 SQ X 38" 8K8094 LIGHT ASSY RED W/2WR TERM00- 8K4620 SCRAPER MT TUBE 2 SQ X 48" 8K8105 HARNESS TEE 26' 2WIRE WTHRPACK 8K4630 SCRAPER MT TUBE 2 SQ X 58" 8K8200 BRCKT SMV ATTCH 4-8"FRAME98- 8K4640 SCRAPER MT TUBE 2 SQ X 68" 8K8650 SEAL KIT 4 X 36" CTD 8K4650 SCRAPER MT TUBE 2 SQ X 78" 8K8660 SEAL KIT 5 X 36" CTD 8K4660 SCRAPER MT TUBE 2 SQ X 88" 8K9106 PIN 1.25 X 4.375" HARDENED 8K4670 SCRAPER MT TUBE 2 SQ X 98" 8K9174 STROKE CNTRL COLLAR 1/2" 2"ROD 8K4690 MT TUBE ASSY 2SQ X 47" INSIDE 8K9176 STROKE CNTRL COLLAR 3/4" 2"ROD 8K4692 MT TUBE ASSY 2SQ X 47" OUTSIDE 8K9178 STROKE CNTRL COLLAR 1" 2"ROD 8K4698 MT TUBE ASSY 2SQ X 67" OUTSIDE 8K9180 STROKE CNTRL COLLAR 1-1/4"2"RD				
8K4620 SCRAPER MT TUBE 2 SQ X 48" 8K8105 HARNESS TEE 26' 2WIRE WTHRPACK 8K4630 SCRAPER MT TUBE 2 SQ X 58" 8K8200 BRCKT SMV ATTCH 4-8"FRAME98- 8K4640 SCRAPER MT TUBE 2 SQ X 68" 8K8650 SEAL KIT 4 X 36" CTD 8K4650 SCRAPER MT TUBE 2 SQ X 78" 8K8660 SEAL KIT 5 X 36" CTD 8K4660 SCRAPER MT TUBE 2 SQ X 88" 8K9106 PIN 1.25 X 4.375" HARDENED 8K4670 SCRAPER MT TUBE 2 SQ X 98" 8K9174 STROKE CNTRL COLLAR 1/2" 2"ROD 8K4690 MT TUBE ASSY 2SQ X 47" INSIDE 8K9176 STROKE CNTRL COLLAR 3/4" 2"ROD 8K4692 MT TUBE ASSY 2SQ X 47" OUTSIDE 8K9178 STROKE CNTRL COLLAR 1" 2"ROD 8K4698 MT TUBE ASSY 2SQ X 67" OUTSIDE 8K9180 STROKE CNTRL COLLAR 1-1/4"2"RD				
8K4630 SCRAPER MT TUBE 2 SQ X 58" 8K8200 BRCKT SMV ATTCH 4-8"FRAME98- 8K4640 SCRAPER MT TUBE 2 SQ X 68" 8K8650 SEAL KIT 4 X 36" CTD 8K4650 SCRAPER MT TUBE 2 SQ X 78" 8K8660 SEAL KIT 5 X 36" CTD 8K4660 SCRAPER MT TUBE 2 SQ X 88" 8K9106 PIN 1.25 X 4.375" HARDENED 8K4670 SCRAPER MT TUBE 2 SQ X 98" 8K9174 STROKE CNTRL COLLAR 1/2" 2"ROD 8K4690 MT TUBE ASSY 2SQ X 47" INSIDE 8K9176 STROKE CNTRL COLLAR 3/4" 2"ROD 8K4692 MT TUBE ASSY 2SQ X 47" OUTSIDE 8K9178 STROKE CNTRL COLLAR 1" 2"ROD 8K4698 MT TUBE ASSY 2SQ X 67" OUTSIDE 8K9180 STROKE CNTRL COLLAR 1-1/4"2"RD				
8K4640 SCRAPER MT TUBE 2 SQ X 68" 8K8650 SEAL KIT 4 X 36" CTD 8K4650 SCRAPER MT TUBE 2 SQ X 78" 8K8660 SEAL KIT 5 X 36" CTD 8K4660 SCRAPER MT TUBE 2 SQ X 88" 8K9106 PIN 1.25 X 4.375" HARDENED 8K4670 SCRAPER MT TUBE 2 SQ X 98" 8K9174 STROKE CNTRL COLLAR 1/2" 2"ROD 8K4690 MT TUBE ASSY 2SQ X 47" INSIDE 8K9176 STROKE CNTRL COLLAR 3/4" 2"ROD 8K4692 MT TUBE ASSY 2SQ X 47" OUTSIDE 8K9178 STROKE CNTRL COLLAR 1" 2"ROD 8K4698 MT TUBE ASSY 2SQ X 67" OUTSIDE 8K9180 STROKE CNTRL COLLAR 1-1/4"2"RD				
8K4650 SCRAPER MT TUBE 2 SQ X 78" 8K8660 SEAL KIT 5 X 36" CTD 8K4660 SCRAPER MT TUBE 2 SQ X 88" 8K9106 PIN 1.25 X 4.375" HARDENED 8K4670 SCRAPER MT TUBE 2 SQ X 98" 8K9174 STROKE CNTRL COLLAR 1/2" 2"ROD 8K4690 MT TUBE ASSY 2SQ X 47" INSIDE 8K9176 STROKE CNTRL COLLAR 3/4" 2"ROD 8K4692 MT TUBE ASSY 2SQ X 47" OUTSIDE 8K9178 STROKE CNTRL COLLAR 1" 2"ROD 8K4698 MT TUBE ASSY 2SQ X 67" OUTSIDE 8K9180 STROKE CNTRL COLLAR 1-1/4"2"RD				SEAL KIT 4 X 36" CTD
8K4660 SCRAPER MT TUBE 2 SQ X 88" 8K9106 PIN 1.25 X 4.375" HARDENED 8K4670 SCRAPER MT TUBE 2 SQ X 98" 8K9174 STROKE CNTRL COLLAR 1/2" 2"ROD 8K4690 MT TUBE ASSY 2SQ X 47" INSIDE 8K9176 STROKE CNTRL COLLAR 3/4" 2"ROD 8K4692 MT TUBE ASSY 2SQ X 47" OUTSIDE 8K9178 STROKE CNTRL COLLAR 1" 2"ROD 8K4698 MT TUBE ASSY 2SQ X 67" OUTSIDE 8K9180 STROKE CNTRL COLLAR 1-1/4"2"RD				
8K4670 SCRAPER MT TUBE 2 SQ X 98" 8K9174 STROKE CNTRL COLLAR 1/2" 2"ROD 8K4690 MT TUBE ASSY 2SQ X 47" INSIDE 8K9176 STROKE CNTRL COLLAR 3/4" 2"ROD 8K4692 MT TUBE ASSY 2SQ X 47" OUTSIDE 8K9178 STROKE CNTRL COLLAR 1" 2"ROD 8K4698 MT TUBE ASSY 2SQ X 67" OUTSIDE 8K9180 STROKE CNTRL COLLAR 1-1/4"2"RD				
8K4690 MT TUBE ASSY 2SQ X 47" INSIDE 8K9176 STROKE CNTRL COLLAR 3/4" 2"ROD 8K4692 MT TUBE ASSY 2SQ X 47" OUTSIDE 8K9178 STROKE CNTRL COLLAR 1" 2"ROD 8K4698 MT TUBE ASSY 2SQ X 67" OUTSIDE 8K9180 STROKE CNTRL COLLAR 1-1/4"2"RD				
8K4692 MT TUBE ASSY 2SQ X 47" OUTSIDE 8K9178 STROKE CNTRL COLLAR 1" 2"ROD 8K4698 MT TUBE ASSY 2SQ X 67" OUTSIDE 8K9180 STROKE CNTRL COLLAR 1-1/4"2"RD				
8K4698 MT TUBE ASSY 2SQ X 67" OUTSIDE 8K9180 STROKE CNTRL COLLAR 1-1/4"2"RD	8K4692		8K9178	STROKE CNTRL COLLAR 1" 2"ROD
8K4700 MT TUBE ASSY 2SQ X 67" 14 CTR 8K9190 TRANSPORT STOP 7.5" 2"ROD	8K4698		8K9180	STROKE CNTRL COLLAR 1-1/4"2"RD
	8K4700	MT TUBE ASSY 2SQ X 67" 14 CTR	8K9190	TRANSPORT STOP 7.5" 2"ROD

Stock #	Description	Stock #	Description
8K9220	ANGLE 6X6X1/2- 6.25"WGHT PCKGE	8S0315	U-BOLT 3/8 X 3 X 4-1/8" RD
8K9230	SUITCASE WEIGHT PNTD 1.25"X70#	8S0319	U-BOLT 3/8 X 3 X 4-1/8" SQ
8K9640	HYD CYL 4 X 36" W/3" STOP TUBE	8S0320	U-BOLT 3/8 X 3 X 5-1/8" SQ
8K9650	HYD CYL 5 X 36" W/3" STOP TUBE	8S0330	U-BOLT 1/2 X 3 X 4-1/4" SQ
8N3018	3/8X 18"HYD HOSE #6FJX3000PSI	8S0340	U-BOLT 1/2 X 4 X 5-1/4" SQ
8N3028	3/8X 28"HYD HOSE #6FJX3000PSI	8S0345	U-BOLT 1/2 X 5 X 6-1/4" SQ
8N3035	3/8X 35"HYD HOSE #6FJX3000PSI	8S0350	U-BOLT 1/2 X 2 X 7-1/2" SQ
8N3048	3/8X 48"HYD HOSE #6FJX3000PSI	8S0360	U-BOLT 5/8 X 6 X 4-1/2" SQ
8N3060	3/8X 60"HYD HOSE #6FJX3000PSI	8S1120	SLOW MOVING VEHICLE SIGN
8N3070	3/8X 70"HYD HOSE #6FJX3000PSI	8S1124	MOUNTING SOCKET SMV SIGN ZDI
8N3084	3/8X 84"HYD HOSE #6FJX3000PSI	8S1126	MNTNG SPADE W/HRDWRE SMV SIGN
8N3096	3/8X 96"HYD HOSE #6FJX3000PSI	8S2990	HYD HOSE CLAMP-LARGE-NYLON
8N3124	3/8X 124"HYD HOSE #6FJX3000PSI	8T0100	SPRG BASE WSHR SQ HOLED 97-
8N3136	3/8X 136"HYD HOSE #6FJX3000PSI	8T0400	FC 7T0400 W/ 1-33/64" HOL99-
8N3150	3/8X 150"HYD HOSE #6FJX3000PSI	8T0500	SHANK CHISEL EDGE-ON PTD96-
8N3156 8N3160	3/8X 156"HYD HOSE #6FJX3000PSI 3/8X 160"HYD HOSE #6FJX3000PSI	8T0600 8T1006	SPRING CHSL TRIP 700# PTD96- PLUNGER PIN W/HOLES RAM 98-
8N3180	3/8X 180° HYD HOSE #6FJX3000PSI	8T1008	HYDPLNGR REPAIR KIT HDRAM02-
8N3204	3/8X 204"HYD HOSE #6FJX3000PSI	8T1010	POPPET ASSY HD BLT-ON RAM02-
8N3216	3/8X 216"HYD HOSE #6FJX3000PSI	8T1015	HAIRPIN CLIP FOR PLUNGER PIN
8N3228	3/8X 228"HYD HOSE #6FJX3000PSI	8T1040	REPHASE CYL 4.0 X 10" 96-
8N3252	3/8X 252"HYD HOSE #6FJX3000PSI	8T1045	REPHASE CYL 4.5 X 10" 96-
8N3288	3/8X 288"HYD HOSE #6FJX3000PSI	8T1050	REPHASE CYL 5.0 X 10" 96-
8N3312	3/8X 312"HYD HOSE #6FJX3000PSI	8T1055	REPHASE CYL 5.5 X 10" 96-
8N3330	3/8X 330"HYD HOSE #6FJX3000PSI	8T1060	REPHASE CYL 6 X 10W/STRK CNTRL
8N3348	3/8X 348"HYD HOSE #6FJX3000PSI	8T1140	SEAL KIT 4.0 X 10"RAM 98-
8N3360	3/8X 360"HYD HOSE #6FJX3000PSI	8T1145	SEAL KIT 4.5 X 10"RAM 98-
8N3390	3/8X 390"HYD HOSE #6FJX3000PSI	8T1150	SEAL KIT 5.0 X 10"RAM 98-
8N3432	3/8X 432"HYD HOSE #6FJX3000PSI	8T1155	SEAL KIT 5.5 X 10"RAM 98-
8N3462	3/8X 462"HYD HOSE #6FJX3000PSI	8T1160	SEAL KIT 6.0 X 10"RAM 98-
8N3534	3/8X 534"HYD HOSE #6FJX3000PSI	8T2988	CLAMP 3/8" WIRING MTL/RUB BACK
8N3570	3/8X 570"HYD HOSE #6FJX3000PSI	8T2990	HYD HOSE CLAMP MTL/RUB BACK
8N3606	3/8X 606"HYD HOSE #6FJX3000PSI	8T3200	BOLT 1X11"W/6.5"THD Z GR596-
8N4016	1/2X 16"HYD HOSE#10FJX3000PSI	8T3300	PIVOT BOLT CHISEL TRIP ASSY.Z
8N4060	1/2X 60"HYD HOSE#10FJX3000PSI 1/2X 114"HYD HOSE#10FJX3000PSI	8T3620	PIN 1-1/2 X 12-1/2" HRDND&ZINC PIN 1-1/2 X 19" HARDENED
8N4114 8N4120	1/2X 114 H 1 D HOSE#10FJX3000FSI 1/2X 120"HYD HOSE#10FJX3000PSI	8T3640 8T4132	WLKNG TNDM 7.5"C-C 2" ID 98-
8N4138	1/2X 138"HYD HOSE#10FJX3000FSI	8T5000	HOLDER SPRING TRIP ASSY.96-
8N4198	1/2X 198"HYD HOSE#10FJX3000PSI	8T5020	PIPE SPRING STOP TRIP 96-
8N4216	1/2X 216"HYD HOSE#10FJX3000PSI	8T5050	HOLDER SHANK TRIP ASSY.96-
8N4228	1/2X 228"HYD HOSE#10FJX3000PSI	8T5150	BRACKET MNTNG TRIP ASSY.96-
8N4546	1/2X 546"HYD HOSE#10FJX3000PSI	8T5150C	PNTDCAST MNT BRCKT CHTRIP02-
8N4624	1/2X 624"HYD HOSE#10FJX3000PSI	8T5200	CAP SWIVEL TRIPASSY.96-
8N6060	3/4X 60"HYD HOSE#10FJX3000PSI	8T5345	SPLITSTEELBUSH2"ODX1.5"IDX1.5"
8N6400	3/4X 400"HYD HOSE#10FJX3000PSI	8W1200	U-BOLT 1/2 X 2 X 3-1/4" SQ
8N6570	3/4X 570"HYD HOSE#10FJX3000PSI	8W1204	U-BOLT 1/2 X 3 X 3" SQ
8N6588	3/4X 588"HYD HOSE#10FJX3000PSI	8X0000	BOLT 1/4-20X3/4"FULLTHDGR5 ZDI
8R6808	SPLTSTEELBSH1.25"ODX1"IDX.75"	8X0000B	BOLT 1/4-20NC X 1" GR5 ZDI
8R6901	AXLE H614 STR 2"CR X 9.5" RCVR	8X0001	BOLT 3/8-16NC X 3/4" GR5 ZDI
8R6911	HUB H614 W/ZERK 6 BOLT	8X0001B	BOLT 3/8-24NF X 3/4" GR5 ZDI
8R6913 8R6914	HUB CAP H614 WHEEL BOLT 9/16"-18 UNF	8X0002 8X0003	BOLT 3/8-16NC X 1" GR5 ZDI BOLT 1/4-20NC X 4-1/2" GR5 ZDI
8R6917	BEARING LM603049	8X0003	BOLT 3/8-16NC X 1-1/4" GR5 ZDI
8R6922	SEAL ASSY GBGI H614 HUB 00-	8X0004 8X0005	BOLT 1/4-20NC X 3-3/4" GR5 ZDI
8R6923	SEAL ONLY GBGI H614 HUB 00-	8X0005B	BOLT 1/4-20NC X 4" GR5 ZDI
8R6924	COUNTRFACE GBGI H614 HUB 00-	8X0005D	BOLT 1/4-20NC X 5" GR5ZDI
8R6925	INNER RACE FOR H614 LM603011	8X0006	BOLT 3/8-16NC X 2-1/2" GR5 ZDI
8R6927	SEAL SUPPORT GBGI FOR 614 AXLE	8X0007	BOLT 3/8-16NC X 1-1/2" GR5 ZDI
8S0250	U-BOLT 1/4 X 1 X 1-3/4" RD	8X0007B	BOLT 3/8-16NC X 1-3/4" GR5 ZDI
8S0280	U-BOLT 5/16 X 2 X 2-3/4 RD	8X0008	BOLT 3/8-16NC X 2" GR5 ZDI
8S0282	U-BOLT 5/16 X 2 X 2-3/4"	8X0008B	BOLT 3/8-16X 2"FULLTHD GR5 PLN
8S0290	U-BOLT 3/8 X 2-1/4 X 3-1/8" RD	8X0009	BOLT 1/4-20NC X 2" GR5 ZDI
8S0295	U-BOLT 3/8 2-5/8 X 4-1/4" RD	8X0010	BOLT 1/4-20NC X 1-1/4" GR5 ZDI
8S0300	U-BOLT 3/8 X 2 X 4" SQ	8X0011	SCREW RD HD SLOT1/4-20X1.5"ZDI
8S0310	U-BOLT 3/8 X 4 X 4" SQ	8X0012	BOLT 1/4-20NC X 3-1/2" GR5 ZDI

Stock #	Description	Stock #	Description
8X0013	BOLT 1/4-20NC X 2-1/2" GR5 ZDI	8X0092	BOLT 5/8-11NC X 2-3/4" GR5 ZDI
8X0013F	SCREW FLATHEAD 1/4-20 X 3" ZDI	8X0093	BOLT 5/8-11NC X 2" GR5 ZDI
8X0014	BOLT 1/4-20NC X 3" GR5 ZDI	8X0094	BOLT 5/8-11NC X 4-1/2" GR5 ZDI
8X0015	BOLT 3/8-16NC X 3-3/4" GR5 ZDI	8X0095	BOLT 5/8-11NC X 5" GR5 ZDI
8X0016	BOLT 3/8-16NC X 3" GR5 ZDI	8X0096	BOLT 5/8-11NC X 4" GR5 ZDI
8X0017	BOLT 3/8-16NC X 5" GR5 ZDI	8X0097	BOLT 5/8-11NC X 5-1/2" GR5 ZDI
8X0018	BOLT 3/8-16NC X 4" GR5 ZDI	8X0098	BOLT 5/8-11X 3.5"FULLTHDGR5ZDI
8X0019	BOLT 3/8-16NC X 4-1/2" GR5 ZDI	8X0099	BOLT5/8-11X6.75"W/3.5THDGR5ZDI
8X0020	BOLT 3/8-16X3.5"FULLTHDGR5 ZDI	8X0100	BOLT 5/8-11NC X 7" GR5 ZDI
8X0021	BOLT 5/16-18NC X 3/4" GR5 ZDI	8X0101	BOLT 5/8-11NC X 8" GR5 ZDI
8X0021A	BOLT 5/16-18NC X 1" GR5 ZDI	8X0102	BOLT 5/8-11NC X 9" GR5 ZDI
8X0021B	BOLT 5/16-18NC X 1-1/4"GR5 ZDI	8X0103	BOLT 5/8-11NC X 7-1/2" GR5 ZDI
8X0022	SCKT CAP 5/16-18 X 1" GR5ZDI	8X0104	BOLT 5/8-11X6.5"FULLTHD GR5ZDI
8X0023	BOLT 5/16-18NC X 2" GR5 ZDI	8X0105	BOLT 5/8-11NC X 6-1/2" GR5 ZDI
8X0024	BOLT 5/16-18NC X 4-1/2"GR5 ZDI	8X0106	BOLT 3/4X2.75"W/1.38THD GR8ZDI
8X0026	BOLT 5/16-18NC X 2-3/4"GR5 ZDI	8X0107	BOLT 3/4-10NC X 2" GR5 ZDI
8X0027	BOLT 5/16-18NC X 4" GR5 ZDI	8X0110	BOLT 3/4-10NC X 1-1/4" GR5 ZDI
8X0028	SCKT CAP 3/8-16NC X 2" GR8 PLN	8X0111	BOLT 3/4-10NC X 2-1/2" GR5 ZDI
8X0029	BOLT 5/16-18NC X 3-1/2"GR5 ZDI	8X0112	BOLT 3/4-10NC X 2-1/4" GR5 ZDI
8X0030	BOLT 5/16-18NC X 5" GR5 ZDI	8X0113	BOLT 3/4-10NC X 5" GR5 ZDI
8X0031	BOLT 7/16-14NC X 1" GR5 ZDI	8X0114	BOLT 3/4-10NC X 3" GR5 ZDI
8X0033	BOLT 7/16X1.25 5/8"THD GR5 ZDI	8X0115	BOLT 3/4-10NC X 3-1/2" GR5 ZDI
8X0034	BOLT 7/16X1.75 W/1"THD GR5 ZDI	8X0115A	BOLT 3/4X10-3.5"FULLTHD GR5ZDI
8X0035	BOLT 7/16-14NC X 1-1/2"GR5 ZDI	8X0115B	BOLT 3/4-10NC X 3-1/2" GR8 ZDI
8X0036	BOLT 7/16-14NC X 2" GR5 ZDI	8X0116	BOLT 3/4-10NC X 6" GR5 ZDI
8X0037	PLOW BOLT 1/2-13NC X 2"GR5 ZDI	8X0117	BOLT 3/4-10NC X 7" GR5 ZDI
8X0038	BOLT 7/16-14NC X 2-1/2"GR5 ZDI	8X0118	BOLT 3/4-10NC X 4" GR5 ZDI
8X0041 8X0044	BOLT 7/16-14NC X 3" GR5 ZDI BOLT 7/16-14NC X 3-1/2"GR5 ZDI	8X0118A 8X0119	BOLT 3/4-10NC X 4-1/4" GR5 ZDI
8X0044 8X0045	BOLT 7/16-14NC X 4-1/2"GR5 ZDI	8X0119 8X0120	BOLT 3/4-10NC X 7-1/2" GR5 ZDI BOLT 3/4-10NC X 9" GR5 ZDI
8X0045	BOLT 7/16-14NC X 7-1/4"GR5 ZDI	8X0120 8X0121	BOLT 3/4-10NC X 9 GR3 ZDI BOLT 3/4-10NC X 6-1/2" GR5 ZDI
8X0040	BOLT 7/16-14NC X 7-1/4 GR5 ZDI	8X0121	BOLT 3/4-10NC X 0-1/2 GR5 ZDI BOLT 3/4-10NC X 4-1/2" GR5 ZDI
8X0047	CRG 7/16-14NC X 3-1/2" GR5 ZDI	8X0123	BOLT 3/4-10NC X 5-1/2" GR5 ZDI
8X0049	CRG 7/16-14NC X 4" GR5 ZDI	8X0125	BOLT 3/4-10NC X 10" GR5 ZDI
8X0060	BOLT 1/2-13NC X 1" GR5 ZDI	8X0126	BOLT 3/4-10NC X 8" GR5 ZDI
8X0061	BOLT 1/2-13NC X 1-1/4" GR5 ZDI	8X0130	BOLT 7/8-9NC X 2" GR5 ZDI
8X0062	BOLT 1/2-13NC X 2" GR5 ZDI	8X0132	BOLT 7/8-9NC X 2-1/2" GR5 ZDI
8X0063	BOLT 1/2-13NC X 1-1/2" GR5 ZDI	8X0133	BOLT 7/8-9NC X 3" GR5 ZDI
8X0064	CRG 1/2-13NC X 1-1/2" GR5 ZDI	8X0135	BOLT 7/8-9NC X 7-1/2" GR5 ZDI
8X0065	CRG 1/2-13NC X 2" GR5 ZDI	8X0136	BOLT 7/8-9NC X 9" GR5 ZDI
8X0066	BOLT 1/2-13NC X 1-3/4" GR5 ZDI	8X0137	BOLT 1-8NC X 4-1/2" GR5 ZDI
8X0066S	SCKT CAP 1/2-13 X 1.75"GR8 PLN	8X0138	BOLT 1-8NC X 5-1/2" GR5 ZDI
8X0067	BOLT 1/2-13NC X 2-1/4" GR5 ZDI	8X0139	BOLT 1-8NC X 3" GR5 ZDI
8X0068	BOLT 1/2-13NC X 2-1/2" GR5 ZDI	8X0140	BOLT 1-8NCX7" W/1.5"THD GR5ZDI
8X0069	BOLT 1/2-13NC X 3" GR5 ZDI	8X0141	BOLT 1-8NC X 7-1/2" GR5 ZDI
8X0070	BOLT 1/2-13NC X 3-1/4" GR5 ZDI	8X0142	BOLT 1-8NC X 2-1/2" GR5 ZDI
8X0071	BOLT 1/2-13X 3"SHOULDR GR2 ZDI	8X0143	BOLT 1-8NC X 5" GR5 ZDI
8X0072	BOLT 1/2-13NC X 3-3/4" GR5 ZDI	8X0144	BOLT 1-8NC X 9-1/2" GR5 ZDI
8X0073	BOLT 1/2-13NC X 5" GR5 ZDI	8X0145	BOLT 1-8NC X 10-1/2" GR5ZDI
8X0074	BOLT 1/2-13NC X 4-1/2" GR5 ZDI	8X0149	BOLT 1-8NC X 18" GR5ZDI
8X0075 8X0076	BOLT 1/2-13NC X 6" GR5 ZDI BOLT 1/2-13NC X 5-1/2" GR5 ZDI	8X0201 8X0202	NUT HEX 3/8"-16NC GR2 ZDI
			NUT NY-LOCK 3/8"-16NC GR2 ZDI NUT SER FLANGE3/8"-16NC GR2ZDI
8X0077 8X0078	BOLT 1/2-13NC X 7-1/2" GR5 ZDI BOLT 1/2-13X3.5"SHOULDR GR2ZDI	8X0203 8X0204	NUT HEX 3/8"-16NC GR2 GALV
8X0078	BOLT 1/2-13AS.3 SHOULDR GRZZDI BOLT 1/2-13NC X 10" GR5 ZDI	8X0204 8X0205	NUT HEX 3/8 -10NC GR2 GALV NUT HEX 10-24 ZDI
8X0079 8X0080	BOLT 1/2-13NC X 10 GR3 ZDI BOLT 1/2-13NC X 11" GR5 ZDI	8X0203 8X0210	NUT HEX 10-24 ZDI NUT HEX 5/16"-18NC GR2 ZDI
8X0080	BOLT 1/2-13NC X 7" GR5 ZDI BOLT 1/2-13NC X 7" GR5 ZDI	8X0210	NUT SER FLANG5/16"-18NC GR2ZDI
8X0081	BOLT 1/2-13NC X 6-1/2" GR5 ZDI	8X0211	NUT NY-LOCK 5/16"-18NC GR2 ZDI
8X0083	BOLT 1/2-13NC X 8" GR5 ZDI	8X0212	NUT 5/16"-18NCX3/8"-24NFGR2ZDI
8X0084	BOLT 1/2-13NC X 9" GR5 ZDI	8X0218	NUT SQ 1/4"-20NC GR2 SS
8X0085	BOLT 5/8-11NC X 1" GR5 ZDI	8X0219	NUT HEX 1/4"-20NC LEFT GR2 ZDI
8X0086	BOLT 5/8-11NC X 1-1/4" GR5 ZDI	8X0220	NUT HEX 1/4"-20NC GR2 ZDI
8X0087	BOLT 5/8-11NC X 1-1/2" GR5 ZDI	8X0221	NUT NY-LOCK 1/4"-20NC GR2 SS
8X0090	BOLT 5/8-11NC X 2-1/4" GR5 ZDI	8X0222	NUT NY-LOCK 1/4"-20NC GR2 ZDI
8X0091	BOLT 5/8-11NC X 1-3/4" GR5 ZDI	8X0223	NUT SER FLANG 1/4"-20NC GR2ZDI

SX00324 NUT HEX 7/16"-14NC GRZ ZDI SX00326 WASHER FLAT 3/4 (31)-GIDPLN	Stock #	Description	Stock #	Description
SX00240 NUT HEX 12"-13NC GR2 ZDI SX00326 WASHER FLAT 1-1/8 (1.25" ID)PLN	8X0232	NUT HEX 7/16"-14NC GR2 ZDI	8X0324	WASHER FLAT 5/8 (11/16" ID)ZDI
SX00422 NUT INY-LOCK 1/2"-13NC GR2 ZDI	8X0234	NUT NY-LOCK 7/16"-14NC GR2 ZDI	8X0325	WASHER FLAT 3/4 (13/16"ID) PLN
SX0246 NUT HEX 9716"-12NC GR2 ZDI SX0329 WASHER FLAT 576"(38" ID) ZDI	8X0240	NUT HEX 1/2"-13NC GR2 ZDI	8X0326	WASHER FLAT 1-1/8 (1.25"ID)PLN
SX0250 NUT HEX 5/8"-1INC GR2 ZDI SX0330 WASHER 12.5 X 1/3/2" DZI	8X0242	NUT NY-LOCK 1/2"-13NC GR2 ZDI	8X0327	WASHER SAE FLAT 1-1/4" ZDI
SX0525 NUT HEX SR*-IINC GR2 ZDI	8X0246	NUT HEX 9/16"-12NC GR2 ZDI	8X0329	WASHER FLAT 5/16"(3/8" ID) ZDI
SX0252 NUT HEX 58"-11NC GR2 PLN SX0332 WASHER FLAT 1/4 (516" ID) ZDI	8X0250	NUT HEX 5/8"-11NC GR2 ZDI	8X0330	
SX0253				
SX0253	8X0252	NUT HEX 5/8"-11NC GR2 PLN	8X0332	WASHER FLAT 1/4 (5/16" ID) ZDI
SX0255	8X0253	NUT NY-LOCK 5/8"-11NC GR2 ZDI	8X0362	
SX0255	8X0254	NUT SQ 5/8"-11NC GR2 PLN	8X0364	WASHER 3-1/2"ODX2-1/2"ID 14GA
SX0257 NUT HEX 34"-10NC GR2 PLN SX0368 WASHER 394 X-3 16" ID X 14GA				WASHER 3-1/16"OD X 2"ID
SX0258 NUT SQ 34"-10NC GR2 PLN SX0402 MASHER 3.94 X 3.016" DX 14GA		NUT HEX 3/4"-10NC GR2 PLN		WASHER SAE FLAT 1-1/2" PLN
SX0259 NUT JAM 3/4"-10NC GR2 ZDI SX0402 HAIR PIN CLIP 1/8 X 2-9/16"	8X0258	NUT SQ 3/4"-10NC GR2 PLN		WASHER 3.934 X 3.016"ID X 14GA
SX0260 NUT HEX 3/4"-10NC GR2 ZDI SX0414 COTTER PIN 3/16 X 1" ZDI				
SX0261 NUT NY-LOCK 3/4"-10NC GR2 PLN SX0415 COTTER PIN 3/16 X 1-1/2" ZDI				
SX0262 NUT TOP LOCK 3/4"-10NC GRZ PLN SX0415 COTTER PIN 3/16 X 1-1/2" ZDI				
8X0263 NUT TOP LOCK 3/4"-16NF GR2 ZDI 8X0418 COTTER PIN 5/16 X 2-1/2" ZDI 8X0264 BEVEL NUT CNTR LOCK3/4"-10 ZDI 8X0420 CLEVIS PIN 7/16 X 1-3/4" ZDI 8X0265 NUT CNTR LOCK3/4"-10NC GR2 ZDI 8X0421 CLEVIS PIN 1/2 X 2-1/4" ZDI 8X0266 NUT HEX 7/8"-9NC GR2 ZDI 8X0422 CLEVIS PIN 1/2 X 2-1/4" ZDI 8X0269 NUT JAM 7/8"-9NC GR2 ZDI 8X0428 CLEVIS PIN 1/2 X 5-1/4" ZDI 8X0277 NUT JAM 1"-8NC GR2 ZDI 8X0428 CLEVIS PIN 1/2 X 5-1/4" ZDI 8X0278 NUT JAM 1"-8NC GR2 ZDI 8X0440 CLEVIS PIN 1/2 X 5-1/4" ZDI 8X0279 NUT HEX 1"-8NC GR2 ZDI 8X0462 CLEVIS PIN 3/8 X 3" WHOLEZDI 8X0280 NUT HY-LOCK 1"-8NC GR2 ZDI 8X0590 SET SCRW SQ HD 1/4-20X1/2"ZDI 8X0281 NUT NY-LOCK 1"-8NC GR2 ZDI 8X0605 SET SCRW SQ HD 1/1-44X1" ZDI 8X0282 NUT HEX 1.5"-4NC GR2 ZDI 8X0606 SET SCRW SQ HD 7/16-14X1" ZDI 8X0283 NUT HX 1.5"-5NC GR2 ZDI 8X0610 SET SCRW SQ HD 7/16-14X1.5"ZDI 8X0284 NUT HX 1.5"-6NC GR2 ZDI 8X0610 SET SCRW SQ HD 7/16-14X1.5"ZDI				
SX0265 NUT CNTR LOCK3/4"-10/2DI SX0420 CLEVIS PIN 7/16 X 1-3/4" ZDI				
SX0265 NUT CNTR LOCK3/4"-10NC GR2 ZDI SX0421 CLEVIS PIN 1/2 X 2" PLN			8X0420	
SX0266 NUT HEX 7/8"-9NC GR2 ZDI SX0425 CLEVIS PIN 1/2 X 2-1/4" ZDI				
SX0268 NUT HEX 7/8"-9NC GR2 ZDI				
8X0269 NUT JAM 7/8"-9NC GR Z ZDI 8X0432 CLEVIS PIN 1/2 X 5-1/4" ZDI 8X0277 NUT JAM TOP LOCK 1"-8NC GR Z ZDI 8X0432 CLEVIS PIN 1/2 X 6" ZDI 8X0278 NUT JAM TOP LOCK 1"-8NC GR Z ZDI 8X0440 CLEVIS PIN 3/8 X 3" W/HOLEZDI 8X0279 NUT HEX 1"-8NC GR Z ZDI 8X0462 CLEVIS PIN 3/8 X 3" W/HOLEZDI 8X0280 NUT NY-LOCK 1"-8NC GR Z ZDI 8X0520 ROLL PIN 3/6 X 2" Z 8X0281 NUT TOP LOCK 1"-14NF GR Z ZDI 8X0605 SET SCRW SQ HD 7/16-14X1" ZDI 8X0282 NUT JAM 1.25"-7NC GR Z ZDI 8X0606 SET SCRW SQ HD 7/16-14X1." ZDI 8X0283 NUT HEX 1.25"-7NC GR Z ZDI 8X0610 SET SCRW SQ HD 7/16-14X1." ZDI 8X0284 NUT HEX 1.25"-7NC GR Z ZDI 8X0614 SET SCRW SQ HD 5/8-11 X 2" PLN 8X0285 NUT HY 1.25"-6NC GR Z ZDI 8X0618 SET SCRW SQ HD 5/8-11 X 3" PLN 8X0286 NUT JAM 1.5"-6NC GR Z ZDI 8X0618 SET SCRW SQ HD 5/8-11 X 3" PLN 8X0290 NUT HEX 1.5"-7NC GR Z ZDI 8X0618 SET SCRW SC T T/16-14X 1.5"PLN 8X0290 NUT HY HX SLOT 2"-4.5 GR2 PLN 8X0632 S				
SX0277 NUT JAM 1"-8NC GRZ ZDI SX0432 CLEVIS PIN 1/2 X 6" ZDI				
SX0278 NUT JAM TOP LOCK "-SNC GR2 ZDI SX0440 CLEVIS PIN 5/8 X 3-7/8" ZDI				
SX0279 NUT HEX I"-8NC GR2 PLN SX0462 CLEVIS PIN 3/8 X 3" W/HOLEZDI SX0280 NUT HEX I"-8NC GR2 ZDI SX0520 ROLL PIN 3/16 X 2" Z Z SX0281 NUT NY-LOCK I"-8NC GR2 ZDI SX0590 SET SCRW SQ HD 1/4-20X I/2"ZDI SX0282 NUT TOP LOCK I"-14NF GR2 ZDI SX0605 SET SCRW SQ HD 7/16-14X1." ZDI SX0283 NUT JAM 1.25"-7NC GR2 ZDI SX0606 SET SCRW SQ HD 7/16-14X1." ZDI SX0284 NUT HEX 1.25"-7NC GR2 ZDI SX0610 SET SCRW SQ HD 7/16-14X1." ZDI SX0285 NUT HEX 1.5"-6NC GR2 ZDI SX0610 SET SCRW SQ HD 5/8-11 X 2" PLN SX0286 NUT JAM 1.5"-6NC GR2 ZDI SX0614 SET SCRW SQ HD 5/8-11 X 2" PLN SX0286 NUT JAM 1.5"-6NC GR2 ZDI SX0630 SET SCRW SQ HD 5/8-11 X 2" PLN SX0286 NUT NY-LOCK 1.25"-7NC GR2 ZDI SX0630 SET SCRW SCKT HD 3/8-24X 1"PLN SX0292 NUT HEX SLOT 1.25"-7NC GR2 ZDI SX0632 SET SCRW SCKT HD 3/8-24X 1"PLN SX0292 NUT HEX SLOT 1.25"-7NC GR2 ZDI SX0632 SET SCRW SCKT 7/16-14X 1.5"PLN SX0300 LOCKWASHER 5/16 ZDI SX0721 ZERK 5/16-24 NF ZDI ZERK 5/16-24 NF ZDI SX0301 LOCKWASHER 5/8 ZDI SZ0070 "SUMMERS" SECT DECAL 1.25 X 6" SX0302 LOCKWASHER 7/16 ZDI SZ0075 TRNSPRT LCK WARNNG DCL TILLAGE SX0303 LOCKWASHER 5/8 ZDI SZ0075 "SUMMERS" DECAL 5 X 20" SX0304 LOCKWASHER 5/8 ZDI SZ0097 "SUMMERS" DECAL 5 X 20" SX0306 LOCKWASHER 5/8 ZDI SZ0097 "WARNING"HITCH DECAL 5 X 12.5" SX0308 LOCKWASHER 5/8 ZDI SZ0094 DIAMOND DISK DECAL 5 X 12.5" SX0308 LOCKWASHER 1/4 ZDI SZ0094 DIAMOND DISK DECAL 5 X 30" SX0311 LOCKWASHER 1/4 ZDI SZ0094 DIAMOND DISK DECAL 5 X 30" SX0312 WASHER FENDER 1/4X 1-1/4" SS SZ0340 REPHASING CYLINDERS DECAL SX0313 WASHER SPRING 2-1/20DX1-1/4"ID SZ0344 MING DANGER DECAL SX0315 WASHER FENDER 1/4X 1-1/4" SS SZ0340 REPHASING CYLINDERS DECAL SX0316 WASHER SPRING 2-1/20DX1-1/4"ID SZ0346 GREASE GANG BEARING DECAL SX0316 WASHER FLAT 3/4 ZDI SZ0346 GREASE GANG BEARING DECAL SX0316 WASHER FLAT 3/4 ZDI SZ03				
8X0280 NUT HEX I"-8NC GR2 ZDI 8X0520 ROLL PIN 3/16 X 2" Z 8X0281 NUT NY-LOCK I"-8NC GR2 ZDI 8X0590 SET SCRW SQ HD 1/4-20X1/2"ZDI 8X0282 NUT TOP LOCK I"-14NF GR2 ZDI 8X0606 SET SCRW SQ HD 7/16-14X1.5"ZDI 8X0283 NUT JAM 1.25"-7NC GR2 ZDI 8X0606 SET SCRW SQ HD 7/16-14X1.5"ZDI 8X0284 NUT HEX 1.5"-6NC GR2 ZDI 8X0610 SET SCRW SCKT 3/8-16X 5/16"PLN 8X0285 NUT HEX 1.5"-6NC GR2 ZDI 8X0618 SET SCRW SQ HD 5/8-11 X 2" PLN 8X0285 NUT JAM 1.5"-6NC GR2 ZDI 8X0618 SET SCRW SQ HD 5/8-11 X 2" PLN 8X0286 NUT JAM 1.5"-6NC GR2 ZDI 8X0630 SET SCRW SCKT 7/16-14X 1.5"PLN 8X0290 NUT HVY LOCK 1.25"-7NC GR2 ZDI 8X0630 SET SCRW SCKT 7/16-14X 1.5"PLN 8X0300 LOCKWASHER 5/16 ZDI 8X0640 SET SCRW SCKT 7/16-14X 1.5"PLN 8X0300 LOCKWASHER 5/8 ZDI 8X0640 SET SCRW SCKT 7/16-14X 1.5"PLN 8X0301 LOCKWASHER 5/8 ZDI 8X0640 SET SCRW SCKT 7/16-				
8X0281 NUT NY-LOCK 1"-8NC GR2 ZDI 8X0590 SET SCRW SQ HD 1/4-20X1/2"ZDI 8X0282 NUT TOP LOCK 1"-14NF GR2 ZDI 8X06065 SET SCRW SQ HD 7/16-14X1." ZDI 8X0283 NUT JAM 1.25".7NC GR2 ZDI 8X0606 SET SCRW SQ HD 7/16-14X1.5"ZDI 8X0284 NUT HEX 1.25"-7NC GR2 ZDI 8X0610 SET SCRW SQ HD 5/8-11 X 2" PLN 8X0285 NUT HEX 1.5"-6NC GR2 ZDI 8X0614 SET SCRW SQ HD 5/8-11 X 2" PLN 8X0286 NUT JAM 1.5"-6NC GR2 ZDI 8X0618 SET SCRW SQ HD 5/8-11 X 3" PLN 8X0288 NUT NY-LOCK 1.25"-7NC GR2 ZDI 8X0630 SET SCRW SCKT HD 3/8-24X 1"PLN 8X0290 NUT HEX SLOT 1.25"-7NC GR2 ZDI 8X0632 SET SCRW SCKT 7/16-14X 1.5"PLN 8X0292 NUT HVY HX SLOT 2"-4,5 GR2 PLN 8X0640 SET SCRW SQ HD 1/2-13X 1.5"PLN 8X0300 LOCKWASHER 3/8 ZDI 8X00721 ZERK 5/16-24 NF ZDI 8X0301 LOCKWASHER 3/8 ZDI 8Z0070 "SUMMERS" SECT DECAL 1.25 X 6" 8X0302 LOCKWASHER 1/6 ZDI 8Z0075 TRNSPRT LCK WARNING DCL TILLAGE 8X0303 LOCKWASHER 1/6 ZDI				
8X0282 NUT TOP LOCK 1"-14NF GR2 ZDI 8X0605 SET SCRW SQ HD 7/16-14X1.5" ZDI 8X0283 NUT JAM 1.25"-7NC GR2 ZDI 8X0606 SET SCRW SQ HD 7/16-14X1.5" ZDI 8X0284 NUT HEX 1.25"-7NC GR2 ZDI 8X0610 SET SCRW SCKT 3/8-16X 5/16" PLN 8X0285 NUT HEX 1.5"-6NC GR2 ZDI 8X0614 SET SCRW SQ HD 5/8-11 X 2" PLN 8X0286 NUT JAM 1.5"-6NC GR2 ZDI 8X0630 SET SCRW SQ HD 5/8-11 X 3" PLN 8X0288 NUT NY-LOCK 1.25"-7NC GR2 ZDI 8X0630 SET SCRW SCKT HD 3/8-24X 1"PLN 8X0290 NUT HEX SLOT 1.25"-7NC GR2 ZDI 8X0632 SET SCRW SCKT 7/16-14X 1.5"PLN 8X0300 LOCKWASHER 5/16 ZDI 8X0632 SET SCRW SQ HD 1/2-13X 1.5"PLN 8X0300 LOCKWASHER 5/16 ZDI 8X0721 ZERK 5/16-24 NF ZDI 8X0301 LOCKWASHER 3/8 ZDI 8Z0070 "SUMMERS" SECT DECAL 1.25 X 6" 8X0302 LOCKWASHER 7/16 ZDI 8Z0079 "SUMMERS" SECT DECAL 1.25 X 6" 8X0303 LOCKWASHER 1/2 ZDI 8Z0079 "WARNING"HITCH DECAL 5 X 12.5"				
8X0283 NUT JAM 1.25"-7NC GR2 ZDI 8X0606 SET SCRW SQ HD 7/16-14X1.5"ZDI 8X0284 NUT HEX 1.25"-7NC GR2 ZDI 8X0610 SET SCRW SCKT 3/8-16X 5/16"PLN 8X0285 NUT HEX 1.5"-6NC GR2 ZDI 8X0614 SET SCRW SQ HD 5/8-11 X 2" PLN 8X0286 NUT JAM 1.5"-6NC GR2 ZDI 8X0618 SET SCRW SQ HD 5/8-11 X 2" PLN 8X0298 NUT NY-LOCK 1.25"-7NC GR2 ZDI 8X0630 SET SCRW SQ HD 5/8-11 X 1"PLN 8X0299 NUT HEX SLOT 1.25"-7NC GR2 ZDI 8X0632 SET SCRW SCKT HD 3/8-24X 1"PLN 8X0300 LOCKWASHER 5/16 ZDI 8X0632 SET SCRW SCKT HD 2/1-3X 1.5"PLN 8X0300 LOCKWASHER 5/16 ZDI 8X0721 ZERK 5/16-24 NF ZDI 8X0301 LOCKWASHER 3/8 ZDI 8Z0070 "SUMMERS" SECT DECAL 1.25 X 6" 8X0302 LOCKWASHER 1/2 ZDI 8Z0075 TRNSPRT LCK WARNNG DCL TILLAGE 8X0303 LOCKWASHER 1/2 ZDI 8Z0075 "WARNING"HITCH DECAL 5 X20" 8X0304 LOCKWASHER 1/2 ZDI 8Z0075 "WARNING"HITCH DECAL 5 X12.5"				
8X0284 NUT HEX 1.25"-7NC GR2 ZDI 8X0610 SET SCRW SCKT 3/8-16X 5/16"PLN 8X0285 NUT HEX 1.5"-6NC GR2 ZDI 8X0614 SET SCRW SQ HD 5/8-11 X 2" PLN 8X0286 NUT JAM 1.5"-6NC GR2 ZDI 8X0618 SET SCRW SQ HD 5/8-11 X 3" PLN 8X0288 NUT NY-LOCK 1.25"-7NC GR2 ZDI 8X0630 SET SCRW SCKT HD 3/8-24X 1"PLN 8X0290 NUT HEX SLOT 1.25"-7NC GR2 ZDI 8X0632 SET SCRW SCKT 7/16-14X 1.5"PLN 8X0302 NUT HVY HX SLOT 2"-4.5 GR2 PLN 8X0640 SET SCRW SQ HD 1/2-13X 1.5"PLN 8X0300 LOCKWASHER 5/16 ZDI 8X0721 ZERK 5/16-24 NF ZDI 8X0301 LOCKWASHER 3/8 ZDI 8Z0070 "SUMMERS" SECT DECAL 1.25 X 6" 8X0302 LOCKWASHER 7/16 ZDI 8Z0075 TRNSPRT LCK WARNING DCL TILLAGE 8X0303 LOCKWASHER 1/2 ZDI 8Z0079 "SUMMERS" DECAL 5X20" 8X0304 LOCKWASHER 3/4 ZDI 8Z0087 "WARNING"HITCH POINT2.5X7-1/2" 8X0306 LOCKWASHER 7/8 ZDI 8Z0087 "WARNING"HITCH DECAL 5 X12.5" 8X030				
8X0285 NUT HEX 1.5"-6NC GR2 ZDI 8X0614 SET SCRW SQ HD 5/8-11 X 2" PLN 8X0286 NUT JAM 1.5"-6NC GR2 ZDI 8X0618 SET SCRW SQ HD 5/8-11 X 2" PLN 8X0288 NUT NY-LOCK 1.25"-7NC GR2 ZDI 8X0630 SET SCRW SCKT HD 3/8-24X 1"PLN 8X0290 NUT HEX SLOT 1.25"-7NC GR2 ZDI 8X0632 SET SCRW SCKT 7/16-14X 1.5"PLN 8X0292 NUT HVY HX SLOT 2"-4.5 GR2 PLN 8X0640 SET SCRW SQ HD 1/2-13X 1.5"PLN 8X0300 LOCKWASHER 5/16 ZDI 8X0721 ZERK 5/16-24 NF ZDI 8X0301 LOCKWASHER 7/16 ZDI 8Z0070 "SUMMERS" SECT DECAL 1.25 X 6" 8X0302 LOCKWASHER 7/16 ZDI 8Z0075 TRNSPRT LCK WARNNG DCL TILLAGE 8X0303 LOCKWASHER 1/2 ZDI 8Z0079 "SUMMERS" DECAL 5X20" 8X0304 LOCKWASHER 5/8 ZDI 8Z0087 "WARNING"HITCH DECAL 5 X 12.5" 8X0306 LOCKWASHER 1/2 ZDI 8Z0092 "WARNING"HITCH DECAL 5 X 12.5" 8X0307 LOCKWASHER 1/4 ZDI 8Z0093 "WARNING"HITCH DECAL 5 X 30" 8X0312				
8X0286 NUT JAM 1.5"-6NC GR2 ZDI 8X0618 SET SCRW SQ HD 5/8-11 X 3" PLN 8X0288 NUT NY-LOCK 1.25"-7NC GR2 ZDI 8X0630 SET SCRW SCKT HD 3/8-24X 1"PLN 8X0290 NUT HEX SLOT 1.25"-7NC GR2 ZDI 8X0632 SET SCRW SCKT 7/16-14X 1.5"PLN 8X0292 NUT HVY HX SLOT 2"-4.5 GR2 PLN 8X0640 SET SCRW SQ HD 1/2-13X 1.5"PLN 8X0300 LOCKWASHER 5/16 ZDI 8X0721 ZERK 5/16-24 NF ZDI 8X0301 LOCKWASHER 3/8 ZDI 8Z0070 "SUMMERS" SECT DECAL 1.25 X 6" 8X0302 LOCKWASHER 7/16 ZDI 8Z0075 TRNSPRT LCK WARNING DCL TILLAGE 8X0303 LOCKWASHER 1/2 ZDI 8Z0079 "SUMMERS" DECAL 5X20" 8X0304 LOCKWASHER 5/8 ZDI 8Z0087 "WARNING"HITCH DECAL 5 X12.5" 8X0306 LOCKWASHER 7/8 ZDI 8Z0092 "WARNING"HITCH DECAL 5 X12.5" 8X0307 LOCKWASHER 1/4 ZDI 8Z0093 "WARNING"HITCH DECAL 5 X12.5" 8X0308 LOCKWASHER 1 ZDI 8Z014 M104 ID DECAL 5 X 30" 8X0311				
8X0288 NUT NY-LOCK 1.25"-7NC GR2 ZDI 8X0630 SET SCRW SCKT HD 3/8-24X 1"PLN 8X0290 NUT HEX SLOT 1.25"-7NC GR2 ZDI 8X0632 SET SCRW SCKT 7/16-14X 1.5"PLN 8X0292 NUT HVY HX SLOT 2"-4.5 GR2 PLN 8X0640 SET SCRW SCKT 7/16-14X 1.5"PLN 8X0300 LOCKWASHER 5/16 ZDI 8X0721 ZERK 5/16-24 NF ZDI 8X0301 LOCKWASHER 3/8 ZDI 8Z0070 "SUMMERS" SECT DECAL 1.25 X 6" 8X0302 LOCKWASHER 7/16 ZDI 8Z0075 TRNSPRT LCK WARNING DCL TILLAGE 8X0303 LOCKWASHER 1/2 ZDI 8Z0079 "SUMMERS" DECAL 5X20" 8X0304 LOCKWASHER 5/8 ZDI 8Z0087 "WARNING"PINCH POINT2.5X7-1/2" 8X0306 LOCKWASHER 3/4 ZDI 8Z0092 "WARNING"HITCH DECAL 5 X12.5" 8X0307 LOCKWASHER 1/8 ZDI 8Z0093 "WARNING"AUTOFLD DCL4.5X12.75" 8X0308 LOCKWASHER 1/4 ZDI 8Z0093 "WARNING"BUTCH DOL4.5X12.75" 8X0311 LOCKWASHER 1/4 ZDI 8Z014 M104 ID DECAL 5 X 30" 8X				
8X0290 NUT HEX SLOT 1.25"-7NC GR2 ZDI 8X0632 SET SCRW SCKT 7/16-14X 1.5"PLN 8X0292 NUT HVY HX SLOT 2"-4.5 GR2 PLN 8X0640 SET SCRW SQ HD 1/2-13X 1.5"PLN 8X0300 LOCKWASHER 5/16 ZDI 8X0721 ZERK 5/16-24 NF ZDI 8X0301 LOCKWASHER 3/8 ZDI 8Z0070 "SUMMERS" SECT DECAL 1.25 X 6" 8X0302 LOCKWASHER 7/16 ZDI 8Z0075 TRNSPRT LCK WARNING DCL TILLAGE 8X0303 LOCKWASHER 1/2 ZDI 8Z0079 "SUMMERS" DECAL 5X20" 8X0304 LOCKWASHER 5/8 ZDI 8Z0087 "WARNING"PINCH POINT2.5X7-1/2" 8X0306 LOCKWASHER 3/4 ZDI 8Z0092 "WARNING"AUTOFLD DCL4.5X12.5" 8X0307 LOCKWASHER 1/8 ZDI 8Z00993 "WARNING"AUTOFLD DCL4.5X12.5" 8X0308 LOCKWASHER 1/4 ZDI 8Z014 M104 ID DECAL 5X 20" 8X0311 LOCKWASHER 1-1/4 ZDI 8Z0202 "SUMMERS" DECAL 4X13.5" 8X0312 WASHER FENDER 1/4X1-1/4" SS 8Z0340 REPHASING CYLINDERS DECAL 8X0313				
8X0292 NUT HVY HX SLOT 2"-4.5 GR2 PLN 8X0640 SET SCRW SQ HD 1/2-13X 1.5"PLN 8X0300 LOCKWASHER 5/16 ZDI 8X0721 ZERK 5/16-24 NF ZDI 8X0301 LOCKWASHER 3/8 ZDI 8Z0070 "SUMMERS" SECT DECAL 1.25 X 6" 8X0302 LOCKWASHER 7/16 ZDI 8Z0075 TRNSPRT LCK WARNING DCL TILLAGE 8X0303 LOCKWASHER 1/2 ZDI 8Z0079 "SUMMERS" DECAL 5X20" 8X0304 LOCKWASHER 5/8 ZDI 8Z0087 "WARNING"PINCH POINT2.5X7-1/2" 8X0306 LOCKWASHER 3/4 ZDI 8Z0092 "WARNING"HITCH DECAL 5 X12.5" 8X0307 LOCKWASHER 1/4 ZDI 8Z0093 "WARNING"AUTOFLD DCL4.5X12.75" 8X0308 LOCKWASHER 1 /4 ZDI 8Z0094 DIAMOND DISK DECAL 5 X 30" 8X0311 LOCKWASHER 1 - ZDI 8Z0114 M104 ID DECAL 01- 8X0312 WASHER FENDER 1/4X1-1/4" SS 8Z0340 REPHASING CYLINDERS DECAL 8X0313 WASHER SPRING 2-1/20DX1-1/4"ID 8Z0342 INSTALL CYL LOCKS DECAL 8X0314 WASHER FLAT 3				
8X0300 LOCKWASHER 5/16 ZDI 8X0721 ZERK 5/16-24 NF ZDI 8X0301 LOCKWASHER 3/8 ZDI 8Z0070 "SUMMERS" SECT DECAL 1.25 X 6" 8X0302 LOCKWASHER 7/16 ZDI 8Z0075 TRNSPRT LCK WARNING DCL TILLAGE 8X0303 LOCKWASHER 1/2 ZDI 8Z0079 "SUMMERS" DECAL 5X20" 8X0304 LOCKWASHER 5/8 ZDI 8Z0097 "WARNING"PINCH POINT2.5X7-1/2" 8X0306 LOCKWASHER 3/4 ZDI 8Z0092 "WARNING"HITCH DECAL 5 X12.5" 8X0307 LOCKWASHER 1/8 ZDI 8Z0093 "WARNING"AUTOFLD DCL4.5X12.75" 8X0308 LOCKWASHER 1/4 ZDI 8Z0114 M104 ID DECAL 5 X 30" 8X0310 LOCKWASHER 1-1/4 ZDI 8Z0114 M104 ID DECAL 01- 8X0311 LOCKWASHER 1-1/4 ZDI 8Z0340 REPHASING CYLINDERS DECAL 8X0312 WASHER FENDER 1/4X1-1/4" SS 8Z0340 REPHASING CYLINDERS DECAL 8X0313 WASHER FLAT 3/4 (1/4"ID) 8Z0342 INSTALL CYL LOCKS DECAL 8X0314				
8X0301 LOCKWASHER 3/8 ZDI 8Z0070 "SUMMERS" SECT DECAL 1.25 X 6" 8X0302 LOCKWASHER 7/16 ZDI 8Z0075 TRNSPRT LCK WARNNG DCL TILLAGE 8X0303 LOCKWASHER 1/2 ZDI 8Z0079 "SUMMERS" DECAL 5X20" 8X0304 LOCKWASHER 5/8 ZDI 8Z0087 "WARNING"HITCH DECAL 5X12.5" 8X0306 LOCKWASHER 3/4 ZDI 8Z0092 "WARNING"HITCH DECAL 5 X12.5" 8X0307 LOCKWASHER 7/8 ZDI 8Z0093 "WARNING"AUTOFLD DCL4.5X12.5" 8X0308 LOCKWASHER 1/4 ZDI 8Z0094 DIAMOND DISK DECAL 5 X 30" 8X0309 LOCKWASHER 1 ZDI 8Z014 M104 ID DECAL 01- 8X0311 LOCKWASHER 1-1/4 ZDI 8Z0202 "SUMMERS" DECAL 4X13.5" 8X0312 WASHER FENDER 1/4X1-1/4" SS 8Z0340 REPHASING CYLINDERS DECAL 8X0313 WASHER FLT2"ODX49/64"ID-1/4"ID 8Z0342 INSTALL CYL LOCKS DECAL 8X0314 WASHER FLT2"ODX49/64"ID-1/4"BL 8Z0344 WING DANGER DECAL 8X0315				
8X0302 LOCKWASHER 7/16 ZDI 8Z0075 TRNSPRT LCK WARNNG DCL TILLAGE 8X0303 LOCKWASHER 1/2 ZDI 8Z0079 "SUMMERS" DECAL 5X20" 8X0304 LOCKWASHER 5/8 ZDI 8Z0087 "WARNING"PINCH POINT2.5X7-1/2" 8X0306 LOCKWASHER 3/4 ZDI 8Z0092 "WARNING"HITCH DECAL 5 X12.5" 8X0307 LOCKWASHER 7/8 ZDI 8Z0093 "WARNING"AUTOFLD DCL4.5X12.75" 8X0308 LOCKWASHER 1/4 ZDI 8Z0094 DIAMOND DISK DECAL 5 X 30" 8X0311 LOCKWASHER 1 - ZDI 8Z0114 M104 ID DECAL 01- 8X0311 LOCKWASHER 1-1/4 ZDI 8Z0202 "SUMMERS" DECAL 4X13.5" 8X0312 WASHER FENDER 1/4X1-1/4" SS 8Z0340 REPHASING CYLINDERS DECAL 8X0313 WASHER SPRING 2-1/20DX1-1/4"ID 8Z0342 INSTALL CYL LOCKS DECAL 8X0314 WASHER FLT2"ODX49/64"ID-1/4"BL 8Z0344 WING DANGER DECAL 8X0315 WASHER SAE FLAT 1" ZDI 8Z0346 ELECTROCUTION-TILL DECAL 8X0316 WASHER SAE FLAT 1" ZDI <td>8X0301</td> <td></td> <td></td> <td></td>	8X0301			
8X0303 LOCKWASHER 1/2 ZDI 8Z0079 "SUMMERS" DECAL 5X20" 8X0304 LOCKWASHER 5/8 ZDI 8Z0087 "WARNING"PINCH POINT2.5X7-1/2" 8X0306 LOCKWASHER 3/4 ZDI 8Z0092 "WARNING"HITCH DECAL 5 X12.5" 8X0307 LOCKWASHER 7/8 ZDI 8Z0093 "WARNING"AUTOFLD DCL4.5X12.75" 8X0308 LOCKWASHER 1/4 ZDI 8Z0094 DIAMOND DISK DECAL 5 X 30" 8X0310 LOCKWASHER 1 ZDI 8Z0114 M104 ID DECAL 01- 8X0311 LOCKWASHER 1-1/4 ZDI 8Z0202 "SUMMERS" DECAL 4X13.5" 8X0312 WASHER FENDER 1/4X1-1/4" SS 8Z0340 REPHASING CYLINDERS DECAL 8X0313 WASHER SPRING 2-1/20DX1-1/4" ID 8Z0342 INSTALL CYL LOCKS DECAL 8X0314 WASHER FLT2"ODX49/64" ID-1/4" BL 8Z0344 WING DANGER DECAL 8X0315 WASHER SPRING 2"OD X 1" ID BL 8Z0344 WING DANGER DECAL 8X0316 WASHER SAE FLAT 1" ZDI 8Z0348 GAUGE WHL DEPTH DECAL 8X0317 WASHER SAE FLAT 3/4" ZDI				
8X0304 LOCKWASHER 5/8 ZDI 8Z0087 "WARNING"PINCH POINT2.5X7-1/2" 8X0306 LOCKWASHER 3/4 ZDI 8Z0092 "WARNING"HITCH DECAL 5 X12.5" 8X0307 LOCKWASHER 7/8 ZDI 8Z0093 "WARNING"AUTOFLD DCL4.5X12.75" 8X0308 LOCKWASHER 1/4 ZDI 8Z0094 DIAMOND DISK DECAL 5 X 30" 8X0309 LOCKWASHER 1 ZDI 8Z0114 M104 ID DECAL 01- 8X0311 LOCKWASHER 1-1/4 ZDI 8Z0202 "SUMMERS" DECAL 4X13.5" 8X0312 WASHER FENDER 1/4X1-1/4" SS 8Z0340 REPHASING CYLINDERS DECAL 8X0313 WASHER SPRING 2-1/2ODX1-1/4"ID 8Z0342 INSTALL CYL LOCKS DECAL 8X0314 WASHER FLT2"ODX49/64"ID-1/4"BL 8Z0344 WING DANGER DECAL 8X0315 WASHER SPRING 2"OD X 1"ID BL 8Z0346 ELECTROCUTION-TILL DECAL 8X0316 WASHER SAE FLAT 1" ZDI 8Z0348 GAUGE WHL DEPTH DECAL 8X0317 WASHER SAE FLAT 3/4 (13/16"ID) ZDI 8Z0800 REFLECTOR AMBER ADHSV-BCK98- 8X0319 WASHER 7/80DX17/32IDX16GA ZDI 8Z0805 </td <td></td> <td></td> <td></td> <td></td>				
8X0306 LOCKWASHER 3/4 ZDI 8Z0092 "WARNING"HITCH DECAL 5 X12.5" 8X0307 LOCKWASHER 7/8 ZDI 8Z0093 "WARNING"AUTOFLD DCL4.5X12.75" 8X0308 LOCKWASHER 1/4 ZDI 8Z0094 DIAMOND DISK DECAL 5 X 30" 8X0309 LOCKWASHER 1 ZDI 8Z0114 M104 ID DECAL 01- 8X0311 LOCKWASHER 1-1/4 ZDI 8Z0202 "SUMMERS" DECAL 4X13.5" 8X0312 WASHER FENDER 1/4X1-1/4" SS 8Z0340 REPHASING CYLINDERS DECAL 8X0313 WASHER SPRING 2-1/2ODX1-1/4"ID 8Z0342 INSTALL CYL LOCKS DECAL 8X0314 WASHER FLT2"ODX49/64"ID-1/4"BL 8Z0344 WING DANGER DECAL 8X0315 WASHER SPRING 2"OD X 1"ID BL 8Z0346 ELECTROCUTION-TILL DECAL 8X0316 WASHER SAE FLAT 1" ZDI 8Z0348 GAUGE WHL DEPTH DECAL 8X0317 WASHER SAE FLAT 3/4" ZDI 8Z0350 GREASE GANG BEARING DECAL04- 8X0318 WASHER FLAT 3/4 (13/16"ID) ZDI 8Z0800 REFLECTOR AMBER ADHSV-BCK98- 8X0320 WASHER FLAT 3/8 (7/16" ID) ZDI 8Z0810<	8X0304			
8X0307 LOCKWASHER 7/8 ZDI 8Z0093 "WARNING"AUTOFLD DCL4.5X12.75" 8X0308 LOCKWASHER 1/4 ZDI 8Z0094 DIAMOND DISK DECAL 5 X 30" 8X0309 LOCKWASHER 1 ZDI 8Z0114 M104 ID DECAL 01- 8X0311 LOCKWASHER 1-1/4 ZDI 8Z0202 "SUMMERS" DECAL 4X13.5" 8X0312 WASHER FENDER 1/4X1-1/4" SS 8Z0340 REPHASING CYLINDERS DECAL 8X0313 WASHER SPRING 2-1/2ODX1-1/4"ID 8Z0342 INSTALL CYL LOCKS DECAL 8X0314 WASHER FLT2"ODX49/64"ID-1/4"BL 8Z0344 WING DANGER DECAL 8X0315 WASHER SPRING 2"OD X 1"ID BL 8Z0346 ELECTROCUTION-TILL DECAL 8X0316 WASHER SAE FLAT 1" ZDI 8Z0348 GAUGE WHL DEPTH DECAL 8X0317 WASHER SAE FLAT 3/4" ZDI 8Z0350 GREASE GANG BEARING DECAL04- 8X0318 WASHER FLAT 3/4 (13/16"ID) ZDI 8Z0800 REFLECTOR AMBER ADHSV-BCK98- 8X0320 WASHER FLAT 3/8 (7/16" ID) ZDI 8Z0810 REFLECTOR RED ADHSV-BCK98- 8X0322 WASHER FLAT 1/2 (9/16" ID) ZDI 8Z1090				
8X0308 LOCKWASHER 1/4 ZDI 8Z0094 DIAMOND DISK DECAL 5 X 30" 8X0309 LOCKWASHER 1 ZDI 8Z0114 M104 ID DECAL 01- 8X0311 LOCKWASHER 1-1/4 ZDI 8Z0202 "SUMMERS" DECAL 4X13.5" 8X0312 WASHER FENDER 1/4X1-1/4" SS 8Z0340 REPHASING CYLINDERS DECAL 8X0313 WASHER SPRING 2-1/2ODX1-1/4"ID 8Z0342 INSTALL CYL LOCKS DECAL 8X0314 WASHER FLT2"ODX49/64"ID-1/4"BL 8Z0344 WING DANGER DECAL 8X0315 WASHER SPRING 2"OD X 1"ID BL 8Z0346 ELECTROCUTION-TILL DECAL 8X0316 WASHER SAE FLAT 1" ZDI 8Z0348 GAUGE WHL DEPTH DECAL 8X0317 WASHER SAE FLAT 3/4" ZDI 8Z0350 GREASE GANG BEARING DECAL04- 8X0318 WASHER FLAT 3/4 (13/16"ID) ZDI 8Z0800 REFLECTOR AMBER ADHSV-BCK98- 8X0320 WASHER FLAT 3/8 (7/16" ID) ZDI 8Z0810 REFLECTOR RED ADHSV-BCK98- 8X0322 WASHER FLAT 1/2 (9/16" ID) ZDI 8Z1090 OPER MAN DISK SERIES 10 00-				"WARNING" AUTOFLD DCL4.5X12.75"
8X0309 LOCKWASHER 1 ZDI 8Z0114 M104 ID DECAL 01- 8X0311 LOCKWASHER 1-1/4 ZDI 8Z0202 "SUMMERS" DECAL 4X13.5" 8X0312 WASHER FENDER 1/4X1-1/4" SS 8Z0340 REPHASING CYLINDERS DECAL 8X0313 WASHER SPRING 2-1/2ODX1-1/4" ID 8Z0342 INSTALL CYL LOCKS DECAL 8X0314 WASHER FLT2" ODX49/64" ID-1/4" BL 8Z0344 WING DANGER DECAL 8X0315 WASHER SPRING 2" OD X 1" ID BL 8Z0346 ELECTROCUTION-TILL DECAL 8X0316 WASHER SAE FLAT 1" ZDI 8Z0348 GAUGE WHL DEPTH DECAL 8X0317 WASHER SAE FLAT 3/4" ZDI 8Z0350 GREASE GANG BEARING DECAL04- 8X0318 WASHER FLAT 3/4 (13/16" ID) ZDI 8Z0800 REFLECTOR AMBER ADHSV-BCK98- 8X0319 WASHER 7/80DX17/32IDX16GA ZDI 8Z0805 REFLECTOR RED ADHSV-BCK98- 8X0320 WASHER FLAT 3/8 (7/16" ID) ZDI 8Z0810 REFLECTOR RED ADHSV-BCK98- 8X0322 WASHER FLAT 1/2 (9/16" ID) ZDI 8Z1090 OPER MAN DISK SERIES 10 00-				
8X0311 LOCKWASHER 1-1/4 ZDI 8Z0202 "SUMMERS" DECAL 4X13.5" 8X0312 WASHER FENDER 1/4X1-1/4" SS 8Z0340 REPHASING CYLINDERS DECAL 8X0313 WASHER SPRING 2-1/2ODX1-1/4" ID 8Z0342 INSTALL CYL LOCKS DECAL 8X0314 WASHER FLT2" ODX49/64" ID-1/4" BL 8Z0344 WING DANGER DECAL 8X0315 WASHER SPRING 2" OD X 1" ID BL 8Z0346 ELECTROCUTION-TILL DECAL 8X0316 WASHER SAE FLAT 1" ZDI 8Z0348 GAUGE WHL DEPTH DECAL 8X0317 WASHER SAE FLAT 3/4" ZDI 8Z0350 GREASE GANG BEARING DECAL04- 8X0318 WASHER FLAT 3/4 (13/16" ID) ZDI 8Z0800 REFLECTOR AMBER ADHSV-BCK98- 8X0319 WASHER 7/80DX17/32IDX16GA ZDI 8Z0805 REFLECTOR RED ADHSV-BCK98- 8X0320 WASHER FLAT 3/8 (7/16" ID) ZDI 8Z0810 REFLECTOR RED ADHSV-BCK98- 8X0322 WASHER FLAT 1/2 (9/16" ID) ZDI 8Z1090 OPER MAN DISK SERIES 10 00-				M104 ID DECAL 01-
8X0312 WASHER FENDER 1/4X1-1/4" SS 8Z0340 REPHASING CYLINDERS DECAL 8X0313 WASHER SPRING 2-1/20DX1-1/4"ID 8Z0342 INSTALL CYL LOCKS DECAL 8X0314 WASHER FLT2"ODX49/64"ID-1/4"BL 8Z0344 WING DANGER DECAL 8X0315 WASHER SPRING 2"OD X 1"ID BL 8Z0346 ELECTROCUTION-TILL DECAL 8X0316 WASHER SAE FLAT 1" ZDI 8Z0348 GAUGE WHL DEPTH DECAL 8X0317 WASHER SAE FLAT 3/4" ZDI 8Z0350 GREASE GANG BEARING DECAL04- 8X0318 WASHER FLAT 3/4 (13/16"ID) ZDI 8Z0800 REFLECTOR AMBER ADHSV-BCK98- 8X0319 WASHER 7/80DX17/32IDX16GA ZDI 8Z0805 REFLCTR REDORANGE ADHSVBK99- 8X0320 WASHER FLAT 3/8 (7/16" ID) ZDI 8Z0810 REFLECTOR RED ADHSV-BCK98- 8X0322 WASHER FLAT 1/2 (9/16" ID) ZDI 8Z1090 OPER MAN DISK SERIES 10 00-				"SUMMERS" DECAL 4X13.5"
8X0313 WASHER SPRING 2-1/20DX1-1/4"ID 8Z0342 INSTALL CYL LOCKS DECAL 8X0314 WASHER FLT2"ODX49/64"ID-1/4"BL 8Z0344 WING DANGER DECAL 8X0315 WASHER SPRING 2"OD X 1"ID BL 8Z0346 ELECTROCUTION-TILL DECAL 8X0316 WASHER SAE FLAT 1" ZDI 8Z0348 GAUGE WHL DEPTH DECAL 8X0317 WASHER SAE FLAT 3/4" ZDI 8Z0350 GREASE GANG BEARING DECAL04- 8X0318 WASHER FLAT 3/4 (13/16"ID) ZDI 8Z0800 REFLECTOR AMBER ADHSV-BCK98- 8X0319 WASHER 7/80DX17/32IDX16GA ZDI 8Z0805 REFLECTOR REDORANGE ADHSVBK99- 8X0320 WASHER FLAT 3/8 (7/16" ID) ZDI 8Z0810 REFLECTOR RED ADHSV-BCK98- 8X0322 WASHER FLAT 1/2 (9/16" ID) ZDI 8Z1090 OPER MAN DISK SERIES 10 00-				
8X0314 WASHER FLT2"ODX49/64"ID-1/4"BL 8Z0344 WING DANGER DECAL 8X0315 WASHER SPRING 2"OD X 1"ID BL 8Z0346 ELECTROCUTION-TILL DECAL 8X0316 WASHER SAE FLAT 1" ZDI 8Z0348 GAUGE WHL DEPTH DECAL 8X0317 WASHER SAE FLAT 3/4" ZDI 8Z0350 GREASE GANG BEARING DECAL04- 8X0318 WASHER FLAT 3/4 (13/16"ID) ZDI 8Z0800 REFLECTOR AMBER ADHSV-BCK98- 8X0319 WASHER 7/80DX17/32IDX16GA ZDI 8Z0805 REFLCTR REDORANGE ADHSVBK99- 8X0320 WASHER FLAT 3/8 (7/16" ID) ZDI 8Z0810 REFLECTOR RED ADHSV-BCK98- 8X0322 WASHER FLAT 1/2 (9/16" ID) ZDI 8Z1090 OPER MAN DISK SERIES 10 00-				
8X0315 WASHER SPRING 2"OD X 1"ID BL 8Z0346 ELECTROCUTION-TILL DECAL 8X0316 WASHER SAE FLAT 1" ZDI 8Z0348 GAUGE WHL DEPTH DECAL 8X0317 WASHER SAE FLAT 3/4" ZDI 8Z0350 GREASE GANG BEARING DECAL04- 8X0318 WASHER FLAT 3/4 (13/16"ID) ZDI 8Z0800 REFLECTOR AMBER ADHSV-BCK98- 8X0319 WASHER 7/80DX17/32IDX16GA ZDI 8Z0805 REFLCTR REDORANGE ADHSVBK99- 8X0320 WASHER FLAT 3/8 (7/16" ID) ZDI 8Z0810 REFLECTOR RED ADHSV-BCK98- 8X0322 WASHER FLAT 1/2 (9/16" ID) ZDI 8Z1090 OPER MAN DISK SERIES 10 00-		WASHER FLT2"ODX49/64"ID-1/4"BL		WING DANGER DECAL
8X0316 WASHER SAE FLAT 1" ZDI 8Z0348 GAUGE WHL DEPTH DECAL 8X0317 WASHER SAE FLAT 3/4" ZDI 8Z0350 GREASE GANG BEARING DECAL04- 8X0318 WASHER FLAT 3/4 (13/16"ID) ZDI 8Z0800 REFLECTOR AMBER ADHSV-BCK98- 8X0319 WASHER 7/80DX17/32IDX16GA ZDI 8Z0805 REFLCTR REDORANGE ADHSVBK99- 8X0320 WASHER FLAT 3/8 (7/16" ID) ZDI 8Z0810 REFLECTOR RED ADHSV-BCK98- 8X0322 WASHER FLAT 1/2 (9/16" ID) ZDI 8Z1090 OPER MAN DISK SERIES 10 00-				
8X0317 WASHER SAE FLAT 3/4" ZDI 8Z0350 GREASE GANG BEARING DECAL04- 8X0318 WASHER FLAT 3/4 (13/16"ID) ZDI 8Z0800 REFLECTOR AMBER ADHSV-BCK98- 8X0319 WASHER 7/80DX17/32IDX16GA ZDI 8Z0805 REFLCTR REDORANGE ADHSVBK99- 8X0320 WASHER FLAT 3/8 (7/16" ID) ZDI 8Z0810 REFLECTOR RED ADHSV-BCK98- 8X0322 WASHER FLAT 1/2 (9/16" ID) ZDI 8Z1090 OPER MAN DISK SERIES 10 00-		WASHER SAE FLAT 1" ZDI		
8X0318 WASHER FLAT 3/4 (13/16"ID) ZDI 8Z0800 REFLECTOR AMBER ADHSV-BCK98- 8X0319 WASHER 7/80DX17/32IDX16GA ZDI 8Z0805 REFLCTR REDORANGE ADHSVBK99- 8X0320 WASHER FLAT 3/8 (7/16" ID) ZDI 8Z0810 REFLECTOR RED ADHSV-BCK98- 8X0322 WASHER FLAT 1/2 (9/16" ID) ZDI 8Z1090 OPER MAN DISK SERIES 10 00-				
8X0319 WASHER 7/80DX17/32IDX16GA ZDI 8Z0805 REFLCTR REDORANGE ADHSVBK99- 8X0320 WASHER FLAT 3/8 (7/16" ID) ZDI 8Z0810 REFLECTOR RED ADHSV-BCK98- 8X0322 WASHER FLAT 1/2 (9/16" ID) ZDI 8Z1090 OPER MAN DISK SERIES 10 00-				
8X0320 WASHER FLAT 3/8 (7/16" ID) ZDI 8Z0810 REFLECTOR RED ADHSV-BCK98- 8X0322 WASHER FLAT 1/2 (9/16" ID) ZDI 8Z1090 OPER MAN DISK SERIES 10 00-		· · · · · · · · · · · · · · · · · · ·		
8X0322 WASHER FLAT 1/2 (9/16" ID) ZDI 8Z1090 OPER MAN DISK SERIES 10 00-				
		· /		

History of Summers Manufacturing Co., Inc.

- 1965 Summers Manufacturing is founded by Harley Summers, who purchases patent rights for Goebel truck and pickup hoists from the Goebel Brothers of Lehr, ND. These hoists, produced in Harley Summers' blacksmith shop the first year, were distributed nationwide by a Cincinnati, Ohio, dealer. With increasing sales, the company soon outgrows the small shop. Summers wins the Herman harrow contract, beginning the company's Herman culti-harrow line. Summers builds a 7,200 square-foot factory in Maddock to meet the demand for truck and pickup hoists, as well as Herman harrows.
- 1969 Firm incorporates and becomes officially known as Summers Manufacturing Company, Inc.
- 1970 Summers purchases rights to manufacture/market the Herman Harrow.
- 1973 Company builds new 20,000 square-foot plant and offices in Maddock, adding a 20,000 square-foot assembly plant in the fall of 1975 (completed in January 1976), bringing total square footage of Maddock factories to 47,000.
- 1977 Summers introduces the Agri-sprayer, used in conjunction with the Herman culti-harrow to incorporate herbicides and liquid fertilizer.
- 1980 Company purchases manufacturing and distributing rights to Crown rockpickers from Crown Manufacturers of Regina, Saskatchewan. This forces another expansion project a 26,000 square foot factory on a 24 acre site in Devils Lake, ND Industrial Park.
- 1981 Company establishes a branch facility in Regina, Saskatchewan.
- 1982 Devils Lake plant begins operations in January, manufacturing supersprayers and rockpickers. The Maddock factory begins producing the Superweeder, a combination cultivator and harrow.
- 1983 Summers buys manufacturing and distributing rights to the Fargo Field Sprayer line from Mid America Steel (formerly Fargo Foundry), Fargo. This field sprayer line is manufactured at the Devils Lake plant. Harley Summers is selected North Dakota's small-businessman of the year by the Small Business Administration.
- 1984 Herman Diamond Disk, a disk harrow made in a diamond shape to reduce blade breakage from rocks, comes off the assembly line.
- 1985 Summers signs a contract with Melroe Company of Bismarck to obtain exclusive manufacturing rights to the Melroe harrow line.
- 1989 Summers purchases TorMaster Company of Hordean, Manitoba, giving the company a line of rolling packer equipment, comprised of harrow packers and hydraulic folding packer drawbars.
- 1992 A new engineering office/parts department is added to the Devils Lake factory.
- 1993 Company adds two new products: a pickup-mounted sprayer with booms of 80 and 90 feet, and the Summers Superharrow, an extra-heavy-duty residue-management tool designed for the minimum and no-till farmer.
- 1994 a 50 by 125 foot addition to the Maddock factory is completed. Construction begins on a 24,576 square-foot addition to the Devils Lake factory, which will enable the company to increase production of truck-mounted and pull-type supersprayers and rockpickers.
- 1996 1500 square foot office area added to the Maddock plant. Company introduces Chisel Plow with floating hitch and 700# trip assembly.
- 1997 16,800 square foot warehouse in Maddock purchased from local business.
- 1999 Company introduces the Ultimate suspended boom trailer sprayer with hydraulic folding booms. Additional sizes were added to the Chisel Plow line, now ranging from 28' to 54'.
- 2000 Company introduces the Supercoulter, the innovative solution for excessive field residue management on no-till, minimum-till, and conventional-till farming operations.
- 2001 Cold storage building completed at Devils Lake. Company extends boom lengths up to 110 feet on the Ultimate Supersprayer.
- 2002 Company adds a warehouse and service man in Aberdeen, SD.
- 2003 Company introduces the Ultimate NT Supersprayer featuring a bolt on axle for easier adjustment, and a new family of tanks that feature a drainable sump and a common width dimension.
- 2004 A 124 ft. x 310 ft. addition is added onto the current Devils Lake plant.
- 2005 The Summers Superroller is added to the "Field Tested Tough" product line. Additional sizes of 56', 58' and 60' are added to the Superchisel line. Ultimate-Ultra NT Supersprayer introduced featuring 120' & 133' booms.
- 2006 The Summers Coulter-Chisel, Rolling Choppers and 30' Superroller were included in product line.
- 2007 62' & 84' 5 Section Landrollers and a 20' Coulter-Chisel were introduced.
- 2008 Disk-Chisels, ranging from 16' to 40' widths, are added to product line.

Summers distributes on a wholesale level to dealers and distributors throughout markets in North Dakota, South Dakota, Minnesota, Montana, Iowa, Washington, Idaho, Oregon, Utah, Colorado, Kansas, Nebraska, Oklahoma, Texas, Manitoba, Saskatchewan, Alberta, British Columbia, Kazakhstan, Russia and Australia, making it an international company.

